

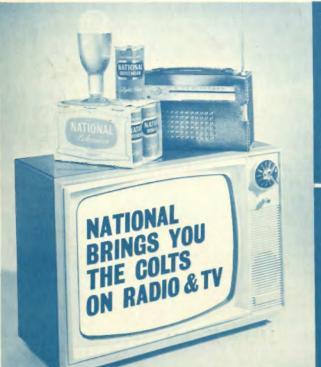


1964 Press Radio-TV

Harry Hulmes

# **BALTIMORE COLTS 1964 SCHEDULE**

	Pre-Season		
Date	Opponent	Site	Air Time
Aug. 3 (n)	Calts Intra-Squad Game	BALTIMORE	8:30 p.m.
Aug. 8 (n)	Philadelphia Eagles	Hershey, Pa.	8:00 p.m.
TV Aug. 14 (n)	-Detroit Lions	Detroit	9:00 p.m.
TV Aug. 21 (n)	9 St. Louis Cardinals	St. Louis	9:30 p.m.
Aug. 27 (n)	Washington Redskins	Washington	8:00 p.m.
TV Sept. 6	Pittsburgh Steelers	Canton, Ohio	2:00 p.m.
	League Season		
TV Sept. 13	Minnesota Vikings	Minnesola	3:30 p.m.
TV Sept. 20	Green Bay Packers	Green Bay	2:00 p.m.
Sept. 27	Chicago Bears	BALTIMORE	2:00 p.m.
Oct. 4	Los Angeles Roms	BALTIMORE	2:00 p.m.
TV Oct. 12 (n)	St. Louis Cordinols	St. Louis	9:00 p.m.
Oct. 18	Green Bay Packers	BALTIMORE	2:00 p.m.
TV Oct. 25	Detroit Lions	Detroit	1:30 p.m.
Nov. 1	San Francisco 49ers	BALTIMORE	2:00 p.m.
TV Nov. 8	Chicago Bears	Chicogo	2:00 p.m.
Nov. 15	Minnesota Vikings	BALTIMORE	2:00 p.m.
TV Nov. 22	Los Angeles Rams	Los Angeles	4:00 p.m.
TV Nov. 29	San Francisco 49ers	San Francisco	4:00 p.m.
Dec. 6	Detroit Lions	BALTIMORE	2:00 p.m.
Dec. 13	Washington Redskins	BALTIMORE	2:00 p.m.
(n)—night	game—all other games to be played Sunday	afternoon.	



# CHUCK THOMPSON FRANK MESSER



# The Baltimore Colts

# Representing Baltimore City and the State of Maryland in the National Football League

#### INDEX

	2
	3
Carroll Rosenbloom	4
Don Kellett	5
The Coaching Staff	9
On Emergency Call	1
Twelfth Year at Western Maryland	1
Keeping Step With The Colts Band	ì
The Colts Associates	2
And The Colts Corrals 13	3
Pro Bowl Game Results	3
Colts' Season Ticket Sales	3
How to Pronounce 'Em	
New Breed Fires Fast '63 Finish	7
Historical Highlights	3
Colts Must Score More To Step Up	,
The 1964 Colts	3
Colts' 1964 Pre-Camp Roster	5
N.F.L. Directory	
1963 Colts' Statistics	ı
Colts' Individual Records	5
Colts' Team Records	
Top Individual Performances vs. Colts	
N.F.L. Playoff Records Held by Colts	1
How The Colts and Foes Fared Statistically in 1963	1
Championship Playoffs	
Colts' N.F.L. Attendance	3
Colts' All-Time N.F.L. Results	7
All-Star Game Results 67	7
Colts vs. N.F.L. Foes	,
The Colts' All-Time Roster	
Colts' N.F.L. Pre-Season Record	ı
Colts' N.F.L. Pre-Season Record	1
Colts' Draft Data	1
Colts' Draft Data	1 5 5
Colts' Draft Data	1 5 5
Colts' Draft Data 74 1963 All-League Team and All-League Colts 75-76 Colts in The Pro Bowl Game 76 N.F.L. Standings (since 1950) 76-76 Colts' All-America Conference Results 80-81	1 5 5
Colts' Draft Data 1963 All-League Team and All-League Colts 75-76 Colts in The Pro Bowl Game 76 N.F.L. Standings (since 1950) 76-79 Colts' All-America Conference Results 80-81 Baltimore Press, Radio, TV 81	1 1 5 5 7 1 1
Colts' Draft Data 1963 All-League Team and All-League Colts 75-76 Colts in The Pro Bowl Game 76 N.F.L. Standings (since 1950) 76-75 Colts' All-America Conference Results 80-81 Baltimore Press, Radio, TV 81 A Line On The Colts' 64 Opposition 82-84	1 1 5 5 7 1 1
Colts' Draft Data 1963 All-League Team and All-League Colts 75-76 Colts in The Pro Bowl Game 76 N.F.L. Standings (since 1950) 76-79 Colts' All-America Conference Results 80-81 Baltimore Press, Radio, TV 81 A Line On The Colts' 64 Opposition 82-84 N.F.L. Leaders (since 1960) and All-Time Champs 85	1 1 5 5 6 1 1 1
Colts' Draft Data 1963 All-League Team and All-League Colts 75-76 Colts in The Pro Bowl Game 76 N.F.L. Standings (since 1950) 76-79 Colts' All-America Conference Results 80-81 Baltimore Press, Radio, TV 81 A Line On The Colts' 64 Opposition 82-84 N.F.L. Leaders (since 1960) and All-Time Champs 1963 N.F.L. Summary 85	1 1 5 5 5 1 1 1 5
Colts' Draft Data       74         1963 All-League Team and All-League Colts       75-76         Colts in The Pro Bowl Game       76         N.F.L. Standings (since 1950)       76-75         Colts' All-America Conference Results       80-81         Baltimore Press, Radio, TV       81         A Line On The Colts' '64 Opposition       82-84         N.F.L. Leaders (since 1960) and All-Time Champs       85	1 1 5 5 5 5 5 5 5 5 5 5 5 5 5 5 5 5 5 5

# **Organizational Roster**

CARROLL D. ROSENBLOOM, President

DONALD S. KELLETT, Executive Vice-President

WILLIAM D. MACMILLAN, Vice-President & general Counsel

J. DuVAL FARRAR, Secretary-Treasurer

#### BOARD OF DIRECTORS

J. DUYAL FARRAR WILLIAM D. MACMILLAN DONALD S. KELLETT

CARROLL D. ROSENBLOOM

#### FRONT OFFICE

CARROLL D. ROSENBLOOM	President
DONALD S. KELLETT	
J. DUVAL FARRAR	
KEITH F. MOLESWORTH	
UPTON BELL	Assistant Director of Personnel
B. J. SMALL	Ticket Manager
FRANK L. BARTOS	
BERT BELL, JR.	
DANIEL S. ROSENBLOOM	Assistant Business Manager
HARRY HULMES	Publicity Director
HARRY R. SEGUIN	Program Advertising Manager

#### COACHING STAFF

	Head Coach
CHARLES WINNER	Defensive Coach
DON McCAFFERTY	Offensive Backfield Coach
JOHN SANDUSKY	Offensive Line Coach
BILL ARNSPARGER	Defensive Line Coach
DICK BIELSKI	Offensive End Coach
EDWARD BLOCK	Trainer
DICK SPASSOFF	Assistant Trainer
FRED SCHUBACH	Equipment Manager

#### MEDICAL STAFF

DR. ERWIN E. MAYER	Team Physician
DR. E. J. McDONNELL	Team Physician
DR. LOUIS E. KAYNE	Team Dentist



#### PRESS INFORMATION

All publicity requests should be directed to:

HARRY HULMES
Publicity Director
The Baltimore Colts
2023 North Charles Street
Baltimore 18, Maryland
Phone: HOpkins 7-8080
Home: VAlley 5-0464

#### 1964 SCHEDULE AND TRAVEL PLANS (all times local)

Monday, August 3—8:30 p.m. Intra-Squad Game at Baltimore.
Saturday, August 8—8:05 p.m. vs. Philadelphia Eagles at Hershey, Pa.

Lv. Westminster, August 8, 4:30 p.m. Ar. Hershey. 6:30 p.m.

Lv. Hershey, August 8, 11:30 p.m. Ar. Westminster, 1:30 a.m.

Friday, August 14—8:05 p.m. vs. Detroit Lions at Detroit, Mich.

Stay at the Sheraton-Cadillac Hotel.

Lv. Baltimore, August 13, 6:00 p.m. Ar. Detroit, 6:30 p.m.

Lv. Detroit, August 15, 12:45 a.m. Ar. Baltimore, 3:15 a.m.

Friday, August 21—8:35 p.m. vs. St. Louis Cardinals at St. Louis, Mo. Stay at the Bel Air Motel, West.

Lv. Baltimore, August 20, 6:00 p.m. Ar. St. Louis, 8:20 p.m.

Lv. St. Louis, August 22, 12:55 a.m. Ar. Baltimore, 4:35 a.m.

Thursday, August 27-8:05 p.m. vs. Washington Redskins at Wash., D.C.

Lv. Westminster, August 27, 4:30 p.m. Ar. Washington, 6:30 p.m. Lv. Washington, August 27, 11:30 p.m. Ar. Westminster, 1:30 p.m.

Sunday, September 6—2:05 p.m. vs. Pittsburgh Steelers at Canton, Ohio Stay at the Holiday Inn.

Lv. Baltimore, September 4, 12 noon Ar. Canton, 1:20 p.m.

Lv. Canton, September 6, 6:00 p.m. Ar, Baltimore, 7:15 p.m.

Sunday, September 13—1:35 p.m. vs. Minnesota Vikings at Mpls.-St. Paul Stay at the Radisson Hotel.

Lv. Baltimore, September 12, 10:00 a.m. Ar. Mpls.-St. Paul, 12:05 p.m. Lv. Mpls.-St. Paul, September 13, 5:30 p.m. Ar. Baltimore, 11:20 p.m.

Sunday, September 20—1:05 p.m. vs. Green Bay Packers at Green Bay Stay at the Northland Hotel.

Lv. Baltimore, September 19, 10:00 a.m. Ar. Green Bay, 12:10 p.m.

Lv. Green Bay, September 20, 6:30 p.m. Ar. Baltimore, 9:15 p.m.

Sunday, September 27—2:05 p.m. vs. Chicago Bears at Baltimore Sunday, October 4—2:05 p.m. vs. Los Angeles Rams at Baltimore Monday, October 12—8:05 p.m. vs. St. Louis Cardinals at St. Louis, Mo.

Stay at the Bel Air Motel, West.

Lv. Baltimore, October 11, 6:00 p.m. Ar. St. Louis, 8:20 p.m.

Lv. St. Louis, October 13, 12:30 a.m. Ar. Baltimore, 4:15 a.m.

Sunday, October 18—2:05 p.m. vs. Green Boy Packers at Baltimore Sunday, October 25—1:35 p.m. vs. Detroit Lions at Detroit, Mich.

Stay at the Sheraton-Cadillac Hotel.

Lv. Baltimore, October 24, 12 noon Ar. Detroit, 1:30 p.m.

Lv. Detroit, October 25, 6:15 p.m. Ar. Baltimore, 7:45 p.m.

Sunday, November 1—2:05 p.m. vs. San Francisco 49ers at Baltimore Sunday, November 8—1:05 p.m. vs. Chicago Bears at Chicago, III. Stay at the Edgewater Beach Hotel.

Lv. Baltimore, November 7, 12 noon Ar. Chicago, 1:30 p.m.

Lv. Chicago, November 8, 6:00 p.m. Ar. Baltimore, 9:20 p.m.

Sunday, November 15—2:05 p.m. vs. Minnesota Vikings at Baltimore Sunday, November 22—1:05 p.m. vs. Los Angeles Rams at Los Angeles Stay at the Hollywood Roosevelt Hotel.

Lv. Baltimore, November 19 (time to be determined)

Sunday, November 29— 1:05 p.m. vs. San Francisco 49ers at San Francisco Stay at the Jack Tar Hotel.

Lv. Los Angeles, November 23, 12 noon Ar. San Francisco, 1:10 p.m.

Lv. San Francisco, November 29, 9:15 p.m. Ar. Baltimore, 6:20 a.m. Sunday, December 6—2:05 p.m. vs. Detroit Lions at Baltimore

Sunday, December 13-2:05 p.m. vs. Washington Redskins at Baltimore



#### Carroll Rosenbloom

President

There had to have been times last autumn when Carroll Rosenbloom despaired of his beloved Colts ever winning another championship. the 1963 campaign with his hopes high as usual, he was shocked by his team's 37-28 loss at home to New York after holding an early 21-3 lead over the Giants. Actually, his troops, headed by combative new coach Don Shula and liberally sprinkled with newcomers at key positions, were still in the formative stage. They also dropped two of their next three tussles and before the unit finally ielled the Colts were out of Western Conference contention.

A man of many and varied successful business interests it's difficult for Rosenbloom to believe that his football product is not always superior to his competitor's. If his club is not licking all opposition then he's certainly going to find out why and take corrective measures. As a matter of fact, he's been more active in the Colts' operation than ever since the last title was captured in 1959. Accepting Shula's opinion that the team would straighten out as the season progressed, the Colts' president gloried in his team's 5-1 finish.

"I would have to think that we definitely have a good chance to be in the title fight all the way in 1964," prophesied Rosenbloom after the strong 8-6 wind-up. The perennial optimist, he has reiterated his expectations several times since, although now realistic enough to realize that the Bears and Packers loom ominous as always and that Detroit, Los Angeles and Minnesota were vastly improved at the season's close and that the 49ers would not always be as crippled as they were last fall.

Nevertheless, come the opening kickoff of 1964 and it's a cinch that the dynamic owner, who last winter bought the outstanding stock in the club to acquire the full 100%, will be envisioning a 14-0 slate for his favorite footballers and suffering untold agonies as a spectator when things don't turn out right on the field. To this native Baltimorean, the city's wonderful fans deserve nothing less than a World's Championship each year. He did deliver The Prize to them in 1958 and 1959 after assuming a hand-me-down franchise in 1953.

The one-time University of Pennsylvania halfback still runs his other enterprises out of New York City, consequently must spend considerable time there. Married to the former Velma Anderson, he has three children—Danny, who now works in the Colts' organization; Steve, a pre-law student at Georgetown; and Suzanne, a Baltimore high school student.



#### **Don Kellett**

**Executive Vice President** 

One of football's top executives, Don Kellett was handed the momentous job of getting Baltimore's pro team off the ground in 1953. Utilizing a rich gridiron background as player and coach, the energetic redhead began to collect personnel—the type that he hoped would eventually bring fans into Memorial Stadium and a World Championship to Baltimore.

In the process of constructing a squad that would not disgrace itself Kellett also won thousands of spectators for the Colts with his effective public relations touches. He had, and still has, the knack for winning fans for the club though the team may not be faring too well. The former University of Pennsylvania football, basketball and baseball hero has been active in every phase of the Colts' operation.

His past endeavors as a coach, sportscaster and television executive have proven invaluable aids to him in his capacity with the Colts. The Brooklyn, N.Y. product, who includes several years as a pro second baseman among his past accomplishments, resides in Towson, Md. His wife is the former Dorothea L. Tevis, and daughters Dona and Dee are both married.

The Colts' very active and capable legal counsel is noted Baltimore attorney William D. Macmillan. Of great aid to the Colts in matters of law, he also helped to successfully defend the N.F.L. against antitrust charges in 1961.

The latest addition to the Colts' Board of Directors is J. DuVal Farrar, who is now serving his third year with the club as secretary-treasurer. He has been with Carroll Rosenbloom's enterprises since 1951.



#### The Sideline View . . .

#### Don Shula, Head Coach

Once he'd assembled his entire attacking force, Don demonstrated that he could direct a winner in his head coaching debut in 1963. After an encouraging 4-1 pre-season mark Shula's Colts suffered something of a physical collapse. With several first stringers missing through injuries and three newcomers

(two of them rookies) being broken in on the starting offensive array, the Colts encountered more than their share of troubles during the first half of last season.

And although he's quick-on-the-emotional trigger at times, skipper Shula retained his poise and confidence, finally was rewarded as his offense jelled and breezed to a 5-1 finish that had Baltimore fans talking more optimistically than they had since the windup tumble from the top in 1960.

A very active coach, Shula is "in" the game at all times along the sidelines and makes his feelings known on the practice field—not hesitating to commend a player for doing well on an assignment. Although chiefly a defensive instructor in his previous coaching jobs, Don has some fresh thoughts about offensive play and if time and effort expended mean anything his status as a pro field boss should be soaring before too long.

The one-time all-around backfield standout at John Carroll University made his N.F.L. playing debut with Cleveland in 1951. As a defensive back he did a commendable job for the newly-franchised Colts from 1953 through 1956 and completed his playing career the following year with Washington. He initiated his coaching duties as an assistant at Virginia in 1958, then served the next fall in the same capacity at Kentucky. In 1960 he assumed command of the Detroit Lions' defense under head coach George Wilson and remained on the job for three years—until replacing Weeb Ewbank a year ago as the Colts' third head coach since the franchise returned to Baltimore in 1953. The 34-year-old Shula, a Painesville, Ohio product, resides with wife Dorothy and children David, Donna, Sharon Lee and Ann Marie in Towson, Md.



#### CHARLIE WINNER

The veteran of the Colts' coaching staff, Charlie is now in his eleventh season with the Baltimore N.F.L. entry, directing the team's defense—with emphasis on the secondary. He joined the Colts as an end coach in 1954, then took over the defensive backs the following year. Last fall he was placed in overall command of the defense—a post he retains.

During his tenure in Baltimore he's displayed a keen knowledge of all phases of the game and his major project since the championship years of 1958-59 has been the reconstruction of a ballhawking secondary unit that intercepted 75 passes during the two glory seasons. Injuries and retirements have handicapped his efforts, however. He's picked out many enemy weaknesses from his perch in the press box during games.

The former Washington (Mo.) University halfback broke in as a freshman mentor at his alma mater in 1949. From that assignment he shifted to Case Tech, where he worked as an assistant for four years—while also scouting personnel for the Cleveland Browns. A native of Somerville, N.J., he and wife Nancy reside in Baltimore with daughters Lisa and Cindy.



#### DON McCAFFERTY

In his first four years with the Colts Don handled the offensive ends and scouted N.F.L. opposition. Last season, however, with Don Shula at the helm, the scouting duties were abandoned and Mac concentrated on the attacking backs after relinquishing his end responsibilities. As last

year, he's again slated to team with Charlie Winner on the press box phones. He did a fine job in helping to revitalize the Colts' ground attack in 1963—with Tom Matte and Jerry Hill his prize pupils.

A one-time Ohio State end, Don also played the position for ar Army team at Fort Bragg and for the New York Giants in the N.F.I. He worked for the Cleveland Recreation Department in 1948 after retiring as a player. A year later he joined the Kent State staff as end coach—a position he held until casting his lot with the Colts in 1959. The Clevelander now dwells in Lutherville, Md. with his wife June and children Jaclyn, Donnie, Billy and Lisa.



#### JOHN SANDUSKY

This is the second term for John as chief of the offensive forward wall after serving four years as the defensive line coach. Last fall he helped to weld together a barrier that had begun to show some signs of wear and tear. Contributing greatly to the improved up-front blocking was the devel-

opment of rookie tackle Bob Vogel, who picked up a few of the finer points from Sandusky, a one-time terror as an offensive tackle with Cleveland. After six seasons with a Browns team that won the Eastern Conference title each year, he finished his playing career with Green Bay in 1956. Then followed two campaigns as an assistant at Villanova, his alma mater, before he joined the Colts in 1959. A hard-driving type, he has demonstrated that he can wring maximum effort from the men under his command.

John, who hails from Philadelphia, makes his home in Baltimore with wife Ruth and children Jack, Jim, Joe, Gerry and Ruth Ann.



#### BILL ARNSPARGER

This former tackle and offensive line coach (1950) at Miami (Ohio) University resigned a post as chief assistant to head coach Tommy O'Boyle at Tulane to accept the Colts' appointment last winter. He replaced retiring coach Gino Marchetti as the whip-cracker for the defensive line.

The 36-year-old native of Paris, Ky. includes an offensive line assignment at Ohio State among his earlier stints. One of his top students with the Buckeyes was Baltimore's outstanding lineman, Jim Parker. Arnsparger handled both the offensive and defensive forward walls at Kentucky for eight seasons. In the latter job he worked with his current boss, Don Shula. Bill and wife Betty Jane now make their home in Timonium, Md.



#### DICK BIELSKI

After nine seasons as a N.F.L. player Dick retired last winter and was promptly appointed to the Colts' coaching staff—to work with the club's receivers. A product of Baltimore's Patterson Park High School, he was drafted first by Philadelphia in 1955 after starring at fullback for Mary-

land. The Eagles converted him to tight end in 1958. Two years later the league player pool relocated him in Dallas with the new franchise. Prior to the 1962 campaign the Colts obtained him in a trade with the Cowboys. His pro career totals include 107 receptions for 1,305 yards, 58 extra points and 26 field goals. He totaled 208 points. Intelligent and industrious, he should prove a valuable addition to the staff. The 32-year-old Bielski lives in Timonium, Md. with wife Jo and children Debbie, Ricky, Randy and Jody.



#### KEITH MOLESWORTH

A year ago no fewer than eight rookies wound up with berths on the Colts' squad. Four of the freshmen finished the season as starters as Molesworth and his crew of scouts netted their biggest and most impressive catch since the bonanza bunch of 1955. Naturally, he's hopeful that this

year's collection of newcomers will prove as successful,

Rare is the college, service or sandlot football player who escapes the notice of the Colts' veteran personnel director. He makes every effort to see personally as many prospects as possible during the course of a year, visiting spring and fall practices and regular season games. From the club's coaching staff and paid scouts in the field he corrals all possible information and assembles it for use in the annual N.F.L. player draft.

A standout quarterback at Monmouth (III.) College, Keith continued to excel at the position for six years with the Chicago Bears, starting in 1931. Then followed a coaching career that found him serving as an instructor for the professional Honolulu Warriors, Richmond Rebels and Pittsburgh Steelers and the U.S. Naval Academy before directing the new Colts franchise in 1953. The next year he took over his present post. As a pro baseball player he toiled with the International League Baltimore Orioles and Syracuse Chiefs. From Washington, lowa, he now resides in Baltimore with wife Doris.



ED BLOCK

#### The Trainers . . .

One of the best body repairmen in the business, Eddie is always on the scene of any physical breakdown. It's up to this St. Louis native to keep the Colts in action and he's a master at accomplishing this feat in record time—often with methods that are strictly his own. He has a sound

knowledge of the personnel he's treating and administers to them accordingly—and when he advises, they listen. Benefiting from his experience with pro athletes, he devised a hand exerciser that is now being used by many gridders throughout the league. Until this past winter he served as assistant chief of physical therapy at Kernan's Hospital for Crippled Children in Baltimore. Last January he went to work in the research department of the Martin Aircraft Company. At training camp he makes an added contribution by waking up all hands with his booming calls. The holder of B.S. and M.A. degrees in physical education from the University of Missouri and a Ed.D. degree from Columbia University, Block has been the Colts' chief trainer since 1954.



DICK SPASSOFF

#### . . . On Emergency Call

The combination of Block and Spassoff could be the most devastating training duo in the N.F.L. Not only does Dick team with Eddie to afford the ultimate in player treatment but they also pool a vast knowledge of their profession. Somewhat of an individualist, Dick often has a humorous way

of expressing himself—characterized by a thick Bulgarian accent. During the past winter he opened a Sauna Health Club in Baltimore, with son John as his chief assistant. Dick introduced Sauna to the Colts' locker room two years ago and its therapeutic value was quickly acclaimed. A onetime Olympic gymnast and fencer, Spassoff has studied at the George Williams College in Chicago, Wittenberg College and Columbia—and now owns a B.S. degree in education and a M.A. degree in psychology.



#### FRED SCHUBACH, Equipment Mgr.

The boss of the Colts' gear, Fred has all the answers when it comes to handling and repairing equipment. Many have been the occasions when he's had to produce during heavy game pressure on the sidelines. Since taking over the job in 1953 he's had many strange requests of various descriptions

from players. He takes even the most bizarre in stride now. When the season ends Fred maintains an up-to-date league personnel board—which he devised himself—for the coaching staff and also works in the ticket office. Additionally, he schedules games, coaches and plays for the Colts basketball team. A native of Philadelphia, he once caught in the Athletics' farm system and learned the equipment business under his father with the Philadelphia Eagles.

#### TWELFTH YEAR AT WESTERN MARYLAND

When the Colts obtained their present franchise in 1953 they made their training headquarters on the Western Maryland College campus in Westminster, Md., a short 30-mile jaunt from Baltimore. It has turned out to be an ideal location for the pro gridders, with more than suitable practice fields, locker rooms, training quarters, dormitories, meeting and recreation rooms and a gymnasium—if indoor workouts are necessary. Many Baltimoreans flock to the camp during the summer to take an early look at their football favorites. The cooperation that the Colts annually receive from Western Maryland College officials—Dr. Lowell S. Ensor, president; Bob Waldorf, athletic director; and Byron Rice, commissary—makes the going smooth.

#### **KEEPING STEP WITH THE COLTS BAND**

This is the Colts Marching Band's 18th year of activity. And this group managed to keep busy even during the two years—1951-52— when Baltimore had no pro football team. It was organized, along with the city's first pro grid franchise, in 1947, when the Colts made their debut in the A.A.C. The unit now numbers 127 members—all volunteers, whose ages range from 16 to 60 and who represent all types of occupations. In operation throughout the year—there are weekly rehearsals—the Band includes among its annual appearances local St. Patrick's Day and Independence Day Parades, as well as the Preakness Race, Family Day at the Colts training camp, and the Colts Intra-Squad game. Last fall the Band was also the subject of a half-hour documentary telecast.



The Colts' marching musicians—a Band of distinction.

The Band's newly-installed president is Bill Miller, a school teacher and one of 12 charter members remaining in the organization. Jack Morgan is the vice-president, H. Erich Koch the treasurer and publicitor, and George Linsky the secretary and property manager. Named to other posts for 1964 were: Walter Schmidt, director; Richard Otto, drum major; Hall Tircuit, drill instructor; Sam Skolnik, public relations; Marge Schmidt, majorettes; Eleanor Dudley, cheerleaders; and Joe Tharpe, color guard.

#### THE COLTS ASSOCIATES

The Associates were born in 1947—the same year that the Colts entered the All-America Conference. They limit membership to 25 men, representing various businesses in the Baltimore area. Among the projects that the Associates tackle each year are the Family Day outing at training camp, social gatherings with the players, supplying a representative on the Council of Colts Corrals, and helping to stage, with Buddies, Inc., a citizens' committee, the Colts' annual Intra-Squad game. The latter spectacle, which raises funds for the Police Boys' Clubs of Baltimore, has drawn in excess of 417,000 spectators since its inaugural in 1954. This year the Colts' blue and white troops will collide on August 3. Serving as the Associates' officers for 1964 are: Walter Meighan, chairman; George Glorius, vice-chairman; and Kirk McWilliams, secretary-treasurer.

#### AND THE COLTS CORRALS

Expansion is the keynote where the Corrals are concerned. Pro football's largest organized fan club is the eventual goal. It may already have been achieved, with 11 Corrals—including No. 954, representing the Maryland State Penitentiary—now active. Four groups have been added in the past year—No. 7, from Hagerstown, Md. being the only one from outside the Baltimore area. Presently heading the Corrals are: No. 1, George Brandt; No. 2, Bob Recker; No. 3, Bob Weal; No. 4, Walter Simon; No. 5, Bill James; No. 6, Ray Eurich; No. 7, Fred Tooma; No. 8, Vince Contrino; No. 9, Frank Olszewski; No. 10, Skip McMahon; No. 954, John Oden. Originating with Corral No. 1 in May, 1957, they not only cheer for the Colts at home and, on many occasions, on the road, but they also make various player awards after the season and engage in many projects that raise funds for deserving charities.

### Pro Bowl Game Results

1951-Amer. Conf. 28, Natl. Conf. 27	1958-West. Conf. 26, East. Conf. 7
1952-Natl. Conf. 30, Amer. Conf. 13	1959—East, Conf. 28, West, Conf. 21
1953-Natl. Conf. 27, Amer. Conf. 7	1960-West, Conf. 38, East, Conf. 21
1954—East. Conf. 20, West. Conf. 9	1961-West, Conf. 35, East, Conf. 31
1955-West, Conf. 26, East, Conf. 19	1962-West, Conf. 31, East, Conf. 30
1956—East. Conf. 31, West, Conf. 30	1963-East, Conf. 30, West, Conf. 20
1957-West. Conf. 19, East. Conf. 10	1964—West. Conf. 31, East. Conf. 17

# Colts' Season Ticket Sales

1953	15,755	1958	. 30,179
1954	20,035	1959	40,088
1955		1960	
1956		1961	
1957		1962	
	,,,,,	1963	
		1964	50,238

## How To Pronounce 'Em

	HOW TO FI	onounce	EIII
Braase	-BRAY see	Preas	Preez
Burkett	-Burr KETT	Quast	QWAHST
Cuozzo	—CWA zo	Szymanski	—Sa MAN skee
Diehl	—Deal	Unitas	-U NITE us
Gaiters	—GAY ters	Lopes	—LO pez
Matte	MATT ee	Mazurek	-MAA zu reck

1964 capacity - 60, 213



Colts halfback Tom Matte (41) wades through heavy congestion in last fall's frigid duel with Los Angeles. The Rams' Mike Henry (53) and Lindon Crow (41) combine to make this stop but Matte later tallied the winning TD in Colts' 19-16 triumph.

#### NEW BREED FIRES FAST '63 FINISH

A stumbling, injury-marred start prevented the 1963 Colts from making a strong pitch for the Western Conference crown they last owned in 1959. As the campaign progressed, however, it became apparent that the Baltimore club was forging an outfit, with the accent on youth, that would soon be in contention for league laurels. While coach Don Shula's scrappers were streaking to a 5-1 finish, no fewer than five youngsters were developing rapidly as first-time regulars. End John Mackey, fullback Jerry Hill and tackle Bob Vogel supplied the vital new blood to the offense as tackle Fred Miller and safetyman Jerry Logan similarly served the defense.

Proving fatal to the Colts' overall cause in 1963 were 35 fumbles, 25 of which were lost, 77 penalties which cost 823 yards—for team records, and a too-low total of 15 pass interceptions by Baltimore defenders. The damage count on the 8-6, third place windup follows:

#### Sunday, Sept. 15 Giants 37, Colts 28 (60,029) Home

With a break-induced lead of 21-3 early in the second period, the Colts appeared to be in an excellent position to present new coach Don Shula with an inaugural triumph. An old Baltimore nemesis, aging quarterback Y. A. Tittle, rallied his rain-soaked crew

throughout a drenching downpour, however, pegging scoring passes of 46, four and seven yards to Phil King, Joe Walton and Hugh McElhenny, respectively, while completing 16 of 23 aerials for 243 yards. He also slogged nine yards for the touchdown that clinched the verdict for the Giants.

#### Sunday, Sept. 22 Colts 20, 49ers 14 (31,006) Away

Ball control was the keynote of this initial Baltimore success as the Colts reeled off 85 offensive plays to the 49ers' 39. The winners went to the air 45 times for a team record, John Unitas completing 23 for 288 yards and a two-yard TD shot to Jimmy Orr that vaulted the Colts in front to stay at 17-14 in the fourth quarter. It was generally a frustrating afternoon for the visitors—made more so by the loss of Raymond Berry for five weeks via a dislocated shoulder he sustained in the first half.

#### Sunday, Sept. 29 Packers 31, Colts 20 (42,327) Away

A sure-handed, quick-reacting Bart Starr salvaged this hard-earned win for the defending champs as he scooped up his own fumble while in full retreat, pivoted and hurled a 35-yard TD bomb to Boyd Dowler to erase a 17-14 fourth period Baltimore advantage. The Colts moved the ball well enough, with Unitas connecting on 19 of 30 throws for 267 yards, but they yielded the ball seven times on five fumbles and two interceptions. The Colts' Jim Martin started on a nine-for-nine field goal tear with a 52-yard last quarter boot.

#### Sunday, Oct. 6 Bears 10, Colts 3 (48,998) Away

Once again the Colts charged into the final 15 minutes with a three-point lead in enemy territory. Martin's 16-yard third quarter field goal had provided the 3-0 edge in this grudging defensive duei. Relief quarterback Rudy Bukich bailed the Bears out of trouble, connecting on six of seven throws for 112 yards—including the game-deciding 44-yard scoring hook-up with Ronnie Bull ten minutes from the finish. Roger LeClerc's 16-yard field goal sealed the Colts' doom with less than four minutes left.

#### Sunday, Oct. 13 Colts 20, 49ers 3 (56,962) Home

Another superb defensive effort as Baltimore throttled San Francisco's injury-weakened attack with a net gain of 120 yards. The Colts' offense wasn't too robust either, squeezing out more yards on the ground, 158, than in the air, 144, and being hindered by four lost fumbles. The Colts actually iced the contest in the opening five minutes as Unitas flipped an 11-yard TD strike to Lenny Moore. Martin continued his string with field goals of 12 and 41 yards.

#### Sunday, Oct. 20 Colts 25, Lions 21 (51,901) Away

The Colts had to overcome a 21-10 halftime deficit to win this one via a 26-yard touchdown dash with an intercepted Milt Plum pass by Andy Nelson early in the fourth period. Prior to this sudden strike it had been Jim Martin's show as the ex-Lion exploded field goals of 17, 45, 37 and 45 yards to set a Colts' game record. Once more the Baltimore ground attack packed the heaviest punch, piling up 143 yards to the passing game's 113.

#### Sunday, Oct. 27 Packers 34, Colts 20 (60,065) Home

Halfback Elijah Pitts, subbing for injured Tom Moore, smashed a 20-20 deadlock with a 34-yard sweep into the end zone in the last three minutes. Jim Taylor, who carried 26 times for 110 yards, twice jammed across the Colts' goal line, as Johnny Roach directed the Packers' assault in the absence of regular quarterback Bart Starr. Green Bay's Herb Adderley claimed a pair of key interceptions and his mates pounced on three Baltimore fumbles. Still, the Colts stormed back from a 20-3 count to tie midway in the final session on Unitas' 58-yard bomb to John Mackey.

#### Sunday, Nov. 3 Bears 17, Colts 7 (60,065) Home

Lenny Moore's 25-yard third quarter scoring jaunt gave Baltimore its first touchdown in three games with Chicago, but it wasn't enough as the Bears' brutal defense buried the Colts' attack. At the same time the Grizzlies' offense controlled the ball, reeling off 60 plays to the Colts' 41. Chicago led all the way as Billy Wade threw only 12 passes, competing nine for 126 yards, including a 17-yard sixpoint toss to Rick Casares. Wade also sneaked a yard for a TD.

#### Sunday, Nov. 10 Colts 24, Lions 21 (59,758) Home

Blasting off early, the Colts owned a 24-7 advantage after 5:46 of the second quarter, with Unitas' TD aerials of 64 and 42 yards to Berry and Mackey, respectively, featuring the assault. They then had to hang on against a furious Detroit counter attack, spearheaded by quarterback Earl Morrall, who hit on 22 of 34 heaves for 296 yards and two scores. Flanker Terry Barr caught seven for 101 yards. Unitas completed 17 of 24 pitches for 376 yards—with Berry's five receptions accounting for 148 yards. Martin's 25-yard field goal eventually proved to be the difference.

#### Sunday, Nov. 17 Colts 37, Vikings 34 (33,136) Away

Down by 34-23 with 3:18 remaining, Unitas fired 60 yards to Orr for six points, then speared Jimmy again for 13 yards and the deciding score with only five seconds left. This final shot culminated a

seven-play, 88-yard drive that consumed 38 seconds. The Colts had lost an early 16-0 advantage, as Fran Tarkenton, completing 14 of 20 tosses for 225 yards and two touchdowns, and Tommy Mason, carrying 12 times for 146 yards and catching four passes for 53 yards, spurred the Vikings' comeback. Their sparkling rookie end, Paul Flatley, snared seven passes for 156 yards, as Minnesota outgained Baltimore, 426-408 yards, in a spectacular contest.

#### Sunday, Nov. 24 Rams 17, Colts 16 (48,555) Away

A lost fumble, an interception by linebacker Mike Henry and a missed field goal from 24 yards out proved disastrous to the Colts' second half efforts as they bowed to Danny Villanueva's 13-yard, third period field goal. Martin booted three-pointers from 39, 22 and 41 yards to vault Baltimore into a 16-14 lead. Fullback Art Perkins plunged for both Los Angeles touchdowns but halfback Dick Bass sparked the Rams' attack with 19 carries for 120 yards.

#### Sunday, Dec. 1 Colts 36, Redskins 20 (44,006) Away

This wild offensive struggle found the Colts outgaining their foes, 468-385, as Unitas connected on 24 of 37 pegs for 355 yards and three touchdowns. Rival QB Norm Snead clicked on 18 of 33 shots for 332 yards and one tally. Heading up the Colts' receiving corps were Tom Matte and Orr, each with seven grabs, for 116 and 111 yards, respectively. Baltimore led by only 19-13 into the last quarter then broke loose for 17 points before the 'Skins could retaliate.

#### Sunday, Dec. 8 Colts 41, Vikings 10 (54,122) Home

The Colts struck for 24 points before the Vikings could reach paydirt in this rain-swept encounter. Unitas continued to sizzle as he completed 17 of 22 throws for 344 yards and three scores. Mackey crossed the goal line twice as he clutched five passes for 144 yards. Berry snagged eight for 127 yards and one TD. This time the Baltimore defense limited the elusive Mason to 37 yards rushing.

#### Sunday, Dec. 15 Colts 19, Rams 16 (52,834) Home

Only 33 seconds remained when Matte juggled, then grasped Unitas' 14-yard toss for the touchdown that wrecked the battling Rams. It was the fourth play following Jim Welch's recovery of a L.A. fumble on the Rams' 39. It was a story of squandered opportunities by the Colts. They had one pass intercepted in the end zone and lost three fumbles in the same area. Matte had his most productive day as a pro runner, rushing for 122 yards in 13 trips. Berry paced the receivers with seven receptions for 130 yards.

# Historical Highlights

December 28, 1946-All-America Football Conference franchise to Baltimore.

September 7, 1947—Colts won inaugural game, beating Brooklyn Dodgers, 16-7, in Baltimore Stadium.

December 12, 1948—Colts, playing for Eastern Division title, lost, 28-17, to Buffalo Bills in game marked by near riot.

December 9, 1949—All-America Conference and National Football League came to "peace" agreement.

January 18, 1951—Abraham Watner withdrew Baltimore franchise and was voted \$50,000 for Colt players by N.F.L. owners.

December 1, 1952—Newspaper headlines screamed news that Colts would return to N.F.L. in 1953 with former players of defunct Dallas team, providing 15,000 season tickets were bought in seven-week period. Report was confirmed two days later by Commissioner Bert Bell.

January 11, 1953—Carroll Rosenbloom became 52 percent owner of new Colts.

Other owners were William F. Hilgenberg, Zanvyl Krieger, Thomas Mullan, Sr., and R. Bruce Livie. Donald S. Kellett appointed president-general manager.

January 22, 1953-Colts officially restored to N.F.L.

September 27, 1953—New Colts team upset Chicago Bears, 13-9, in N.F.L. debut.

November 28, 1954—Colts scored touchdown in last two minutes to defeat San
Francisco 49ers, 17-13, for first time in history (including A.A.C. competition).

December 4, 1954—An 11-yard field goal in last 10 seconds by Gary Kerkorian gave Colts first win over Los Angeles Rams, 22-21, and first victory on West Coast.

October 23, 1955—Baltimore pro record crowd of 51,587 saw Colts bow to Washington Redskins, 14-13.

February 4, 1957—Carroll Rosenbloom named president.

December 1, 1957—Colts captured 4th straight victory, 31-14, over Rams, to lead league by a game. Record Baltimore crowd of 52,060 attended.

November 2, 1958—Colts record sixth successive win in 56-0 rout of Packers. It was first shutout in team's history as well as its most one-sided triumph.

November 16, 1958— Colts blank Bears first time in 149 games, 17-0.

November 30, 1958—Colts clinch their first Western Conference title with 35-27 conquest of 49ers before second straight record home sellaut crowd of 57,557.

December 28, 1958—Colts defeat Giants, 23-17, to capture their first World Championship in the league's initial "sudden death" struggle.

December 5, 1959—Baltimore gains first victory in team's history in Kezar Stadium, jolting 49ers, 34-14.

December 12, 1959—Steeds overcome 10-0 deficit, scoring 24 points in 4th period, to stun Roms, 45-26, in Los Angeles and wrap up second Western Conference crown.

December 27, 1959—Colts whip Giants, 31-16, to win their second straight World Championship.

December 11, 1960—John Unitas' TD passing string is snapped by the Roms at 47 games—a N.F.L. record.

December 16, 1961—Colts complete the first 14-game schedule in N.F.L. history, beating 49ers in Kezar, 27-24, to finish with 8-6 record.

January 8, 1963—Don Shula relieved Weeb Ewbank as the Colls' third head coach since 1953. Gino Marchetti and Bill Pellington later named Colls' first player-coaches.

December 15, 1963 — John Unitas concluded season during which he smashed eight Colts' records and a N.F.L. mark with 237 completions.

#### COLTS MUST SCORE MORE TO STEP UP

Until they caught fire to win five of their last six games and score 173 of their season's total of 316 points in the process, the Colts experienced some difficulty in penetrating some of the league's tougher defensive hides in 1963. How they fare this coming campaign may be dependent upon their maintaining that late offensive pace throughout the entire season.

Conditions being what they are on the defensive line—and they're not bad against a ground game but the pass rush could be accelerated —the pressure could fall on the secondary and it has been vulnerable on occasions. Help back there could come from rookie Marv Woodson, who could take over a halfback post if he can be spared from the offense. Jerry Logan came fast at safety last season and this pair could make a difference. The linebacking can be very good or very bad and 36-year-old middleman Bill Pellington may be the key man. He could help solidify the secondary with one more good year. Here, too, freshmen could break in, with Ted Davis the likeliest prospect.

If the defense overall isn't quite what it should be the offense gave indication that it had been reborn last November. The change was wrought by the development of Tom Matte and Jerry Hill as running backs who could take some of the heat off of John Unitas' peerless pitching arm. It was significant to note that the rejuvenation began with the installation of the fierce-blocking Hill at fullback at mid-season. He battled and apparently licked two bugaboos last autumn—injuries, which had idled him for his first two pro campaigns, and fumbles, a defect he reduced in number as the season progressed. For outside speed there's a healthy Lenny Moore and for added power there's 215-pound rookie Tony Lorick.

At Unitas' disposal are a fleet of football's finest receivers—headed by split end Raymond Berry, flanker Jimmy Orr and the brilliant sophomore tight end, John Mackey. And Moore will be back to snag a few of Unitas' bullets. The team's leading catcher in 1963 was none of these, but halfback Matte. Unitas, who had one of his greatest seasons in 1963 with a completion percentage of 57.8 for 3,481 yards, has the equipment to go deep or short with equal effectiveness. After a couple of years of short stuff even Berry was stretching his legs for the long bombs in 1963. And Mackey, who beefed up the running attack with his savage blocking, may be the quickest of all Baltimore's pass-chasers. It's a go-all-theway outfit with the ball but the question may be how often can the defense get the ball for the offense.

# The 1964 Colts ...

RAYMOND BERRY (82) End 6'2" 187 S.M.U.

Although missing five and one-half games due to a dislocated shoulder, Raymond wound up as the Colts' second best pass receiver last fall, pulling down 44 aerials for 703 yards. After several seasons of being limited to handling short tosses the slender Texan was given free rein to run deep and that he did-several of his long aginers netting 26, 39, 45, 47 and 64 yards. As though to emphasize the fact that he was as strong afoot as ever he picked up 257 vards on 15 catches in his last two games. In his tenth N.F.L. campaign he's still the Colts' vital yardage target. He's still adding new maneuvers to his already vast repertoire and while he's still no speed demon he remains shifty, long-striding and hard to harness in the open. The desire that made him one of football's areat receivers still burns brightly. He'll enter 1964 with a pro career loa of 463 receptions for 6,920 yards-marks that not only place him first among all Baltimore pass-grabbers but also rank him third in the alltime list of N.F.L, receivers, Raymond was drafted by the Colts on the 20th round as a future in 1954. Birthplace: Corpus Christi, Texas. Born: February 27, 1933.

	No.	Yds. Gain	Points
1955	13	205	0
1956	37	601	12
1957	47	800	36
1958	56	794	54
1959	66	959	84
1960	74	1,298	60
1961	75	873	0
1962	51	687	18
1963	44	703	18
Totals	463	6,920	282

BOB BOYD (40) Def. Back 5'101/2" 190 Oklahoma

A shoulder separation sustained in a late pre-season scrap kept Bobby idle until the third league game of 1963. As the campaign progressed he regained his old form, making his tackles sharper and with more assurance and hounding enemy receivers as he had in past years. He wound up intercepting three aerials to boost his four-season pro total to 19. Rating as perhaps his most spectacular play was a neatly manipulated steal of the ball from Green Bay's Earl Gros. Boyd streaked 34 yards to score with the "hot" pigskin and







Boyd



Braase

vaulted the Colts into a 17-14 fourth period lead. Ever the willing battler, the stocky Texan figures to be in the thick of the Colts' defensive set-up again in 1964. The former collegiate split-T quarterback was a tenth draft pick. Birthplace: Dallas, Texas. Born: December 3, 1937.

	PUP	IT RET.	INTER	CEPTIONS
	No.	Yds. Gain	No.	Yds. Gain
1960	0	0	7	132
1961	18	173	2	0
1962	3	23	7	163
1963	0	0	3	17
Totals	21	196	19	312

#### ORDELL BRAASE (81) Def. End. 6'4" 242 South Dakota

A new responsibility was delegated to the big blond defender this past winter when he was elected president of the N.F.L. Players Association. Like every other project he's undertaken, including football, he'll give his new post 100% at all times. There's certainly been no slowdown in his play as he turns 32 years of age. Ordell's still a fearsome pass-rusher and a dangerous threat to the opposition's ground attack. Strength has been his chief attribute as he fights off blockers to nail the passer or ballcarrier. Drafted 14th in 1954, he spent two years in the Army before sticking with the Colts as a reserve end in 1957. He broke into the starting lineup to stay in 1960. Birthplace: Mitchell, S.D. Born: March 13, 1932.

#### JACKIE BURKETT (55) Linebacker 6'4" 228 Auburn

This two-time college All-American acquired a bit more pro savvy in his second full season on the Colts' left corner. He's learning more about the receivers with each game and this is his most important project at the moment. Certainly he possesses the necessary size and speed to become a standout at his position. Drafted first as a future in 1959, he had to sit out the entire 1960 N.F.L. campaign while recuperating from a shoulder operation. Jackie was ad-

judged Baltimore's "rookie of the year" in 1961 after shaking off early injuries to take over as the regular left corner backer for the season's second half. Birthplace: Thorsby, Alabama. Born: December 16, 1936.

IN	ITERCEPTIC	ONS
	No.	Yds. Gain
1961	7	23
1962	2	21
1963	0	0
Totals	3	44

#### KERN CARSON (44) Halfback 6'1" 205 San Diego State

This strong running back could turn out to be a sleeper in the Colts' rookie pile. As a junior Kern rushed for 796 yards, while averaging 6.7 yards per shot, and was drafted 17th as a future in 1963. Last fall, with less of an offensive burden on his shoulders, he carried the ball 115 times for 555 yards (4.8 ave.) and 11 touchdowns to lead his team in both departments. He also streaked 91 yards to score with a kickoff return. Fast, powerful and elusive, he might answer some attacking problems for the Colts. Birthplace: Hope, Ark. Born: January 29, 1941.

#### GUY REESE (75) Def. Tackle 6'5" 260 S.M.U.

A late addition to the Colts' roster, Guy was obtained on July 11 of this year from the Dallas Cowboys in exchange for veteran Baltimore defender Jim Colvin. Drafted 15th for 1962, Guy earned a berth on the All-Rookie team that season while gaining starting status with the Cowboys. Last year he was a regular all the way on defense, mostly at left tackle, where he's also expected to see service for the Colts. Steady and strong, he could help solidify the Baltimore defense against the opposition's ground attack. This is



Burkett



Carson

Reese's first move out of Dallas, since he played both high school and college football there and is currently in the real estate business there. Birthplace: Dallas, Texas. Born: September 22, 1939.

GARY CUOZZO (15) Quarterback 6'1" 195 Virginia

This poised, confident youngster impressed all observers with his actions last year as a rookie free agent. He now reigns as the lone understudy for John Unitas—and the Colts would not be reluctant to thrust him into the battle at any time. Gary can fire accurately short or deep and his ball-handling is satisfactory. He's also displayed a knack for avoiding the defensive rush, while keeping his receivers in sight. The experience he lacks should be acquired during the 1964 pre-season schedule. Seeing limited duty last autumn he completed 10 of 17 throws (58.8%) for 104 yards. Whenever he was inserted he succeeded in moving the team. Formerly an "A" average pre-med student, he's now enrolled in dental school. In his senior year at college he completed 91 of 181 aerials (54.1%) for 1,136 yards and five touchdowns. Birthplace: Montclair, N.J. Born: April 26, 1941.

TED DAVIS (51) Linebacker 6'1" 225 Georgia Tech

In his college days Ted was termed a two-pronged terror, chewing up the opposition's runners and receivers as a linebacker and pulling down 19 passes for 324 yards and three touchdowns as an offensive end. He was regarded as Tech's best blocker and defender and started every game during his first two varsity campaigns. Following an altercation in last season's fifth game he withdrew from the squad. However, he did appear in the post-season Senior Bowl contest. Tough and mobile, he could easily fit into the Colts' linebacking plans and might also be checked at tight end. Baltimore selected him on the fourth round last December. Birthplace: Memphis, Tenn. Born: July 27, 1942.

JOHN DIEHL (78) Def. Tackle 6'7" 275 Virginia

In this, his fourth N.F.L. season, John could see more service as a reserve tackle than he has in the past. Last fall, after playing the first three quarters of the league opener vs. New York, he spent most of his time with the special units until the twelfth game, when he started and went all the way on defense against Washington. He also turned in what was probably his best all-around pro performance. A giant with Diehl's potential can't be overlooked. Selected seventh as a future in 1958, he didn't report until 1961, preferring work as a truck driver. He has since abandoned the trailer rigs, however, and is now employed in a service trainee program in Baltimore. Birthplace: Philadelphia, Pa. Born: January 27, 1936.







Davis



Diehl

#### BOB GAITERS (35) Fullback 5'101/2" 210 N.M. State

An All-American back at New Mexico in 1960 when he led the nation's collegiate ground gainers, with 1,338 yards and a 6.7-yards per carry average, and scorers, with 145 points, Bobby was New York's first draft choice for 1961. He promptly proceeded to earn Giants "rookie of the year" laurels as he rushed for 467 yards (4.0 ave.), tallied seven touchdowns and paced his teammates by returning 11 kickoffs for 292 yards. San Francisco acquired him from New York in a trade for end Aaron Thomas the following season. With the 49ers his activity was curtailed considerably in 1962 and last year he was released before the season's start. The Colts, who signed him as a free agent, will give him a thorough test at fullback. Birthplace: Zanesville, Ohio. Born: February 26, 1938.

TOM GILBURG (73) Tackle-Punter 6'5" 245 Syracuse

Inconsistency has plagued tall Tom since he joined the Colts as their second draft choice in 1961. Both his punting and his offensive tackle play varied sharply in efficiency, but when he's at his best he's a first rate blocker and booter. Even considering his occasional subpar efforts he rates as the top punter in the Colts' history—with a 42.1-yard average for a team record 151 spirals over three years. While continuing to polish his punting technique, he's also drilling hard on his tackle assignments. He's labeled as a swing tackle behind the offensive starters again this season. Included among his 1962 exploits was a rumbling 26-yard kickoff return in which he flashed fullback form. He'd also caught some passes as an end in college. Birthplace: Bronxville, N.Y. Born: November 27, 1938.

	PUN	TING	
	No.	Ave Dist.	Longest
1961	42	43.0	61
1962	57	41.8	62
1963	52	41.8	64
Totals	151	42.1	64

#### RICHIE HAINES (23) Flanker 6'0" 205 Villanova

This one-time high school phenom is taking a belated crack at pro football after a four-year fling at pro baseball. Richie signed a baseball bonus contract while at Villanova and thus became ineligible for collegiate competition. Possessing good speed and fine hands, he will be thrust into the fight for a flanker job. The Colts signed him as a free agent. Hometown: Montclair, N.J. Born: February 8, 1940.

#### WENDELL HARRIS (26) Def. Back 5'11" 185 L.S.U.

A one-time all-purpose standout at Louisiana State, Wendell really hasn't had too much opportunity to prove his mettle in the pros. For the past two years he's been a spare part operator in the defensive secondary—playing at halfback when given the call. He held down the left corner as Bob Boyd's sub in the first two games last fall. But with Boyd's return he resumed his seat on the bench. His speed, aggressiveness and hustle have been duly noted, however, especially while participating with the punt and kickoff platoons, and this season he's due for a long look at probably a safety position. Actually, his pro progress was stymied after he incurred a leg injury in the 1962 All-Star game. Birthplace: Baton Rouge, La. Born: October 2, 1940.

	INTE	RCEPTIONS	KICKOFF	RETURNS	PUN	IT RET.
	No.	Yds. Gain	No.	Yds. Gain	No.	Yds. Gain
1962	2	52	3	86	8	61
1963	0	0	8	198	0	0
Totals	2	52	11	284	8	61

#### ALEX HAWKINS (25) End 6'1" 186 So. Carolina

One of the league's more valuable utilitymen, Whitey can do a lot of things very well, including block, tackle, catch and run. Last year, for the first time, he was shifted from halfback to left end, where he understudied Raymond Berry. He was most active hauling



Gaiters



Gilburg



Harris

back punts, 17 for 156 yards. Alex, an erstwhile Atlantic Coast Conference "most valuable player" as an offensive hotshot, was perhaps most spectacular in 1963 when barreling down under punts and kickoffs to either nab the ballcarrier or dump the blockers. More troubleshooting is on tap for the Hawk this year. Green Bay picked him second in 1959, then released him—to be claimed by the Colts. Birthplace: Welch, W. Va., Born: July 2, 1937.

		RUSHING		PASS	REC.	SCORING	PUP	NY RET.
	Att.	Yds. Gain	Ave.	No.	Yds. Gain	Points	No.	Yds. Gair
1959	12	44	3.7	0	0	0	0	0
1960	76	267	3.5	25	280	30	0	0
1961	86	379	4.4	20	158	30	3	18
1962	29	87	3.0	4	37	24	11	42
1963	3	-2	7	3	41	0	17	156
Totals	206	775	3.8	52	516	84	31	216

#### ALVIN HAYMOND (30) Def. Back 6'0" 190 Southern

Drafted on last December's 18th round specifically to man a defensive halfback post, Alvin could turn out to be a valuable addition to the Colts. He has sprinted 100 yards in 9.8 and has demonstrated excellent mobility and aggressiveness. In college he proved to be a strong tackler and a hard-to-fool pass defender. Additionally, he was an effective runner on punt and kickoff returns. Hometown: New Orleans, La. Born: August 31, 1942.

JERRY HILL (45) Fullback 5'11" 210 Wyoming

The rejuvenation of the Colts' 1963 attack corresponded with the insertion of Jerry as the number one fullback in the eighth game. He stuck with it for the last seven contests and finished with 440 yards for his 100 carries. The stocky, hard-stomping dynamo also snared 22 passes for 304 yards and registered six touchdowns. It was a belated start for the Colts' third 1961 draft choice, after an ailing knee and a broken arm limited him to a brief appearance in one game as a rookie and a pre-season leg fracture sidelined him for all of 1962. Early last autumn the ex-All Skyline Conference hero was encountering difficulty holding onto the ball while splitting his relief time between halfback and fullback. Once settled at the latter position, however, the freckled Irishman took off like a runaway freight. A boisterous blocker and a quick-hitting, well-balanced runner, Hill, if he can avoid the injury jinx, could be the Colts' best at the position since Alan Ameche was roaring up the middle. Birthplace: Torrington, Wyoming, Born: October 12, 1939. JOHN JESSUP (67) Linebacker 6'2"

A free agent enlistee, Johnny will be tried by the Colts at both guard and linebacker. After earning varsity letters his first two







Hill



Logan

years at Baylor as a tackle he suffered a leg injury in last season's third game and was used sparingly thereafter. Quick and aggressive, he could turn out to be a sleeper entry on the Colts squad. He's increased his weight from 207 to 225 pounds over the past year. Hometown: Fort Worth, Texas. Born: August 6, 1940.

JERRY LOGAN (20) Def. Back 6'1" 185 W. Tex. State

When veteran Andy Nelson suffered a late season injury in 1963 this pro freshman jumped in at safety and went the distance in each of the last four games, intercepting a pass vs. Los Angeles. Jerry wasn't exactly unprepared for defensive duty since he'd been a regular in four pre-season outings at safety. He tears into ballcarriers vigorously and can cover a lot of air territory. The fleet Texan, who led the nation's college scorers with 110 points in 1962, was the Colts' fourth draft choice. In his N.F.L. debut he paced Baltimore with 279 yards for 28 punt returns and also handled eight kickoffs for 170 yards. The Colts are figuring on Logan for steady work in the defensive secondary this year. Birthplace: Graham, Texas. Born: August 27, 1941.

ROGER LOPES (37) Fullback 5'11" 215 Michigan State

At home in Hawaii this low-slung line smasher is a whiz on the surfboard and as a swimmer. At Michigan State in tough Big Ten competition Roger developed into a hard-to-hold ballcarrier in his senior year, his 138 rushes netting a team-leading 611 yards (4.3 ave.). He ranked second among Spartans scorers with seven touchdowns. As a reserve in 1962 he averaged 5.7 yards for 42 trips from scrimmage. He served as co-captain of his lolani High School squad in 1959. The Colts, who drafted Lopes on the 16th round for 1964, intend to give him a shot at fullback. He tallied a TD in last winter's Hula Bowl game in his hometown. Birthplace: Honolulu. Born: May 22, 1943.

TONY LORICK (33) Fullback 6'1" 215 Arizona State
Listed by many observers as one of the nation's top offensive
backs in the college ranks last autumn, Tony was the Colts' second

draft choice in December. Not only is he a punishing runner, both to the inside and around the flank, but he's also an exceptional blocker. He concluded a bang-up college career at State by rushing for 805 yards (7.7 ave.) last fall. He also tallied nine touchdowns, returned five kickoffs for 151 yards, dashed back 107 yards with four pass interceptions and even punted five times for a 54-yard average. Operating at halfback in 1962 he ran for 704 yards (6.7 ave.). The switch to fullback last season proved a profitable one for Tony and his team. He gained second team All-American acclaim and was named State's "most valuable player." At Fremont High School in Los Angeles he rushed for over 3,600 yards and registered 230 points in three varsity campaigns. And in one year at Eastern Los Angeles J.C. he crunched out 1,043 yards. He performed impressively in December's East-West Shrine game. Birthplace: Los Angeles, Calif. Born: May 25, 1941.

LENNY LYLES (43) Def. Back 6'2" 202 Louisville

For the first time in his six years as a pro Lenny was a first stringer all the way in 1963, holding down the right halfback post on defense and dashing 36 yards for a touchdown with one of his two interceptions. For the second straight season he wasn't called upon to leg back one kickoff, an assignment at which he'd previously excelled—with a four-year pro total of 81 for 2,152 yards (26.6 ave.). Instead, he concentrated on his defensive duties and managed to overcome the injuries that had hampered his earlier attempts at regular work. His size and speed are superior to any of his secondary mates' but he's still laboring to step up his reaction time so that he can stick closer to the receiver. A solid tackler, he's at his best when jamming up ground assaults. Picked first by Baltimore for 1958, he was shipped to San Francisco after a year, then claimed on waivers from the 49ers in 1961. Birthplace: Louisville, Ky. Born: January 26, 1936.

	KICKOFF	RETURNS	INTE	RCEPTIONS
	No.	Yds. Gain	No.	Yds. Gain
1958 (Bal.)	11	398		_
1959 (S.F.)	25	556		
1960 (S.F.)	17	526	Manager,	
1961 (Bal.)	28	672	_	-
1962 (Bal.)	0	0	Grateria	_
1963 (Bal.)	Ö	0	2	36
Totals	81	2,152	2	36

JOHN MACKEY (88) End 6'2" 217 Syracuse
The most spectacular of a choice crop of 1963 Colts freshmen,
jolting John was voted the team's "rookie of the year" by the press,

radio and TV people who covered the games. Starting each of the Colts' 14 contests, he caught 35 aerials for a team-leading 726 yards (20.7 ave.) and seven scores. A long gain specialist, he tallied his TDs on air hook-ups of 27, 30, 32, 42, 56, 58 and 61 yards. Running with startling speed for a big man, he displayed rare ability as a tight end in that he could scoot deep in a hurry for the long bomb. His blocking was everything the coaches had hoped it would be, as he aided considerably in the improvement in the Colts' running attack. A powerful ballcarrier, he was also utilized to return nine kickoffs for 271 yards. He was the only rookie to participate in last January's Pro Bowl. Baltimore drafted him second after he'd glistened as both an end and halfback in college. Birthplace: Queens, N.Y. Born: September 24, 1941.

PRO BOWL-1963

BUTCH MAPLES (53) Linebacker 6'4" 225 Baylor

In his fifth league game last fall, vs. San Francisco, Butch was blocked from the blind side on a kickoff return, suffered severe knee damage and was finished for the season. Until his departure, including heavy duty in pre-season jousting, the lean Texan had been a most impressive rookie. This year, if his leg is completely healed, he's expected to see considerably more action as a linebacker. Quick and tough and with a zest for combat, he might be capable of beating someone out for a number one berth. He improved steadily throughout his collegiate career and could do the same in the N.F.L. Baltimore drafted him on the twelfth round for 1963. His brother Bob is a first string linebacker and sub quarterback at Baylor. Birthplace: Mt. Vernon, Texas. Born: January 28, 1941.

JIM MARTIN (47) Placekicker 6'2" 238 Notre Dame

Salvaged from retirement late last summer, Jungle Jim emerged as the league's second highest scorer with 104 points and was voted the "comeback player of the year." En route to his award the ex-Marine clicked on 32 of 35 extra points and 24 of 39 field goals and provided the winning margin in five of his team's eight victories.



Lopes



Lorick



Lyles







Mackey

Maples

Martin

He was at his best against his old Lions mates in Detroit, pumping a Colts' record four field goals over the crossbar to extend to nine his no-miss streak, another club mark. One of his efforts was a 52-yarder vs. Green Bay. He also unloaded many booming kickoffs during the campaign. A collegiate All-American, Martin was selected second by Cleveland for 1950. The Browns dealt him to Detroit in 1951 and there he remained until joining Denver's coaching staff in the A.F.L. in 1962. An aching kicking leg jarred his comeback hopes last summer. The Lions-to-Colts swap followed. Birthplace: Cleveland, Ohio. Born: April 8, 1924.

1	166		FIELD Atts.	GOALS Mode	Longest	a	
11	1950	(Cleve.)	0	0	0	27	
ロン	1951	(Det.)	0	0	0	100	
	1952	(Det.)	0	0	0	1/0/1	
/	1953	(Det.)	4	2	25	/ \	4
	1954	(Det.)	6	1	44	10	l (
/	1955	(Det.)	1	0	0	1,	
11 /	1956	(Det.)	10	4	48		
MI	1957	(Det.)	14	7	47		
0,/	1958	(Det.)	19	7	48		
/	1959	(Det.)	17	7	50		
	1960	(Det.)	24	13	52		
	1961	(Det.)	30	1.5	49		
	1963	(Bal.)	39	24	52		
	Totals		164	80	52		

In his third N.F.L. season Tom developed into the offensive threat the Colts thought he'd be when they drafted him first in 1961. An cutstanding split-T quarterback in college, he saw service behind Lenny Moore at left halfback during his first two pro campaigns. Last fall a combination of injuries to Moore and Raymond Berry dictated a revamping of the Colts' attack—with Matte winding up as the number one left half in 12 games. A clever and elusive ball-

carrier, who boasts of neither great speed nor power, he led the Colts in rushing—541 yards (4.1 ave.), pass receiving—48 catches for 466 yards, and kickoff returns—16 for 331 yards in 1963. He also racked up five touchdowns. Although he hasn't been called on to pass very often he can fire accurately on the run and must be defensed accordingly. A top athlete, he could excel in many different sports. Birthplace: Pittsburgh, Pa. Born: June 14, 1939.

		RUSHING		PA	SS REC.	KIC	COFF RET.	SCORING
	Att.	Yds. Gain	Ave.	No.	Yds. Gain	No.	Yds. Gain	Points
1961	13	54	4.2	1	8	2	50	0
1962	74	226	3.1	8	81	27	613	18
1963	133	541	4.1	48	466	16	331	30
Totals	220	821	3.7	57	555	45	994	48

JIM MAZUREK (61) Guard 6'3" 235 Syracuse

A three-year starter at Syracuse, when he saw most of his action at tackle, Jim was drafted sixth last December and is expected to make a pitch for an offensive guard post. He was regarded as a top-notch blocker in college, having sufficient speed to pull out of the line and lead the interference around the corners. He also turned in some solid linebacking at Syracuse. Hometown: Stamford, Conn. Born: January 26, 1943.

HERM McKEE (32) Fullback 6'3" 212 Washington State

This swift-stepping sprinter was drafted 20th by the Colts for 1962 before he'd played his first varsity game. As a sophomore just returned from Army duty he saw service as a halfback and flanker. That spring he ran 100 yards in 9.5. Last fall he injured his knee early in the campaign but recovered from a cartilage operation in time to play the final three games at fullback and show considerable promise at the position. Hometown: San Francisco, Calif. Born: November 24, 1938.



Matte



Mazurek



Miller







Nelson



Orr

FRED MILLER (76) Def. Tackle 6'3" 245 L.S.U.

Brought along slowly as a rookie in last summer's training camp, Fred started the final pre-season game, vs. Chicago, then saw late service in the league opener, vs. New York. The following week he was the number one left tackle and remained there, acquiring valuable pro experience and racking up rivals' attacks, until a muscle spasm in his back forced him to sit out the twelfth game, vs. Washington. Although he committed many typical rookie mistakes, he ranked among the Colts' leading tacklers, showing excellent pursuit in tracking down ballcarriers who'd broken past scrimmage. He's still learning how to beat the blockers and rush the passer. Strong and willing, he fits prominently in the Colts' future defensive plans. The former college captain and third team All-American was drafted seventh as a future by Baltimore in December, 1961. Birthplace: Homer, La. Born: August 8, 1940.

LENNY MOORE (24) Halfback 6'1" 190 Penn State

The past season was something of a nightmare to Lenny. After skipping three pre-season games with damaged ribs, he returned for the league opener only to be benched by an emergency appendectomy two days before the kickoff. When he came back for the third game it was at the unfamiliar left end spot, where he held forth for five games while Raymond Berry was mending. Shifted back to left half, Moore sparkled vs. Chicago, rushing for 72 yards, including a 25-yard TD tear. The following week, vs. Detroit, he sustained the head injury that shelved him for the remainder of the campaign. Fit and ready for action in 1964, he figures to regain his old form whether at left halfback or on the flank, His 78 goal line crossings as a pro represent a Colts record—as does his combined total of 8,525 yards rushing and receiving. A record-breaking ballcarrier in college, he was Baltimore's first draft pick in 1956. He's lost precious little of the blazing speed and dazzling elusiveness that have made him one of football's most feared offensive weapons. Birthplace: Reading, Pa. Born: November 25, 1933.

		RUSHING		PAS	S REC.	KICKO	FF RET. SC	ORING
	Att.	Yds. Gain	Ave.	No.	Yds. Gain	No.	Yds. Gain	Points
1956	86	649	7.5	11	102	10	129	54
1957	98	488	5.0	40	687	0	92	66
1958	82	598	7.3	50	938	4	91	84
1959	92	422	4.6	47	846	0	0	48
1960	91	374	4.1	45	936	1	23	78
1961	92	648	7.0 .	49	728	0	0	90
1963	27	136	5.0	21	288	0	0	24
Totals	674	3,785	5.6	281	4,740	15	335	468
	PRO B	OWL 1956-	-58-59-6	50-61-62	ALL-PRO	-1958	-59-60-61	

#### ANDY NELSON (80) Def. Back 6'1" 180 Memphis State

A pulled hamstring muscle caused old Bones to miss most of his training period last summer. In fact, he played in only the preseason finale, vs. Chicago, before starting the league campaign. Misfortune struck again later, however, as a bruised kidney forced him out of most of the last four games. While in action he was his usual effective self, making the key tackles and swiping three enemy aerials to raise his team record total to 32 interceptions for seven pro seasons. His most timely 1964 theft was turned in at Detroit's expense, as he sped 26 yards to score with the "hot" pigskin and give the Colts a 25-21 victory. A one-time standout college quarterback, Andy was drafted 11th for 1957 and has been the number one left safetyman since first reporting to the Colts' training camp, Birthplace: Athens, Ala. Born: May 27, 1933.

I	NTERCEPTIC	ONS	
	No.	Yds. Gain	
1957	5	29	
1958	8	199	
1959	6	33	
1960	6	47	
1961	0	0	
1962	4	20	
1963	3	37	
Totals	32	365	
PRO BOWL-	-1960: ALL-	PRO-1959	

JIMMY ORR (28) Flanker 5'11" 175 Georgia

Despite a twisted knee that kept him in drydock for three early season contests slippery Jimmy managed to con and fake his way into the open for 41 receptions for 708 yards and five touchdowns. The sure-handed flanker has been a vital part of the Baltimore offense since coming from Pittsburgh in 1961 in the trade that sent Buzz Nutter and the late Gene Lipscomb to the Steelers. So lightly had he been regarded in college, due to his lack of size, that he

wasn't drafted by Los Angeles until the 22nd round. The Rams shipped him to Pittsburgh before the start of the league season and he promptly earned "rookie of the year" honors. He's a master of the spectacular catch and has a knack for producing them when they mean the most. Minus flashy speed, his phantom-like moves enable him to edge behind the deep defenders for the long knockout pitches. Birthplace: Seneca, S.C. Born: October 4, 1935.

	PAS	S REC.	SCORING
	No.	Yds. Gain	Points
1958 (Pgh.)	33	910	42
1959 (Pgh.)	35	604	30
1960 (Pgh.)	29	541	24
1961 (Bal.)	18	357	24
1962 (Bal.)	55	974	66
1963 (Bal.)	41	708	30
Totals	211	4,094	216
	PRO BO	WL-1959	

#### R. C. OWENS (27) End 6'3" 195 College of Idoho

Disaster tapped R. C. early last year, as a weird wind-caused auto accident interrupted his cross-country trip to training camp. The various injuries that he suffered—notably to his ribs and head—delayed his 1963 grid debut until deep in the league season. The conditioning process was slow and when he did return he was used only sparingly, snaring one pass for seven yards. The Colts had signed him as a free agent in 1962 after he'd starred as a pass receiver for five years with San Francisco. The 49ers had selected him 14th as a future in 1956. Birthplace: Santa Monica, Calif. Born: November 12, 1934.

	PA:	SS. REC.	SCORING
	No.	Yds. Gain	Points
1957 (S.F.)	27	395	30
1958 (S.F.)	40	620	6
1959 (S.F.)	17	347	18
1960 (S.F.)	37	532	36
1961 (S.F.)	55	1,032	30
1962 (Bal.)	25	307	12
1963 (Bal.)	1	7	ō
***************************************	202	3,240	132

#### JOHN PAGLIO (85) Def. End 6'2" 235 Syrocuse

A guard and tackle in college, John was a number eleven draft choice and is expected to vie for a defensive end berth with the Colts. Aggressiveness has been his strong trait at any position he's played. Perhaps his most outstanding effort at Syracuse was turned in against Oregon State last season, as he put a relentless rush on the enemy passer and provided air-tight blocking protection for his own quarterback from an offensive tackle slot. He's also a pretty fair placekicker, both for accuracy and distance. Hometown: South Euclid, Ohio, Born: August 27, 1942.

CHARLIE PARKER (64) Guard 6'1" 232 So. Miss.

Blocking is Charlie's forte, although scouts regarded him as a solid all-around lineman. Actually, he was a tackle in college but the Colts, who selected him on the 13th round, have him pegged for guard duty. His lateral movement and hitting ability have been termed excellent and he displayed steady improvement throughout his college career. He's played at a weight of 244 pounds in past games and could get back up to that size without hurting his effectiveness. Hometown: Chickasaw, Ala, Born: June 19, 1941.

JIM PARKER (77) Guard 6'3" 275 Ohio State

After five years as a N.F.L. tackle, the last four as an All-Pro selection, Jumbo Jim was switched to guard midway through the 1962 season and remained there all of last fall. The quality of his magnificent line play hasn't suffered in the least from the change and All-Pro laurels were bestowed upon him after each of the past two seasons—and last autumn it was exclusively as a guard. Now he is firmly established in the latter position and he'll be striving for All-Pro and Pro Bowl recognition for the seventh consecutive year in 1964. Not only does Parker remain a superb pass protector -taking on the opposition's onrushing tackles and even working on the defensive ends occasionally, when such an assignment switch is beneficial-but he's also demonstrated that he can pull out of the line and haul his massive frame around the flanks ahead of his ballcarrier. As an added distinction he returned his first pro kickoff last season for 15 yards before fumbling—under frigid conditions. The former Outland Trophy recipient and college All-American was Balti-



Owens



Paglio



J. Parker

more's first draft choice for 1957. Birthplace: Macon, Ga. Born: April 3, 1934.

PRO BOWL-1958-59-60-61-62-63: ALL-PRO-1958-59-60-61-62-63

# BILL PELLINGTON (36) Linebacker 6'2" 238 Rutgers

Relieved of the added coaching responsibility that he had a year ago, Bill is primed for a sharp effort on the field in 1964. At that time he assisted with the defensive secondary. This year he will be free to devote all of his energy to playing what could be his final season. While football still comes first with the stiff-socking middle linebacker, he has a thriving restaurant in the Baltimore area that may soon require his full attention. Long a familiar figure on the Colts' left corner, he was shifted inside early in the 1961 campaign and he's continued to thwart enemy advances from that post. For many years he's been regarded as one of the roughest and most ornery of the league's defenders. And while he's always been appreciated in Baltimore he's never really received the league recognition that was due him. He was signed by the Colts as a free agent in 1953 after he'd been released by Cleveland. Birthplace: Paterson, N.J. Born: September 25, 1927.

	INTERCEPTION	ONS	
	No.	Yds. Ret.	
1953	2	22	
1954	0	0	
1955	2	17	
1956	1	4	
1957	******	-	
1958	4	44	
1959	4	99	
1960	1	4	
1961	3	9	
1962	2	29	
1963	0	0	
Totals	19	228	

# NEAL PETTIES (84) End 6'2" 198 San Diego State

This fleet pass receiver was a long distance specialist in college, averaging 21.1 yards for each of his team-leading 22 catches last season. He also counted five touchdowns. Neal's as quick as he is fast and has that knack for maneuvering into the open in a flash. And once he clutches the ball he's difficult to overtake. The Colts plucked him as a future on the 14th round in 1963 and he attained second team Little All-American recognition as a senior. It's possible that he could also get a pro test as a defensive back if the need is







Petties



Preas

greater there than at end. Birthplace: San Diego, Calif. Born: September 16, 1940.

GEORGE PREAS (60) Tackle 6'2" 250 V.P.I.

Two years ago it was felt that George might have lost some of his sharp blocking ability when he struggled through an early season slump. An injury to another offensive lineman, however, resulted in the rugged Virginian's return to the first string and he's remained on the job ever since. In 1963 he carried over a fine finish from the previous year and certainly indicated that he hadn't lost his touch. Th former All Southern Conference lineman was drafted fifth by Baltimore in 1955. An ironman type, he started every game for four years at Virginia Tech. Upon reporting to the Colts he was tested at offensive guard and defensive end before settling at offensive tackle. A redoubtable pass protector, he's also been one of the league's most effective downfield blockers. The Colts are counting on him to retain his '63 form this fall. Birthplace: Roanoke, Va. Born: June 25, 1933.

DICK QUAST (63) Linebacker 6'2" 238 Memphis State

A 16th round pick as a future in 1963, Dick developed into a standout lineman on one of the South's strongest teams last autumn. He's tough and eager, bearing down all the way in every game. Regarded as something of a self-made player, he had to work harder than most college gridders to become good enough to earn a starting role at a big-time football school. The Colts have slated him for a shot at a linebacking assignment. Hometown: Chicago, Ill. Born: May 17, 1941.

WILLIE RICHARDSON (87) Flanker 6'2" 198 Jackson State

In 1963 Willie the rookie learned many things that should prove most beneficial to him this season. He was given a lot of pre-season work after reporting from the All-Star game last summer but the bulk of his league action was limited to three contests in which he started in place of the ciling Jimmy Orr. Statistically, the freshman flanker

caught 17 passes for 204 yards and also returned five punts for 43 yards and one kickoff for 16 yards. Once accustomed to the propass routes he could develop into a top-flight receiver. He figures to see increasing action in 1964. A former Little All-American pick, he possesses the size, speed and hands to do the job as a catcher. He also has a flair for the spectacular play. In college he set at N.A.I.A. mark by gaining 1,229 air yards in 1960. So highly was he regarded in Jackson that the city's mayor proclaimed January 14, 1963 as "Willie Richardson Day". Birthplace: Clarksdale, Miss. Born: November 17, 1939.

ALEX SANDUSKY (68) Guard 6'3" 242 Clarion
Since 1954 Alex has been carrying out his offensive assignments in exemplary fashion. He's been the Colts' unheralded right guard since they stationed him there after a brief trial as a defensive end. Actually, he'd been a pass-catching wingman in college. Despite occasional leg and shoulder miseries in recent years the durable Lithuanian seldom misses a minute's action. Last year he also served as the club's number two center. He's generally at his best as a blocker when engaging the league's toughest tackles. Intensely proud of his pro performances, Sandusky sets a fine example for rookie aspirants to N.F.L. jobs. The Colts drafted him 16th in 1954. Birthplace: McKees Rocks, Pa. Born: August 17, 1932.

In this his third pro campaign Bill could break into the regular lineup. Thus far he's seen only brief service as a spare corner line-backer and two years ago as a reserve defensive end. He certainly doesn't lack the desire and drive to become a number one line-backer, nor is he short on all-around ability. In fact, he might be as mean and ornery as any linebacker in the league. But he's still short on the savvy and know-how that are so important to the pro's success. He desperately needs experience at the position and he's likely to get plenty before this summer's pre-season schedule has



Quast



Richardson



Sandusky

been completed. A defensive stalwart in college, he was Baltimore's second draft choice. Birthplace: Unionville, Pa. Born: November 19, 1940.

## DON SHINNICK (66) Linebacker 6'0" 235 U.C.L.A.

As unpredictable as ever, Don could kill an enemy threat with an alert interception or he could make the wrong move and be victimized for the pass that keeps the foes' advance rolling. Regardless of where he should or should not be in the Colts' secondary defense, the fact remains that his two 1963 interceptions jacked his seven-year pro career total to 26. It's unlikely that any currently active linebacker surpasses this output. A steady tackler, he's also a most effective blitzer. An all-purpose performer in college, he was selected second for 1957. As a Baltimore linebacker he's played the middle as well as the right corner. A chatterer and go-go guy, he helps to keep his mates on their toes in both practice and game action. Birthplace: Kansas City, Mo. Born: May 15, 1935.

	INTERCEPTIO	ONS
	No.	Yds. Gain
1957	2	31
1958	3	23
1959	7	70
1960	5	40
1961	2	1.5
1962	5	16
1963	2	20
Totals	26	215

## LOREN SOFT (21) Def. Back 6'0" 190 E. Montana St.

The Colts were touted on Loren by Ken Karr, his former coach at Eastern Montana State who is now serving as a Wake Forest assistant. Impressed by movies of the fleet end in action, the Colts wasted no time in signing him as a free agent last spring. A standout receiver and tackler in college, he'll be vieing for a defensive backfield berth with Baltimore. Hometown: Billings, Montana. Born April 23, 1942.

## WALTER STETS (42) Def. Back 5'11" 195 E. Okla. J.C.

A native Pennsylvanian, Walt returned to his home state to play last season with the Harrisburg (Pa.) Capitols of the professional Atlantic Coast Football League. He had ventured into the Southwest to play his college ball. A fast, sure-tackling defender, he excelled at both safety and defensive halfback and also returned punts and kickoffs at Harrisburg, where a couple of the coaches that he im-







Shinnick



Stonebreaker

pressed were ex-Colts Art DeCarlo and Carl Taseff. The Colts will likely test this free agent signee at safety. Hometown: Wilkes-Barre, Pa. Born: December 6, 1941.

# STEVE STONEBREAKER (31) Linebacker 6'3" 222 Detroit

Acquired from the Minnesota Vikings last spring in a trade for guard Palmer Pyle, Steve could prove a valuable utilityman for the Colts this fall, being capable of playing either tight end offensively or linebacker. After catching 12 passes for 227 yards and a touchdown as a pro rookie in 1962, he was a frequent starter as a corner linebacker last season. Tough and aggressive, he's a good guy to have on your side in any battle, regardless of position. Stoney started 25 straight games for Detroit U, after returning from two years with the Army in Europe. In his last two collegiate campaigns he snared 48 aerials for 855 yards and four scores, earning All-Catholic All-American honors both years. The Vikings had drafted him 12th as a future in 1961. Birthplace: Moline, Ill. Born: October 28, 1937.

## KEN SUGARMAN (62) Def. Tackle 6'3" 250 Whitworth

This unhearlded muscleman from the far Northwest could turn out to be a real challenger for a starting job on the Colts' defensive wall. A weight-lifter and prodigious shot-putter on the Whitworth track team, he's an imposing physical specimen who quite possibly hasn't found it necessary to utilize his full strength in his grid combat to date. Although he was particularly effective as an offensive tackle in college the Colts plan to utilize him on the defense. He could increase his weight to 265 pounds without handicapping his mobility. The Colts drafted him on the seventh round last December. Hometown: Seaview, Wash. Born: June 16, 1942.

DAN SULLIVAN (71) Guard 6'3" 250 Boston College
After two years of buffeting between guard and tackle on the
offensive forward wall, Dan may have found his niche at the former
position. Although he was dropped from the roster for a time last

season he was back on the squad for the successful stretch run, getting in most of his licks on the punt and kickoff platoons. A solid hitter at all times, Sully still has the potential to blossom into a regular on the attacking front line. His college line coach was ex-Colts guard Art Spinney. As usual, he'll be going all out to crack that starting unit this fall. He was Baltimore's third draft pick. Birthplace: Boston, Mass. Born: September 1, 1939.

## DICK SZYMANSKI (52) Center 6'3" 235 Notre Dame

Last year Dick had some blocking assignments changed and he had to make drastic adjustments in his play. Instead of sticking up in the protective pocket he dropped back to pick up enemy blitzers and any pass-rushers who slipped past the front wall. He responded admirably and this fall he should be as effective a blocker as he ever was. An outstanding center as a rookie in 1955, he played in the Pro Bowl game that year. An Army hitch then took him out of N.F.L. competition until midway through the 1957 season—at which time he moved to linebacker and remained there until 1961 when he succeeded the traded Buzz Nutter at the pivot post. A ruptured spleen cut his college career several contests short but the Colts still made him their number two draft choice. Birthplace: Toledo, Ohio. Born: October 7, 1932.

## PRO BOWL-1955-62

## DON THOMPSON (83) Def. End. 6'41/2" 240 Richmond

Tall, dark and handsome and a pretty good football player, Don could operate on a more regular basis this fall after two years of fill-in duty behind starting ends Gino Marchetti and Ordell Braase. He's gained weight and strength since first being signed as a free agent in 1962. A broken arm shelved him for most of his freshman campaign and he spent much of last year working on the punt and kickoff platoons. He'd also been plagued by injuries throughout his college career—undergoing a knee operation in 1961. Rangy and strong, he has the necessary physical qualifications to develop



Sugarman



Sullivan



Szymanski







Tyler



Unitas

into a solid defensive terminal with experience. Birthplace: Danville, Va. Born: October 7, 1939.

## SCOTT TYLER (29) Def. Back 5'101/2" 182 Miami (0.)

The Colts had to wait two years before they could sign Scott after drafting him 11th as a future in December, 1961. A track sprinter who has negotiated 100 yards in 9.4 and the 220 low hurdles in 22.5, he also knows how to maneuver on the gridiron. Last season, although hampered by a groin injury, he was a 60-minute performer, playing halfback both offensively and defensively and including a 92-yard TD gallop vs. Marshall among his accomplishments. Acknowledged to be a strong tackler, he's also a fine receiver, can punt and can really tear when returning kickoffs and punts. Hometown: Cincinnati, Ohio. Born: December 5, 1939.

# JOHN UNITAS (19) Quarterback 6'1" 194 Louisville

After a somewhat uncertain 1963 start, while several of his regular receivers underwent various repairs and the fullbacks were being juggled, John hit his stride, leading the Colts to wins in five of their last six games while completing 113 of 177 gerials (63.8%) for 1,883 yards and 13 touchdowns. It is on this scorching note that the blond burrhead enters the 1964 campaign. With a full complement of receivers and running backs at his disposal he could surpass his 1958-59 performances, when he directed the Colts to consecutive world championships. He's physically sound, thoroughly familiar with his targets and highly confident of both his and his teammates' ability. The short shots and the long bombs are being unleashed with precision and accuracy and his play-calling is sharp. As a runner he's still no Jim Brown but he's improving and don't be surprised to find him downfield as a blocker after unloading the ball. Last fall he established his second N.F.L. record by completing 237 passes—the other mark being his 47-game streak of tossing for TDs. His eight-year pro log now shows connections on 1,489 of 2,726 throws (54.6%) for 21,491 yards and 168 scores, all Colts records. In addition, he was named the "most valuable player" in both of the title encounters in which he participated and was accorded the same honor last January for the third time in seven Pro Bowl appearances. The standard-shattering Louisville QB was drafted ninth by Pittsburgh in 1955, played a season of semi-pro ball following his release and signed as a free agent with Baltimore in 1956. Birthplace: Pittsburgh, Pa. Born: May 7, 1933.

		RUSHING	,			PASSING	,		
	Att.	Yds. Gn.	Ave.	ÁĦ.	Comp.	Pct.	Yds. Gn.	Int.	TD:
1956	28	155	5.5	198	110	55 6	1,598	10	9
1957	42	171	4.1	301	172	57.1	2,550	17	24
1958	33	139	4.2	263	136	51 7	2,007	7	19
1959	29	145	5 0	367	193	52 6	2,899	14	32
1960	36	195	5.4	378	190	50 3	3,099	24	25
1961	54	190	3 5	420	229	54.5	2,990	24	16
1962	50	137	27	389	222	57.1	2,967	23	23
1963	47	224	4.8	410	237	57.8	3,481	12	20
Totals	319	1,356	4.3	2,726	1,489	54.6	21,491	131	168

# BILL VENTURA (79) Def. Tackle 6'5" 253 Richmond

A broken leg in an Atlanta pre-season outing sidetracked brawny Bill's bid for a regular berth on the Colts' defensive wall as a rookie last summer. Forced to sit out the entire campaign, he's trying it again this year still without the benefit of league experience. He's grown some and he's lost none of his enthusiasm, so he could make his presence felt in the free-for-all that looms for defensive line jobs. The former Southern Conference indoor shotput champion played no high school football and never earned a varsity grid letter until his junior year in college. The Colts drafted him on the fifth round. Hometown: Garfield, N.J. Born: October 5, 1940.

# BOB VOGEL (72) Tackle 6'5" 250 Ohio State

This bespectacled blond was inserted at offensive left tackle immediately after checking in from the College All-Stars camp and he remained at the station as a starter throughout his rookie season. He made characteristic yearling mistakes, but he didn't repeat them and he learned quickly. Colliding with some of football's toughest and strongest defensive ends, Bob emerged unscathed and with faith that he could do the job. The importance of his pass protecting cannot be underestimated in John Unitas' return to sharpshooting form. After earning 13 letters in four sports at Massillon (Ohio) High School, where he was an All-American schoolboy end, Vogel won second team All-American recognition as a college senior. He then went on to play in the East-West game and Hula Bowl after being

# COLTS' 1964 PRE-CAMP ROSTER

Y		0	4	1	W	NF.	How		
No.	у. Мате	ros.	Age	ngr.	wgr.	regr	Acquired	abarro	Residence
82	Berry, Raymond	<b>L</b>	31	6-2	187	10	2054	S.M.U.	Baltimore, Md.
A O	Boyd, Bob	08	26	5-101/2	190	40	1060	Oklahoma	Baltimore, Md.
81	Braase, Ordell	DE	32	6-4	242	00	14:54	South Dakota	Baltimore, Md.
55	Burkett, Jackie	18	27	6-4	228	4	1-59	Auburn	Baltimore, Md.
44	Carson, Kern	HB	23	6-1	205	-	17.73	San Diego State	San Diego, Calif.
15	Cuozzo, Gary	90	23	6-1	195	2	FA-'63	Virginia	Glen Ridge, N. J.
51	Davis, Ted	18	22	6-1	225	_	4.'64	Georgia Tech	Memphis, Tenn.
78	Diehl, John	TO	28	6-7	275	4	7.'58	Virginia	Baltimore, Md.
35	Gaiters, Bob	FB.	26	5.101/2	210	m	FA-'64	New Mexico St.	Santa Ana, Calif.
73	Gilburg, Tom	T.P	25	6-5	245	4	261	Syracuse	Lancaster, Pa.
23	Haines, Richie	FL	24	0-9	205	_	FA-'64	Villanova	Moorestown, N. J.
26	Harris, Wendell	90	23	5-11	185	m	1762	L.S.U.	Natchitoches, La.
25	Hawkins, Alex	ш	27	6-1	186	9	FrG.Bay	South Carolina	Manning, S. C.
30	Haymond, Alvin	90	22	0-9	190	pon	18-'64	Southern U.	New Orleans, La.
45	Hill, Jerry	FB	24	5-11	210	m	3-761	Wyoming	Pine, Colo.
67	Jessup, John	81	24	6.2	225	-	FA-'64	Baylor	Fort Worth, Texas
20	Logon, Jerry	DB	23	6-1	185	2	4-'63	W. Texas State	Graham, Texas
37	Lopes, Roger	FB	21	5.11	215	_	16.'64	Michigan State	Honolutu
33	Lorick, Tony	F	23	6-1	215	-	264	Arizona State	Baltimore, Md.
43	Lyles, Lenny	DB	28	6.2	202	7	FrS.F.	Louisville	Louisville, Ky.
80	Mackey, John	•	22	6-2	217	2	2.'63	Syracuse	Baltimore, Md.
53	Maples, Jim	697	23	6-4	225	2	1263	Baylor	Fort Worth, Texas
47	Martin, Jim	×	40	6-2	238	14	FrDet.	Notre Dame	Anaheim, Calif.
4	Matte, Tom	HB	25	0-9	205	4	1.617	Ohio State	Glen Arm, Md.
61	Mazurek, Jim	5	21	6-3	235	(perc)	6-64	Syracuse	Stamford, Conn.
32	McKee, Herm	FB	25	6-3	212	-	2062	Washington St.	San Francisco, Calif.
76	Miller, Fred	DI	24	6-3	245	2	762	L.S.U.	Marksville, La.
24	Moore, lenny	HB	30	6-1	190	0	1.36	Penn State	Baltimore, Md.
80	Nelson, Andy	80°	31	6 1	180	00	11.57	Memphis State	Lutherville, Md.
		-						1	

Atlanta, Ga.	Belmont, Calif.	South Euclid, Ohio	Chickasaw, Ala.	Baltimore, Md.	Timonium, Md.	San Diego, Calif.	Roanoke, Va.	Chicago, III.	Dallas, Texas	Greenville, Miss.	Annapolis, Md.	Baltimore, Md.	Towson, Md.	Morgan City, La.	Billings, Mont.	Wilkes-Barre, Pa.	Detroit, Mich.	Seaview, Wash.	Cambridge, Mass,	Toledo, Ohio	Baltimore Md.	Chillicothe, Mo.	Cincinnati, Ohio	Lutherville, Md.	Richmond, Va.	Columbus, Ohio	North Olmsted, Ohio	Baltimore, Md.	Hueytown, Ala.	Hattiesburg, Miss.	St. Louis, Mo.
Georgia	Coll. of Idaho	Syracuse	S. Mississippi	Ohio State	Rutgers	San Diego State	V.P.I.	Memphis State	S.M.U.	Jackson State	Clarion	Penn State	U.C.L.A.	Arkansas	E. Montana St.	E. Okla. J.C.	Detroit	Whitworth	Boston College	Notre Dame	Richmond	Missouri	Miami (Ohio)	Louisville	Richmon'd	Ohio State	Purdue	S.M.U.	Alabama	Indiana	Evansville
FrPgh.	FA-'62	11.'64	13.64	155	FA. '53	14-'63	555	16-'63	FrDal.	7-'63	16-54	262	257	FrPgh.	FA. 64	FA-'64	FrMinn.	7.64	362	2-'55	FA-'62	964	1162	FA-'56	563	1-,63	962	360	2A-'63	164	FA-64
7	00	_	-	00	12	-	10	-	m	2	11	m	00	7	per	_	3	proc	3	٥	n		-	0	-	2	-	5	2	-	_
175	195	235	232	275	238	198	250	238	260	198	242	225	235	240	190	195	222	250	250	235	240	190	182	194	253	250	218	190	218	195	230
5-11	6-3	6-2	6-1	6.3	6-2	6-2	6.2	6-2	6-5	6-2	6-3	4.9	0-9	6-4	0.9	5-11	6-3	6-3	6-3	6-3	6-41/2	5-11	5-101/2	6-1	6-5	6-5	5-11	0.9	6-2	0.9	6-5
28	29	22	23	30	36	23	31	23	24	24	32	23	29	29	22	22	26	22	25	31	24	21	24	3	23	22	24	26	22	22	24
14	1	DE	9	0	100	ш	-	18.G	TO	14	0	18 ····································	18	TO	DB	08	81	TO	-	0	30	DB	DB	08	DT	_	F	DB	<b>u</b>	DB	T.P
Orr, Jimmy	Owens, R. C.	Paglio, John	Parker, Charlie	Parker, Jim	Pellington, Bill	Petties, Neal	Preas, George	Quast, Dick	Reese, Guy	Richardson, Willie	Sandusky, Alex	Saul, Bill	Shinnick, Don	Smith, Billy Ray	Soft, Loren	Stets, Walt	Stonebreaker, Steve	Sugarman, Ken	Sullivan, Dan	Szymonski, Dick	Thompson, Don	Turner, Vince	Tyler, Scott	Unitas, John	Ventura, Bill	Vogel, Bob	Walker, Roy	Welch, Jim	Wilson, Butch	Woodson, Mary	. Zausch, Charlie
28	27	85	164	177	36	184	09	63	75	187	68	150	99	74	21	42	33	62	1	52	83	49	129	19	79	72	34	46	86	40	65

<sup>\*</sup> Age as of September 15, 1964.

tabbed as the Colts' number one draft pick. Birthplace: Columbus, Ohio. Born: September 23, 1941.

ROY WALKER (34) Fullback 5'11" 218 Purdue

This will be Roy's second trial with the Colts. Last summer he withdrew from training camp after showing impressively in two scrimmages, including the annual Intra-Squad game. While not a break-away threat, the blond line-batterer thumps with considerable power and he blocks with gusto. A reckless type, he's as likely to steam over a tackler as he is to try to evade him. He paced Purdue's rushers two years in a row, carrying 97 times for 427 yards (4.4 ave.) as a senior, after he'd been drafted ninth as a future in December, 1961. Hometown: North Olmsted, Ohio. Born: September 21, 1939.

JIM WELCH (46) Def. Back 6'0" 190 S.M.U.

In 1963 Jimmy accelerated his pace considerably, learned more about his duties and the opposition and now ranks as a solid member of the Colts' secondary defense. From his right safety position he led the team with four interceptions last fall and he also recovered a couple of fumbles. A hard smacking, aggressive tackler, he also managed to get a better jump on enemy passes in his second full season as a defender. The former college fullback has deceptive speed which enabled him to nab several end zone bound rivals from far behind. Still rating as his most spectacular individual exploit is a 60-yard scoring jaunt from a fake punt in Los Angeles in 1961. Baltimore drafted him third in 1960. Birthplace: Anson, Texas. Born: March 17, 1938.

		RUSHING		KICK	OFF RET.	INTER	CEPTIONS
	Att.	Yds. Gain	Ave.	No.	Yds. Gain	No.	Yds. Ret
1960	5	23	4.6	4	80	0	0
1961	1	60	60.0	5	146	0	0
1962	0	0	0.0	0	0	1	30
1963	0	0	0.0	0	0	4	49
Totals	6	83	13.8	9	226	5	79



Ventura



Vogel



Walker







Wilson



Woodson

BUTCH WILSON (86) End 6'2" 218 Alabama

The Colts' second draft pick for 1963, Butch fell victim to heavy competition for a tight end job and was released. Before the campaign was completed, however, he was back in action, seeing service chiefly on the punt and kickoff units. This year, though, with the retirement of veteran Dick Bielski the former Alabama halfback will have a much better chance of sticking as a terminal. The changeover from college back to pro end has had its complications but with work he figures to make the adjustment. As a 'Bama senior he was named the ''best blocking back'' in the Southeastern Conference, and played in the Orange and Senior Bowls. Birthplace: Birmingham, Ala. Born: September 18, 1941.

MARV WOODSON (48) Def. Back 6'0" 195 Indiana

In his junior year at Indiana Marv led his team with 540 yards rushing, 15 pass receptions for 200 yards and a school record 418 yards for 16 kickoff returns. Colts scouts witnessed his 92-yard interception return to tumble Purdue, 12-7. Last fall he was a pre-season choice for All-Big Ten and All-American honors. A knee injury suffered in the season's third game, however, sidelined him for the rest of the year after he'd rushed for 131 yards and intercepted a pass. All who've seen him play have tagged this number one draft pick a "can't miss" prospect. He's a better than average punter and placekicker. The powerful Mississippian could go either way at halfback but the Colts may need him more on the defense. He's one of eleven children. Birthplace: Hattiesburg, Miss. Born: Sept. 19, 1941.



## and ...

## BILLY RAY SMITH (74) Def. Tackle 6'4" 240 Arkansas



After a year's retirement from the gridiron Billy Ray has indicated that he'd welcome a return to the football battlefield on which he starred for six seasons before deciding in 1963 to devote full time to his lighterage business off the Louisiana Gulf Coast. There's no doubt that the fierce-charging ex-Golden Gloves and collegiate boxer should inject vital punch into the

Colt's defensive forward wall. He came to Baltimore in 1961 from Pittsburgh in a trade for defensive halfback Jackie Simpson and promptly established himself as a strong pass-rusher from a tackle post. His renewed efforts could give the colts a lift where they need it most. Billy Ray, who last played for Baltimore in 1962, compensates for any lack of size with his fire and quickness. Los Angeles had originally drafted him third in 1956. The Rams traded him to the Steelers two years later and he quuickly developed into an outstanding defensive end. Upon his arrival in Baltimore he was switched to tackle—but he could still operate at either position. Birthplace: Augusta, Ark. Born: January 27, 1935.

## VINCE TURNER (49) Def. Back 5'11" 190 Missouri

A late entry in the Colts' defensive halfback derby, Vince had earlier indicated he would attend medical school instead of taking a crack at pro football. The Colts' ninth draft pick last December, he's reporting with a solid background in secondary defensive play, having specialized in the job at Missouri. A hard, sure tackler, he's fast, reacts quickly and covers a lot of ground. He also played some college basketball. Hometown: Chillicothe, Mo. Born: December 31, 1942.

## CHARLIE ZAUSCH (65) Def. Tackle 6'5" 230 Evansville

A free agent addition to the Colts' defensive line candidates, Charlie received an excellent grading from pro scouts who watched him in action last fall. Tough and agile, he diagnoses plays quickly and has the necessary desire to play the game. The Colts will also observe him closely as a punter, since he was a standout booter in college. Hometown: St. Louis, Mo. Born: April 20, 1940.

# National Football League Directory

Commissioner: Pete Rozelle

Address: One Rockefeller Plaza, New York 20, N. Y. Publicity: Jim Kensil

Phone: JUdson 2-5265

#### Western Conference BALTIMORE COLTS

Address: 2023 N. Charles Street, Baltimore 18,

Maryland Phone: HOpkins 7-8080 Head Coach: Don Shula Publicity: Harry Hulmes Home Field: Memorial Stadium

Colors: Royal Blue, White and Silver

#### CHICAGO BEARS

Address: 173 W. Madison St., Chicago 2, Illinois Phone: DEarborn 2-5400

Head Coach: George S. Halas Publicity: Dan Desmond Home Field: Wrigley Field

Colors: Burnt Orange, Navy Blue and White

#### DETROIT LIONS

Address: 1401 Michigan Avenue, Detroit 16, Michigan

Phone: WOodward 5-6644 Head Coach: George Wilson Publicity: Bud Erickson Home Field: Tiger Stadium Colors: Honolulu Blue and Silver

#### **GREEN BAY PACKERS**

Address: City Stadium, Green Bay, Wisconsin Phone: HEmlock 2-4873 Head Coach: Vince Lombardi

Publicity: Tom Miller

Home Fields: Milwaukee County Stadium, City Stadium, Green Bay

Colors: Navy Blue, Green and Gold

#### LOS ANGELES RAMS

Address: 7813 Beverly Blvd., Los Angeles 36, California

Phone: WEbater 3-8291 Head Coach: Harland Syare Publicity: Jack Teele Home Field: Los Angeles Coliseum

Colors: Royal Blue, Gold and White

#### MINNESOTA VIKINGS

Address: 78th and Penn, Bloomington 20, Minnesota

Phone: 866-3601 Head Coach: Norm Van Brocklin Publicity: John Thompson Home Field: Metropolitan Stadium

Colors: Purple, White and Gold

#### SAN FRANCISCO 49ers

Address: 1255 Post Street, San Francisco, Calif. Phone: PRospect 1-1149

Head Coach: Jack Christiansen Publicity: Art Johnson Home Field: Kexar Stadium Colors: Cardinal and Gold

### Eastern Conference CLEVELAND BROWNS

Address: Cleveland Stadium, Tower B, Cleveland 14, Ohio

Phone: TOwer 1-3400 Head Coach: Blanton Collier Publicity: Nate Wallack

Home Field: Cleveland Municipal Stadium Colors: Seal Brown, Orange Trim and White with Silver

## DALLAS COWBOYS

Address: 5738 N. Central Expressway, Dallas 6,

Texas Phone: TAylor 6 6100 Head Coach: Tom Landry Publicity: Larry Karl Home Field: Cotton Bowl Colors: Royal Blue and White

#### **NEW YORK GIANTS**

Address: Room 1670, Coliseum Tower, 10 Columbus Circle, N. Y. 19, N. Y. Phone: JUdson 2-7272 Head Coach: Al Sherman Publicity: Don Smith Home Field: Yankee Stadium Colors: Red, White and Blue

#### PHILADELPHIA EAGLES

Address: 30th and Market Streets. Philadelphia, Pennsylvania Phone: EVergreen 2-5000 Head Coach: Joe Kuharich Publicity: Ed Hogan Home Field: Franklin Field Colors: Kelly Green and White

#### PITTSBURGH STEELERS

Address: 139 Sixth Street, Pittsburgh 23, Pa. Phone: EXpress 1-1200
Head Coach: Buddy Parker
Publicity: Ed Kiely
Home Field: Pitt Stadium
Colors: Gold and Black

#### ST. LOUIS FOOTBALL CARDINALS

Address: 5100 Oakland Avenue, St. Louis 10, Missouri Phone: JEfferson 1-6400

Head Coach: Wally Lemm Publicity: Joe Pollack Home Field: Busch Stadium Cotors: Cardinal Red and White

#### WASHINGTON REDSKINS

Address: 9th and H Streets, N. W.,

Wasington 1, D. C. Phone: District 7-6140 Head Coach: Bill McPeak

Publicity: Joe Blair Home Field: The District of Columbia Stadium

Colors: Burgundy and Gold

# 1963 - COLTS' STATISTICS - 1963

SCORING								
			TDs	Ex. Pts	•	Field Goo	ls	Total Pts
	****************		0	32–35		*24-39		104
John Mackey Jerry Hill	7		7	0		0		42
		*******	6	0		0		36
Jimmy Orr			5	0		0		30
Tom Matte			5	0		0		30
Lenny Moore			4	0		0		24
Raymond Berry .			3	0		0		18
Gino Marchetti			1	0		0		6
Bobby Boyd			1	0		0		6
Andy Nelson		-	1 /	0		0		6
J. W. Lockett		- delicon	1 0	0	1	0		6
Lenny Lyles			1 maria	0		0		6
Jim Colvin	1111100040000000000	minimize of	0	0		0		2 s
Totals	09000 57**** >5640 57***	P*20105000000	35	32-35		*2439		316
			3					
RUSHING			Att.	Yds. Gr	. La	. Gn.	Ave.	TDs
Tom Matte	**********	***************************************	133	541	-3	131	4.1	4
Jerry Hill			100	440		20	4.4	5
J. W. Lockett	\$0\$00441000W100444	***********	81	273	~ ~	18	3.4	0
John Unitas	MC002210031003100		47	224		26	4.8	0
Lenny Moore			27	136	700	125	5.0	2
Gary Cuozzo			3	26	- 100	26	8.7	0
John Mackey			2 190	3	-	3	3.0	0
Nat Craddock			1 -	1		1	1.0	0
Alex Hawkins			3	-2		0	7	0
			-	_			_	_
Totals		donner	396	1,642		t31	4.1	11
	- 4							
	- //	-	Yds. Lost	7	-			Ave. Gn.
PASSING	Att.	Comp.	Att. Pass	Pct.	Int.	Yds. Gn	. TDP	Per Att.
John Unitas	410	*237	298	57.8	12	*3,481	20	8.5
Gary Cuozzo		10	11	58.8	0.	104	0	6.1
Tom Mctte		1	0	20.0	0	20	0	4.0
Lamar McHan	1	0	0	0.0	0 -	0	0	0.0
Totals	433	*248	309	• 57.3	12	*3,605	20	8.3
	, , , ,	- 10	231	0, 10	1	1	-	
INTERCEPTIO	NS		No	. Y	ds. Rev.	lg. R	et.	TDs
Jim Welch		M 52505( + ++ 5200 + 45500)			49	1		0
Andy Nelson					37	12		1
Bob Boyd					17		9	0
Lenny Lyles					36	t3(	5	1
Don Shinnick					20	18	8	0
Jerry Logan			-		15	1.	5	0
			_		_	_		-
Totals		1000307-0-17330000111471	15		174	t3	6	2

RECEIVING	No.	Yds. Gn.	Ave. Gn.	Lg. Gn.	TDs
Tom Matte	48	466	9.7	49	1
Raymond Berry	44	703	16.0	164	3
Jimmy Orr	41	708	17.3	160	5
John Mackey	35	726	20.7	t61	7
Jerry Hill	22	304	13.8	55	1
Lenny Moore	21	288	13.7	34	2
Willie Richardson	17	204	12.0	22	0
J. W. Lockett	16	158	9.9	27	1
Alex Hawkins	3	41	13.7	19	0
R. C. Owens	1800	7	7.0	7	0
k. C. Owens	- 100	- '	7.0		_
Totals	248	3,605	14.5	164	20
PUNTING	No.	Yds.	Ave. Dist	longest	No. Blkd.
Tom Gilburg	52	2,173	41.8	64	0
Jerry Logan	A :	121	30.2	55	0
Jenry Logan	_		30.1	_	_
Totals	56	2,294	41.0	64	0
PUNT RETURNS	No.	Yds. Ref	Ave.	Longest	TDs
Jerry Logan	28	279	10.0	38	0
Alex Howkins	17	156	9.2	50	0
Willie Richardson	5	43	8.6	19	0
Lenny Moore	- 2	70	3.5	7	0
Jerry Hill	740 1	0	0.0	Ó	0
Jeny Am	F			_	_
Totals	53	485	9.2	50	0
KICKOFF RETURNS	No.	Yds. Rei	. Ave.	Longest	TDs
Tom Matte	16	331	7 20.7	34	0
John Mackey	9	271	30.1	41	0
Wendell Harris	8	198	24.8	41	0
Jerry Logan	8	170	21.3	31	0
J. W. Lockett	3	52	17.3	28	0
Jerry Hill	2	32	16.0	17	0
Tom Gilburg	3	291	9.7	26	0
Willie Richardson	1	16	16.0	16	0
Jim Parker	1	15	15.0	15	0
Dick Bielski	1	-0	0.0	0	0
DICK DIVISKI		1		_	-
Totals	52	15114	21.4	41	0
OPP. FUMBLES RECOVERED	N	o. Yd:	s. Ret. L	ongest	TDs
Bob Boyd	2	Mark.	34	134	1
Gino Marchetti	2	(ES) 3	33	133	1
Jim Welch	2	W100	7	7	0
Jim Colvin	2		0	0	0
Wendell Harris	2		0	0	0
Jack Burkett	2		0	0	0
Bill Pellington	1		0	0	0
Dick Bielski			0	0	0
John Mackey			0	0	0
Tom Gilburg			0	0	0
Fred Miller			0	0	0
	_	-	_	-	-
Totals	17		74	t34	2
s—safety 1—touchdown	·—leagu	e leading p	erformance		



# Colts' Individuals Records

## **Ball Carrying**

MOST ATTEMPTS (lifetime)-964

Alan Ameche, 1955-56-57-58-59-60 (gained 4,045 yards, 4.2 average)

Lenny Moore, 674, 1956-57-58-59-60-61-62-63 (gained 3,785 yards, 5.6 average)

MOST ATTEMPTS (one season)-213

Alan Ameche, 1955 (gained 961 yards, averaged 4.5).

MOST ATTEMPTS (one game)-26

Alan Ameche vs. Chicago Bears, November 16, 1958 (gained 142 yards, 5.5 average)

MOST YARDS GAINED (lifetime)-4,045

Alan Ameche, 1955-56-57-58-59-60 (964 attempts, 4.2 average)

Lenny Moore, 3,785, 1956-57-58-59-60-61-62-63 (674 attempts, 5.6 average)

MOST YARDS GAINED (one season)-961

Alan Ameche, 1955 (213 attempts, 4.5 average)

MOST YARDS GAINED (one game)-194

Alan Ameche vs. Chicago Bears, September 25, 1955 (21 attempts, 9.2 average)

LONGEST RUN FROM SCRIMMAGE-96

Jim Spavital vs. Green Bay, November 5, 1950 (TD)

BEST AVERAGE (one seeson)-7.5

Lenny Moore, 1956 (gained 649 yards, 86 attempts)

## Passing

MOST PASSES COMPLETED (lifetime)-1,489

John Unitas, 1956-57-58-59-60-61-62-63 (2,726 attempts)

MOST PASSES COMPLETED (one season)-237 (NFL record)

John Unitas, 1963 (410 attempts)

MOST PASSES COMPLETED (one game)-25

John Unitas vs. Washington, December 8, 1962 (36 attempts)

MOST PASSES ATTEMPTED (lifetime)-2,726

John Unitas, 1956-57-58-59-60-61-62-63 (completed 1,489)

MOST PASSES ATTEMPTED (one season)-420

John Unitas, 1961 (229 completions)

MOST PASSES ATTEMPTED (one game)-44

John Unitas vs. San Francisco, September 22, 1963 (23 completions)

MOST PASSES HAD INTERCEPTED (one season)-24

John Unitas, 1960 (378 attempts)

John Unitas, 1961 (420 attempts)

MOST PASSES HAD INTERCEPTED (one game)-5

Fred Enke vs. Green Bay, October 18, 1953 (24 attempts)

Fred Enke vs. Detroit, November 7, 1953 (15 attempts)

John Unitas vs. San Francisco, November 27, 1960 (30 attempts)

John Unitas vs. Green Bay, October 8, 1961 (24 attempts)

MOST YARDS GAINED ON PASSES (lifetime)-21,491

John Unitas, 1956-57-58-59-60-61-62-63 (1,489 completions in 2,726 attempts)

MOST YARDS GAINED ON PASSES (one season)-3,481

John Unitas, 1963 (237 completions in 410 attempts)

MOST YARDS GAINED ON PASSES (one game)-397

John Unitas vs. Cleveland, November 1, 1959 (23 completions in 41 attempts)

LONGEST COMPLETED PASS-82 (includes pass and run)

George Shaw to Buddy Young, October 8, 1955, vs. Green Bay (TD)

John Unitas to Lenny Moore, December 8, 1957, vs. San Francisco (TD)

MOST TOUCHDOWN PASSES (lifetime)-168 John Unitas, 1956-57-58-59-60-61-62-63

MOST TOUCHDOWN PASSES (one segson)-32 John Unitas, 1959

MOST TOUCHDOWN PASSES (one game)-4

John Unitas vs. Detroit, Sept. 29, 1957; Oct. 20, 1957

John Unitas vs. Chicago Bears, October 4, 1958 John Unitas vs. Cleveland, November 1, 1959

John Unitas vs. Chicago Bears, October 2, 1960

John Unitas vs. Dallas, October 30, 1960

John Unitas vs. Green Bay, November 6, 1960

John Unitas vs. Green Bay, November 5, 1961

John Unitas vs. Los Angeles, September 16, 1962

John Unitas vs. Washington, December 8, 1962

John Unitas vs. Minnesota, December 16, 1962

John Unitas vs. Minnesota, November 17, 1963

MOST CONSECUTIVE GAMES THROWING TD PASSES-47 (NFL Record)

John Unitas, 1956-57-58-59-60 (streak ended vs. Los Angeles, December 11,

BEST PASSING EFFICIENCY (100 or more attempts)-57.8 John Unitas, 1963 (237 completions in 410 attempts)

## Receiving

MOST PASSES CAUGHT (lifetime)-463

Raymond Berry, 1955-56-57-58-59-60-61-62-63

Lenny Moore, 281, 1956-57-58-59-60-61-62-63

MOST PASSES CAUGHT (one season)-75 Raymond Berry, 1961

MOST PASSES CAUGHT (one game)-12

Raymond Berry vs. Washington, November 10, 1957

MOST TOUCHDOWN PASSES CAUGHT (lifetime)-47

Raymond Berry, 1955-56-57-58-59-60-61-62-63 Jim Mutscheller, 40, 1954-55-56-57-58-59-60-61

MOST TOUCHDOWN PASSES CAUGHT (one season)-14 Roymond Berry, 1959

MOST TOUCHDOWN PASSES CAUGHT (one game)-3

Jim Mutscheller vs. Green Bay, October 13, 1957

Raymond Berry vs. Dallas, October 30, 1960

Raymond Berry vs. Green Bay, November 6, 1960

Lenny Moore, vs. Minnesota, October 1, 1961 Jimmy Orr vs. Washington, December 8, 1962

MOST YARDS GAINED RECEIVING (lifetime)-6.920

Raymond Berry, 1955-56-57-58-59-60-61-62-63 (463 catches) Lenny Moore, 4,740, 1956-57-58-59-60-61-62-63 (281 catches)

MOST YARDS GAINED RECEIVING (one season)-1,298

Raymond Berry, 1960 (74 catches)

MOST YARDS GAINED RECEIVING (one game)-224 Raymond Berry vs. Washington, November 10, 1957

LONGEST COMPLETED PASS RECEIVED—82 (Includes pass and run)

Buddy Young from George Shaw vs. Green Bay, October 8, 1955 (TD) Lenny Moore from John Unitas vs. San Francisco, December 8, 1957 (TD)

## Scoring

MOST POINTS (lifetime)-468

Lenny Moore, 1956-57-58-59-60-61-62-63 (78 touchdowns)

Steve Myhra, 312, 1957-58-59-60-61 (44 field goals and 180 extra points)

MOST POINTS (one season)-104

Jim Martin, 1963—14 games (24 field goals and 32 extra points)

MOST POINTS (one game)-24

Lenny Moore vs. Chicago Bears, October 4, 1958 (four touchdowns)
Lenny Moore vs. Los Angeles. October 16, 1960 (four touchdowns)

Lenny Moore vs. Minnesota, October 1, 1961 (four touchdowns)

MOST CONSECUTIVE GAMES SCORING-55

Steve Myhra-eighth game of 1957 thru 14th game of 1961.

MOST TOUCHDOWNS (lifetime)-78

Lenny Moore, 1956-57-58-59-60-61-62-63

MOST TOUCHDOWNS (one season)-15

Lenny Moore, 1961

MOST TOUCHDOWNS (one game)-4

Lenny Moore vs. Chicago Bears, October 4, 1958 Lenny Moore vs. Los Angeles, October 16, 1960

Lenny Moore vs. Minnesota, October 1, 1961

MOST FIELD GOALS (lifetime)-80

Jim Martin, 1950-61 (Detroit), 1963 (Colts)

Steve Myhra, 44, 1957-58-59-60-61

MOST FIELD GOALS (one season)-24

Jim Martin, 1963

MOST FIELD GOALS (one game)—4 (5 attempts)

Jim Martin vs. Detroit, October 20, 1963

LONGEST FIELD GOAL-56 (NFL record)

Bert Rechichar vs. Chicago Bears, September 27, 1953

MOST CONSECUTIVE FIELD GOALS (without miss)-9

Jim Martin, 1963 (started third game, ended in sixth game)

MOST POINTS AFTER TOUCHDOWN (lifetime)—180

Steve Myhra, 14 in 1957, 48 in 1958, 50 in 1959, 35 in 1960, 33 in 1961

MOST POINTS AFTER TOUCHDOWN (one season)-50

Steve Myhra, 1959

MOST POINTS AFTER TOUCHDOWN (one game)-8

Tom Feamster vs. Los Angeles, November 25, 1956

Steve Myhra vs. Green Bay, November 2, 1958

MOST CONSECUTIVE POINTS AFTER TOUCHDOWN-42

Steve Myhra, 1959

Rex Grossman, 1948-49, AAC (64-45 in 1948 and 19 in 1949)

## Punting

MOST PUNTS (lifetime)-151

Tom Gilburg, 1961-62-63 (42.1 average)

MOST PUNTS (one season)-81

Adrian Burk, 1950 (40.0 average)

MOST PUNTS (one game)-11

Cotton Davidson vs. Chicago Bears, October 10, 1954 (38.6 average and one blocked)

LONGEST PUNT-68

Adrian Burk vs. New York Yanks, December 10, 1950

Charley O'Rourke vs. San Francisco, 1948, AAC, 76

BEST PUNTING AVERAGE (25 or more—one season)—43.0

Tom Gilburg, 1961 (42 punts)

## Returns, Interceptions and Recoveries

MOST PUNT RETURNS (lifetime)-112

Barney Poole, 1953 LONGEST KICKOFF RETURN-104

Carl Taseff, 1953-54-55-56-57-58-59-60-61 (826 yards) MOST PUNT RETURNS (one season)-30 Bert Rechichar, 1955 MOST PUNT RETURNS (one game)-5 Buddy Young vs. Green Bay, November 13, 1954; vs. Washington, October 23, 1955 Carl Taseff vs. Los Angeles, December 6, 1958 Jerry Logan vs. San Francisco, October 13, 1963; vs. Minnesota, November 17, 1963 MOST YARDS PUNTS RETURNED (one season)-276 Herb Rich, 1950 (12 returns, 23-yard average) MOST YARDS PUNTS RETURNED (lifetime)-826 Carl Taseff, 1953-54-55-56-57-58-59-60-61 (112 returns) MOST YARDS PUNTS RETURNED (one game)-148 Carl Taseff vs. Green Bay, October 14, 1956 (4 returns) MOST KICKOFF RETURNS (lifetime)-45 Tom Matte, 1961-62-63 MOST KICKOFF RETURNS (one season)-28 Lenny Lyles, 1961 (672 yards, 24.0 average) MOST KICKOFF RETURNS (one game)-5 Lenny Moore vs. Green Bay, October 14, 1956 (43 yards) John Sample vs. Los Angeles, December 12, 1959 (114 yards) Bake Turner vs. Chicago, November 25, 1962 (119 yards) MOST YARDS ON KICKOFF RETURNS (lifetime)-1,070 Lenny Lyles, 1958-61-62 (39 returns, 27.4 gyerage) Tom Matte, 994, 1961-62-63 (45 returns, 22.1 average) MOST YARDS ON KICKOFF RETURNS (one season)-672 Lenny Lyles, 1961 (28 returns, 24.0 average) MOST YARDS ON KICKOFF RETURNS (one game)-155 Lenny Lyles vs. Washington, October 26, 1958 (3 returns) MOST PASS INTERCEPTIONS (lifetime)-32 Andy Nelson, 1957-58-59-60-61-62-63 (returned 365 yards) MOST PASS INTERCEPTIONS (one season)-11 Tom Keane, 1953 (returned 118 yards) MOST PASS INTERCEPTIONS (one game)-3 Bert Rechichar vs. Chicago Bears, September 27, 1953 Tom Keane vs. Philadelphia, November 15, 1953 Gary Glick vs. Washington, November 26, 1961. MOST YARDS INTERCEPTIONS RETURNED (lifetime)-410 Milt Davis, 1957-58-59-60 MOST YARDS INTERCEPTIONS RETURNED (one season)-219 Milt Davis, 1957 (10 interceptions) MOST YARDS INTERCEPTIONS RETURNED (one game)-121 Milt Davis vs. Chicago Bears, November 17, 1957 (2 interceptions) LONGEST INTERCEPTION RETURN, WITH LATERAL-99 (NFL record) George Buksar intercepted on one-yard line and ran 18 yards, then lateraled to Ernie Zalejski, who ran 81 yards vs. Washington, November 26, 1950 (TD) LONGEST INTERCEPTION RETURN-75 Milt Davis vs. San Francisco, December 8, 1957 (TD) MOST OPPONENTS' FUMBLES RECOVERED (one season)-6

Buddy Young vs. Philadelphia, November 15, 1953 (TD)

LONGEST PUNT RETURN-90

Carl Taseff vs. Green Bay, October 14, 1956(TD) Stormy Pfohl vs. Brooklyn, 1948 (92 in AAC)

LONGEST RUN WITH FUMBLE-34 (TD)

Bobby Boyd vs. Green Bay, September 29, 1963

LONGEST FIELD GOAL ATTEMPT RETURN-99 (NFL record)

Carl Taseff vs. Los Angeles, December 12, 1959

# Colts' Team Records

## **Ground Gaining**

MOST YARDS GAINED (one season)-4,938, 1963 (net)

MOST YARDS GAINED RUSHING (one season)-2,202, 1956

MOST YARDS GAINED PASSING (one season)-3,296, 1963 (net)

MOST YARDS GAINED (one game)-576 (net)

Baltimore vs. Minnesota, December 16, 1962 (451 passing, 125 rushing)

MOST YARDS GAINED RUSHING (one game)-318

Baltimore vs. Green Bay, October 28, 1956

MOST YARDS GAINED PASSING (one game)-451 (net)

Baltimore vs. Minnesota, December 16, 1962

FEWEST YARDS GAINED (one season)—2,716, 1953 (net)

FEWEST YARDS GAINED RUSHING (one season)-1,148, 1950

FEWEST YARDS GAINED PASSING (one season)—1,257, 1953 (net)

FEWEST YARDS GAINED (one game)—69 (net)

Baltimore vs. Detroit, November 6, 1954

FEWEST YARDS GAINED RUSHING (one game)—19 Baltimore vs. Los Angeles, September 26, 1954

FEWEST YARDS GAINED PASSING (one game)—5 (net)

Baltimore vs. Cleveland, November 11, 1956

## First Downs

MOST FIRST DOWNS (one season)—274, 1961

MOST FIRST DOWNS (one game)-30

Baltimore vs. Green Bay, November 2, 1958
FEWEST FIRST DOWNS (one season)—141, 1953

FEWEST FIRST DOWNS (one game)—6

Baltimore vs. Los Angeles, December 5, 1953

Baltimore vs. Detroit, November 6, 1954

## Scoring

MOST POINTS (one season)-381, 1958

MOST TOUCHDOWNS (one season)-53, 1958

MOST POINTS AFTER TOUCHDOWN (one season)-50, 1959

MOST TOUCHDOWNS RUSHING (one season)-27, 1958

MOST TOUCHDOWNS PASSING (one season)—33, 1959 MOST FIELD GOALS (one season)—24, 1963

MOST POINTS (one game)-56

Baltimore 56, Los Angeles 21, November 25, 1956 Baltimore 56, Green Bay 0, November 2, 1958 MOST POINTS (one half)-42

Baltimore vs. Los Angeles, November 25, 1956

MOST TOUCHDOWNS (one game)-8

Baltimore vs. Los Angeles, November 25, 1956 Baltimore vs. Green Bay, November 2, 1958

MOST POINTS AFTER TOUCHDOWN (one game)-8 Baltimore vs. Los Angeles, November 25, 1956

Baltimore vs. Green Bay, November 2, 1958 MOST TOUCHDOWNS RUSHING (one game)-4

Baltimore vs. Los Angeles, November 25, 1956 Baltimore vs. Detroit, October 19, 1958

Baltimore vs. San Francisco, November 30, 1958

Baltimore vs. San Francisco, November 22, 1959

MOST TOUCHDOWNS PASSING (one game)—5

Baltimore vs. Green Bay, November 2, 1958 Baltimore vs. Dallas, October 30, 1960

Baltimore vs. Minnesota, December 16, 1962

MOST FIELD GOALS (one game)-5

Baltimore vs. Los Angeles, December 4, 1954

MOST CONSECUTIVE GAMES SCORING-104

Started fifth game of 1954—ended vs. Chicago, November 25, 1962

FEWEST POINTS SCORED (one season)-131, 1954

LONGEST WINNING STREAK-6, 1958

28-15 over Detroit, September 28 51-38 over Chicago Bears, October 4

24-17 over Green Bay, October 12

40-14 over Detroit, October 19

35-10 over Washington, October 26

56-0 over Green Bay, November 2

LONGEST LOSING STREAK-7

Last seven games of 1953. Third through ninth games of 1954.

12, 1948-49 (AAC)

MOST POINTS SCORED IN GAME (both teams)-97

Los Angeles 70, Baltimore 27, October 22, 1950

GREATEST MARGIN OF VICTORY

56-0 over Green Bay, November 2, 1958

## Forward Passing

MOST PASSES COMPLETED (one season)-248, 1963 (433 attempts),

MOST PASSES ATTEMPTED (one season)-438, 1950 (206 completions),

1961 (232 completions)

BEST PASSING EFFICIENCY (one season)—57.3, 1963 (433 attempts, 248 completions)

MOST PASSES HAD INTERCEPTED (one season)—31, 1950 (438 attempts)

MOST TOUCHDOWN PASSES (one season)—33, 1959 (375 attempts)

MOST PASSES COMPLETED (one game)-25

Baltimore vs. Washington, December 8, 1962 (36 attempts)

MOST PASSES ATTEMPTED (one game)-45

Baltimore vs. San Francisco, September 22, 1963 (23 completions)

FEWEST PASSES COMPLETED (one season)—126, 1953 (319 attempts)

FEWEST PASSES ATTEMPTED (one season)—266, 1955 (134 completions)

LOWEST PASSING EFFICIENCY (one season)-39.5, 1953 (126 completions, 319 attempts)

57



FEWEST PASSES COMPLETED (one game)-4

Baltimore vs. Detroit, November 7, 1953 (15 attempts)

FEWEST PASSES ATTEMPTED (one game)-12

Baltimore vs. Chicago Bears, September 25, 1955 (7 completions)

MOST PASSES HAD INTERCEPTED (one game)-6

Baltimore vs. Green Bay, October 8, 1961 (29 attempts)

FEWEST PASSES HAD INTERCEPTED (ONE SEASON)-11, 1958 (354 attempts)

MOST TOUCHDOWNS PASSES (one game)-5

Baltimore vs. Green Bay, November 2, 1958

Baltimore vs. Dallas, October 30, 1960

Baltimore vs. Minnesota, December 16, 1962

## Interceptions

BEST PERCENTAGE OF INTERCEPTIONS (one season)-11.4, 1959

MOST PASSES INTERCEPTED (one season)-40, 1959

FEWEST PASSES INTERCEPTED (one season)-13, 1956

MOST YARDS INTERCEPTIONS RETURNED (one season)-577, 1959

MOST PASSES INTERCEPTED (one game)-7

Baltimore vs. Chicago Bears, October 2, 1960

MOST YARDS INTERCEPTIONS RETURNED (one game)-144

Baltimore vs. Green Bay, November 2, 1958 (5 interceptions)

## Fumbles

MOST FUMBLES (one season)-35, 1963

MOST FUMBLES (one game)-5

Baltimore vs. Detroit, October 3, 1953

Baltimore vs. Detroit, October 20, 1957

Baltimore vs. San Francisco, November 30, 1958

Baltimore vs. Los Angeles, December 11, 1960

Baltimore vs. Green Bay, September 29, 1963; November 17, 1963

FEWEST FUMBLES (one season)-18, 1955, 1956

MOST OPPONENTS' FUMBLES RECOVERED (one season)-27, 1953

MOST OPPONENTS' FUMBLES RECOVERED (one game)-5 Baltimore vs. Los Angeles, November 23, 1958

## **Punting**

MOST PUNTS (one season)—83, 1950 and 1953

(one blocked in 1950, none blocked in 1953)

MOST PUNTS (one game)-11

Baltimore vs. Chicago Bears, October 10, 1954

FEWEST PUNTS (one season)-42, 1961 (none blocked)

FEWEST PUNTS (one game)-0

Baltimore vs. Cleveland, November 1, 1959

## Penalties

MOST PENALTIES (one season)-77, 1963 (823 yards)

MOST YARDS PENALIZED (one season)-823, 1963 (77 penalties)

MOST PENALTIES (one game)-13

Baltimore vs. Chicago Bears, October 29, 1961 (121 yards)

MOST YARDS PENALIZED (one game)-121

Baltimore vs. Chicago Bears, October 29, 1961 (13 penalties)

FEWEST PENALTIES (one season)-51, 1960 (504 yards)

FEWEST YARDS PENALIZED (one season)—504, 1960 (51 penalties)

FEWEST PENALTIES (one game)-1

Baltimore vs. Los Angeles (15 yards), December 1, 1957 Baltimore vs. Los Angeles (5 yards), December 6, 1958 Baltimore vs. Green Bay (5 yards), November 5, 1961

Baltimore vs. Detroit (5 yards), September 30, 1962

FEWEST YARDS PENALIZED (one game)-5

Baltimore vs. Los Angeles, December 6, 1958 Baltimore vs. Green Bay, November 5, 1961

Baltimore vs. Detroit, September 30, 1962

## Defense

MOST POINTS ALLOWED (one season)—462, 1950 MOST POINTS ALLOWED (one game)—70

Baltimore 27, Los Angeles 70, October 22, 1950

MOST POINTS ALLOWED (one half)-48

Baltimore 13, Chicago Cardinals 55, October 2, 1950

FEWEST POINTS ALLOWED (one season)-203, 1958

FEWEST POINTS ALLOWED (one game)-0

Baltimore 56, Green Bay 0, November 2, 1958

Baltimore 17, Chicago Bears 0, November 16, 1958

Baltimore 20, Washington 0, September 25, 1960

Baltimore 16, St. Louis 0, November 19, 1961

MOST YARDS ALLOWED (one season)-5,246, 1950 (net)

MOST YARDS ALLOWED (one game)-597 (net)

Baltimore vs. San Francisco, December 13, 1953

FEWEST YARDS ALLOWED (one season)-3,284, 1958 (net)

FEWEST YARDS ALLOWED (one game)—97 (net)
Baltimore vs. Washington, November 26, 1961

MOST YARDS ALLOWED RUSHING (one season)—2,857, 1950

MOST YARDS ALLOWED RUSHING (one game)-423

Baltimore vs. New York Giants, November 19, 1950

FEWEST YARDS ALLOWED RUSHING (one season)-1,174, 1957

FEWEST YARDS ALLOWED RUSHING (one game)-15

Baltimore vs. Pittsburgh, November 3, 1957

MOST YARDS ALLOWED PASSING (one season)-2,389, 1950 (net)

MOST YARDS ALLOWED PASSING (one game)-407 (net)

Baltimore vs. Chicago Bears, November 25, 1962

FEWEST YARDS ALLOWED PASSING (one season)-1,726, 1960 (net)

FEWEST YARDS ALLOWED PASSING (one game)-16 (net)

Baltimore vs. Washington, October 26, 1958

GREATEST MARGIN OF DEFEAT

Chicago Bears 57, Baltimore 0, November 25, 1962

# Top Individual Performances vs. Colts

(ONE GAME)

MOST YARDS RUSHING-205

Dan Towler, Los Angeles, November 22, 1953 (14 attempts)

LONGEST RUN FROM SCRIMMAGE-81

Rick Casares, Chicago Bears, October 16, 1955

MOST PASSES COMPLETED-29

Y. A. Tittle, San Francisco, December 13, 1953 (44 attempts)

MOST YARDS GAINED ON PASSES-371

Y. A. Tittle, San Francisco, December 13, 1953 (29 completions in 44 attempts)

LONGEST COMPLETED PASS—85 (Includes pass and run)

Norman Snead to Leroy Jackson, Washington, December 8, 1962

MOST TOUCHDOWN PASSES-6

Jim Hardy, Chicago Cardinals, October 2, 1950

MOST PASSES CAUGHT-12

Cloyce Box, Detroit, December 3, 1950

MOST YARDS GAINED RECEIVING-302

Cloyce Box, Detroit, December 3, 1950

MOST TOUCHDOWN PASSES CAUGHT-5

Bob Shaw, Chicago Cardinals, October 2, 1950

MOST TOUCHDOWNS RUSHING-5

Jim Brown, Cleveland, November 1, 1959

MOST POINTS SCORED-33

Paul Hornung, Green Bay, October 8, 1961 (4 TDs, 6 extra points, 1 field goal)

MOST FIELD GOALS-4

Lou Michaels, Los Angeles, December 12, 1959 (5 attempts)

Mike Mercer, Minnesota, October 1, 1961 (4 attempts)

LONGEST FIELD GOAL-52

Jim Martin, Detroit Lions, October 23, 1960

LONGEST PUNT-76

Larry Barnes, San Francisco, December 8, 1957

LONGEST KICKOFF RETURN-103

Tom Wilson, Los Angeles, November 25, 1956

Herb Adderley, Green Bay, November 18, 1962

LONGEST PUNT RETURN-74

Yale Lary, Detroit, October 3, 1953

MOST PASS INTERCEPTIONS-3

Jack Christiansen, Detroit, November 7, 1953 Jack Butler, Pittsburgh, November 3, 1957

Jim Kerr, Washington, November 26, 1961

LONGEST INTERCEPTION RETURN-80

Dick Lane, Detroit Lions, October 23, 1980

# N.F.L. Playoff Records Held by Colts

## Individual Marks

MOST PASSES CAUGHT-(one game)-12

Raymond Berry vs. New York Giants, December 28, 1958

MOST YARDS GAINED VIA PASS RECEPTIONS (one game)—178
Raymond Larry vs. New York Giants, December 28, 1958 (12 receptions)

MOST PUNT RETURNS (one game)-4 (Tie)

Carl Taseff vs. New York Giants, December 28, 1958

Irv Comp, Green Bay vs. New York Giants, December 17, 1944

Steve Bagarus, Washington vs. Cleveland Rams, December 16, 1945

Ray Renfro, Cleveland Browns vs. Detroit, December 28, 1952

BEST PUNTING AVERAGE (one game) - 50.8 (Tie)

Ray Brown vs. New York Giants, December 28, 1958 (4 punts)

Bob Waterfield, Los Angeles vs. Cleveland Browns, December 24, 1950 (4 punts)

MOST YARDS GAINED PASSING (one game)-349

John Unitas vs. New York Giants, December 28, 1958 (26 completions)

MOST YARDS INTERCEPTIONS RETURNED (one game) -76

John Sample vs. New York Giants, December 27, 1959 (2 interceptions)

## **Team Marks**

MOST FIRST DOWNS (one game)-27

Baltimore vs. New York Giants, December 28, 1958

MOST FIRST DOWNS PASSING (one game)-17

Baltimore vs. New York Giants, December 28, 1958

MOST FUMBLES (both teams, one game)—8 (Tie)

Baltimore (2) vs. New York Giants (6), December 28, 1958 Chicago Bears (4) vs. New York Giants (4), December 9, 1934

MOST OPPONENT FUMBLES RECOVERED (one game)—4 (out of 6)

Baltimore vs. New York Giants, December 28, 1958

LONGEST GAME IN ACTUAL PLAYING TIME—68:15 (Sudden Death Period)
Baltimore vs. New York Giants, December 28, 1958

# The Colts and Foes in 1963

6	Yds. Gnd.	Yds. Rush-			Pass	Pass
	(net)	ing (net)	in	ig (net)	Att.	Comp.
Colts	4,938	1,642		3,296	433	248
Opponents'	4,036	1,794		2,242	348	181
		Yd	s. Los	st		
	First De	wns Att	. Pas	s Yds. pe	er Rush	<b>Total Points</b>
Colis	257		309	4.	1	316
Opponents		3	347	4.	1	285
		nterceptions		Yds. Gaine	d	Pass Comp.
		by		Interception	S	Percent
Colts		15		174		57.3
Opportents		12		161		52.0
		Fumbles		No. Penaltic	s Y	ds. Penalized
Colts	THE PERSON NAMED IN	35(lost 25)	1	77		823
Opponents	111111111111111111111111111111111111111	32(lost 17)		57		685
Cumulative Score by						
	1.41	2nd		3rd	4th	Total
Colts	82	82	3	66	86	316
Opponents	27	110	2	76	72	285
League-leading figu	res in bold fo	ace.				

# Championship Playoffs

Championan	ip i dyons
1933-Bears 23-Giants 21	1949-Eagles 14-L. A. Roms 0
1934—Giants 30—Bears 13	1950-Browns 30-Roma 28
1935-Lions 26-Giants 7	1951—Rams 24—Browns 17
1936—Packers 21—Boston Redskins 6	1952—Lions 17—Browns 7
1937-Wash. Redskins 28-Bears 21	1953—Lions 17—Browns 16
1938—Giants 23—Packers 17	1954—Browns 56—Lions 10
1939—Packers 27—Giants 0	1955—Browns 38—Rams 14
1940—Bears 73—Redskins 0	1956—Giants 47—Bears 7
1941—Bears 37—Giants 9	1957—Lions 59—Browns 14
1942—Redskins 14—Bears ó	1958-Colts 23-Giants 17
1943-Bears 41-Redskins 21	(Sudden Death)
1944—Packers 14—Giants 7	1959—Colts 31—Giants 16
1945-Cleve. Rams 15-Redskins 14	1960—Eagles 17—Packers 13
1946-Bears 24-Giants 14	1961—Packers 37—Giants 0
1947—Cords 28—Eagles 21	1962-Packers 16-Giants 7
1948—Eagles 7—Cards 0	1963—Bears 14—Giants 10

# Colts' N.F.L. Attendance

TOTAL ATTENDANCE

TOTAL ATTEND	ANCE		
1950	12 Games	190,967	Average—15,913
1953	12 Games	330,613	Average-27,551
1954	12 Games	319,744	Average-26,645
1955	12 Games	468,150	Average-39,012
1956	12 Games	475,972	Average-39,664
1957	12 Games	554,801	Average-46,233
*1958	12 Games	679,955	Average—56,663
**1959	12 Games	628,897	Average—52,408
1960	12 Games	635,805	Average 52,984
1961	14 Games	698,073	Average - 49,862
1962	34 Games	727,702	Average -51,979
1963	14 Games	703,764	Average—50,269
	27	, 05,704	Vicindic politor
HOME ATTEND			
1950	§ Gomes	94,992	Average—15,832
1953	6 Games	168,014	Average-28,002
1954	ø 6 Games	164,238	Average—27,373
1955	6 Games	236,826	Average-39,471
1956	6 Games	238,571	Average-39,745
19,57	6 Games	279,888	Average-46,648
1958	6 Games	321,849	Average—53,641
**1959	, 6 Games	343,373	Average-57,229
1960	6 Games	342,858	Average-57,143
1961	7 Games	391,812	Average-55,973
1962	7 Games	391,659	Average-55,951
1963	7 Games	403,835	Average-57,691
ROAD ATTEND	AMCE		
1950	6 Games	95,975	Average-15,996
1953	6 Games	162,559	Average—13,990 Average—27,099
1954	6 Games	155,446	Average—25,908
1955	6 Games	231,324	Average—25,700 Average—38,554
1956	6 Games	237,501	
1957	6 Games	274,913	Average—39,584 Average—45,819
*1958	6 Games	358,106	Average—59,684
1959	6 Games	285,524	
1960	6 Games	292,947	Average—47,587
1961	7 Games	306,261	Average—48,825
1962	7 Games	336,043	Average—43,752
1963			Average—48,006
1903	7 Games	299,929	Average—42,849
LARGEST HOME	CROWD		THE REAL PROPERTY.
1950	26,267 vs. Wasl	hington, September 1	7 (Lost-14-38)
1953	33,797 vs. Gree	n Bay, October 31 (	Lost24-35)
1954	36,215 vs. Los A	ingeles, September 2	6 (Lost-0-48)
1955	51,587 vs. Wash	hington, October 23	(Lost-13-14)
1956	45,221 vs. Chico	igo Bears, Septembe	r 30 (Won-28-21)
1957		ingeles, December 1	
1059		ingeles, November 23	
1958	157,557 vs. San 1	rancisco, November	30 (Won-35-27)
1959	57,557 For five	different games (Wo	n 3, Lost 2)
1960	57,808 For five	different games (Wo	n 3, Lost 2)
		40	

1961	57,641	For three different games (Won 2, Lost 1)
1010	57,966	vs. Detroit, September 30 (Lost-20-29)
1962	57,966	vs. Green Bay, October 28 (Lost—6-17)
1000	60,065	vs. Green Bay, October 27 (Lost-20-34)
1963	60,065	vs. Chicago, November 3 (Lost-7-17)
LARGEST ROAD		vs. Pittsburgh, November 12 (Lost—7-17)
1950	24,141	vs. Detroit, November 7 (Lost—7-17)
1953	44,002	vs. Detroit, October 16 (Lost—0-35)
1954 1955	45,835	vs. Detroit, November 5 (Lost—14-24)
1956	51,565 52,672	vs. Detroit, November 18 (Lost—3-27)
1957	59,950	vs. San Francisco, December 8 (Lost—13-17)
1958	100,202	vs. Los Angeles, December 6 (Lost—28-30)
1959	65,528	vs. Los Angeles, December 12 (Won—45-26)
1960	75,461	vs. Los Angeles, December 11 (Lost—3-10)
1961	53,016	vs. Detroit, October 22 (Won-17-14)
1962	80,132	vs. Cleveland, October 14 (Won-36-14)
1963	51,901	vs. Detroit, October 20 (Won—25-21)
		72. Gollon, Gelossi 25 (1751)
SMALLEST ROAT		N V V 1 D 10 (Last 14 51)
1950	5,003	vs. N. Y. Yanks, December 10 (Lost—14-51)
1953	17,965	vs. Green Bay, October 18 (Lost—14-37)
1954	18,784	vs. Green Bay, November 13 (Lost—13-24) vs. San Francisca, December 11 (Lost—24-35)
1955	32,682	vs. Green Bay, October 14 (Lost—33-38)
1956	22,782	
1957	26,322 24,553	vs. Green Bay, October 13 (Won-45-17) vs. Green Bay, October 12 (Won-24-17)
1958		vs. Green Bay, November 15 (Won—28-24)
1959	25,521 25,500	vs. Dallas, October 30 (Won—45-7)
1960 1961	38,010	vs. Minnesota, November 12 (Lost -20-28)
1962	30,787	vs. Minnesota, September 23 (Won-34-7)
1963		vs. San Francisco, September 22 (Won—20-14)
	31,006	45, 3011 Francisco, Sepiember 22 (11011-20-14)
SMALLEST HOM		D
1950	12,059	vs. Detroit, December 3 (Lost -21-45)
1953	23,100	vs. Chicago Bears, September 27 (Won-13-9)
1954	23,093	vs. Chicago Bears, November 21 (Lost—13-28)
1955	33,485	vs. San Francisco, November 27 (Won-26-14)
1956	32,994	vs. Washington, December 22 (Won—19-17)
1957	40,112	vs. Detroit, September 29 (Won—34-14)
1958	48,377	vs. Detroit, September 28 (Won-28-15)
1959	55,588	vs. Detroit, September 27 (Won-21-9)
1960	53,818	vs. Washington, September 25 (Won—20-0)
1961	54,259	For three different games (Won 2, Lost 1)
1962	53,645	vs. Minnesota, December 16 (Won-42-17)
1963	52,834	vs. Los Angeles, December 15 (Won-19-16)
*Does not inc	lude 64.185 a	t championship game in New York.

\*Does not include 64,185 at championship game in New York.
\*\*Does not include 57,545 at championship game in Baltimore.

# Colts' All-Time N.F.L. Results

Date	Site	Results			Attendance
9/17/50	Baltimore	.Redskins	38, Colts	14	26,267
9/24/50	Baltimore	Browns	31, Colts	0	15,201
10/ 2/50	Chicago	.Cards	55, Colts	13	14,439

	D -141				
10/15/50	Baltimore		24, Colts	14	14,413
10/22/50	Los Angeles	Rams	70, Colts	27	16,026
10/29/50	San Francisco		17, Colts	14	15,091
11/ 5/50	Baltimore		41, Packers	21	12,971
11/12/50	Pittsburgh	Steelers	17, Colts	7	24,141
11/19/50	Baltimore	Giants	55, Colts	20	14,081
11/26/50	Washington		38, Colts	28	21,275
12/ 3/50	Baltimore				
12/10/50	New York	Lions	45, Colts	21	12,059
	n—1; Lost—11		51, Colts	14	5,003
			3; Opponents—	-462	
1061 Tinis	hed 7th West Conference	Coach: C	Clem Crowe		190,697
	952—Franchise Defunct				
Date	Site		esults	A	Hendance
9/27/53	Baltimore		13, Bears	9	23,100
10/ 3/53	Baltimore		27, Colts	17	24,490
10/11/53	Chicago	COLTS	16, Bears	14	31,463
10/18/53	Green Bay	Packers	37, Colts	14	17,965
10/25/53	Baltimore		27, Redskins	17	33,354
10/31/53	Baltimore		35, Colts	24	33,797
11/ 7/53	Detroit		17, Colts	7	44,002
11/15/53	Philadelphia	Foolee	45, Colts	14	
11/22/53	Baltimore	Lagies		-	27,813
11/29/53			21, Colts	13	27,268
12/ 5/53	Baltimore	4yers	38, Colts	21	26,005
	Los Angeles	Rams	45, Colts	2	18,418
12/13/53	San Francisco		45, Colts	14	22,938
1953: Wo	n-3; Lost-9 hed 5th West Conference		2; Opponents—	-350	
Finis	had 5th Wast Confessors	Caral M			000 110
		Coach: K	eith Moleswort	th	330,613
Date	Site	R	eith Moleswort esults		330,613
9/26/54		R			ttendance
9/26/54 10/ 2/54	Site	Rams	esults 48, Colts	A	36,215
9/26/54	Site Baltimore	Rams	48, Colts 20, Giants	0 14	36,215 27,088
9/26/54 10/ 2/54	Site Baltimore	RomsCOLTSBears	48, Colts 20, Giants 28, Colts	0 14 9	36,215 27,088 25,930
9/26/54 10/ 2/54 10/10/54 10/16/54 10/24/54	Site Baltimore. Baltimore. Chicago. Detroit.	RamsCOLTSBearsLions	48, Colts 20, Giants 28, Colts 35, Colts	0 14 9 0	36,215 27,088 25,930 25,835
9/26/54 10/ 2/54 10/10/54 10/16/54 10/24/54	Site Baltimore. Baltimore. Chicago. Detroit. Baltimore.	RamsCOLTSBearsLionsPackers	48, Colts 20, Giants 28, Colts 35, Colts 7, Colts	0 14 9 0 6	36,215 27,088 25,930 25,835 28,680
9/26/54 10/ 2/54 10/10/54 10/16/54	Site Baltimore. Baltimore. Chicago. Detroit. Baltimore. Washington.	Rams COLTS Bears Lions Packers Redskins	48, Colts 20, Giants 28, Colts 35, Colts 7, Colts 24, Colts	0 14 9 0 6 21	36,215 27,088 25,930 25,835 28,680 20,567
9/26/54 10/ 2/54 10/10/54 10/16/54 10/24/54 10/31/54 11/ 6/54	Site Baltimore. Baltimore. Chicago. Detroit. Baltimore. Washington Baltimore.	Rams COLTS Bears Lions Packers Redskins Lions	48, Colts 20, Giants 28, Colts 35, Colts 7, Colts 24, Colts 27, Colts	0 14 9 0 6 21 3	36,215 27,088 25,930 25,835 28,680 20,567 25,287
Pate 9/26/54 10/ 2/54 10/10/54 10/16/54 10/24/54 10/31/54 11/ 6/54 11/13/54	Site Baltimore. Baltimore. Chicago. Detroit. Baltimore. Washington. Baltimore. Milwaukee.	Roms COLTS Bears Lions Packers Redskins Lions Packers,	48, Colts 20, Giants 28, Colts 35, Colts 7, Colts 24, Colts 27, Colts 24, Colts	0 14 9 0 6 21 3 13	36,215 27,088 25,930 25,835 28,680 20,567 25,287 18,784
Pate 9/26/54 10/ 2/54 10/10/54 10/16/54 10/24/54 10/31/54 11/ 6/54 11/13/54 11/21/54	Site Baltimore. Baltimore. Chicago. Detroit. Baltimore. Washington. Baltimore. Milwaukee. Baltimore.	Roms COLTS Bears Lions Packers Redskins Lions Packers, Bears	48, Colts 20, Giants 28, Colts 35, Colts 7, Colts 24, Colts 27, Colts 24, Colts 28, Colts	0 14 9 0 6 21 3 13	36,215 27,088 25,930 25,835 28,680 20,567 25,287 18,784 23,093
9/26/54 10/ 2/54 10/10/54 10/10/54 10/16/54 10/24/54 10/31/54 11/3/54 11/13/54 11/21/54 11/28/54	Site Baltimore. Baltimore. Chicago. Detroit. Baltimore. Washington. Baltimore. Milwaukee Baltimore. Baltimore.	Roms COLTS Bears Lions Packers Redskins Lions Packers, Bears COLTS	48, Colts 48, Colts 20, Giants 28, Colts 35, Colts 7, Colts 24, Colts 27, Colts 24, Colts 27, Colts 28, Colts 17, 49ers	0 14 9 0 6 21 3 13 13	36,215 27,088 25,930 25,835 28,680 20,567 25,287 18,784 23,093 23,873
9/26/54 10/2/54 10/10/54 10/16/54 10/16/54 10/31/54 11/6/54 11/13/54 11/21/54 11/28/54 12/4/54	Site Baltimore. Baltimore. Chicago. Detroit. Baltimore. Washington. Baltimore. Milwaukee. Baltimore. Baltimore. Baltimore. Los Angeles.	Roms COLTS Bears Lions Packers Redskins Lions Packers, Bears COLTS	48, Colts 20, Giants 28, Colts 35, Colts 7, Colts 24, Colts 27, Colts 24, Colts 27, Colts 28, Colts 17, 49ers 22, Rams	0 14 9 0 6 21 3 13 13 13	36,215 27,088 25,930 25,835 28,680 20,567 25,287 18,784 23,093 23,873 19,893
9/26/54 10/ 2/54 10/10/54 10/16/54 10/16/54 10/24/54 11/3/54 11/21/54 11/28/54 12/4/54 12/11/54	Site Baltimore. Baltimore. Chicago. Detroit. Baltimore. Washington Baltimore. Milwaukee. Baltimore Baltimore Los Angeles. San Francisco.	Roms COLTS Bears Lions Packers Redskins Lions Packers, Bears COLTS COLTS 49ers	48, Colts 48, Colts 20, Giants 28, Colts 35, Colts 7, Colts 24, Colts 27, Colts 24, Colts 24, Colts 27, Colts 24, Colts 28, Colts 17, 49ers 22, Rams 10, Colts	0 14 9 0 6 21 3 13 13 13 13 21 7	36,215 27,088 25,930 25,835 28,680 20,567 25,287 18,784 23,093 23,873
Pate 9/26/54 10/ 2/54 10/10/54 10/16/54 10/24/54 11/ 6/54 11/ 13/54 11/21/54 11/28/54 12/ 4/54 12/11/54 1954: Wo	Site Baltimore. Baltimore. Chicago. Detroit. Baltimore. Washington. Baltimore. Milwaukee. Baltimore. Baltimore. Los Angeles. San Francisco. n—3; Lost—9	Roms COLTS Bears Lions Packers Redskins Lions Packers, Bears COLTS COLTS COLTS Colts—13	48, Colts 20, Giants 28, Colts 35, Colts 35, Colts 24, Colts 27, Colts 24, Colts 27, Colts 24, Colts 28, Colts 17, 49ers 22, Rams 10, Colts 1, Opponents—	0 14 9 0 6 21 3 13 13 13 13 21 7	36,215 27,088 25,930 25,835 28,680 20,567 25,287 18,784 23,093 23,873 19,893 24,497
Pate 9/26/54 10/ 2/54 10/10/54 10/16/54 10/24/54 10/31/54 11/ 6/54 11/13/54 11/21/54 11/28/54 12/ 4/54 12/11/54 19/54: Wo	Site Baltimore. Baltimore. Chicago. Detroit. Baltimore. Washington. Baltimore. Milwaukee. Baltimore. Baltimore. Los Angeles. San Francisco. n—3; Lost—9 thed 6th West Conference	Roms COLTS Bears Lions Packers Redskins Lions Packers, Bears COLTS COLTS Agers Colts Lions	48, Colts 20, Giants 28, Colts 35, Colts 7, Colts 24, Colts 24, Colts 24, Colts 24, Colts 27, Colts 28, Colts 17, 49ers 22, Rams 10, Colts 1, Opponents— Weeb Ewbank	0 14 9 0 6 21 3 13 13 13 13 21 7	36,215 27,088 25,930 25,835 28,680 20,567 25,287 18,784 23,093 23,873 19,893
9/26/54 10/ 2/54 10/10/54 10/10/54 10/16/54 10/24/54 10/31/54 11/3/54 11/21/54 11/28/54 12/4/54 12/11/54 1954: Wo	Site Baltimore. Baltimore. Chicago. Detroit. Baltimore. Washington. Baltimore. Milwaukee. Baltimore. Baltimore. Los Angeles. San Francisco. n—3; Lost—9 hed ôth West Conference	Roms COLTS Bears Lions Packers Redskins Lions Packers, Bears COLTS COLTS 49ers Coach: V	48, Colts 20, Giants 28, Colts 35, Colts 35, Colts 24, Colts 27, Colts 24, Colts 27, Colts 24, Colts 28, Colts 17, 49ers 22, Rams 10, Colts 1, Opponents—	0 14 9 0 6 21 3 13 13 13 21 7 -279	36,215 27,088 25,930 25,835 28,680 20,567 25,287 18,784 23,093 23,873 19,893 24,497
9/26/54 10/ 2/54 10/10/54 10/10/54 10/16/54 10/24/54 10/31/54 11/6/54 11/13/54 11/28/54 11/21/54 12/4/54 12/11/54 1954: Wo Finis	Site Baltimore. Baltimore. Chicago. Detroit. Baltimore. Washington. Baltimore. Milwaukee. Baltimore. Los Angeles. San Francisco. m—3; Lost—9 shed 6th West Conference Site Baltimore.	Roms COLTS Bears Lions Packers Redskins Lions Packers, Bears COLTS COLTS COLTS Coach: \ R COLTS	48, Colts 20, Giants 28, Colts 35, Colts 7, Colts 24, Colts 24, Colts 24, Colts 24, Colts 27, Colts 28, Colts 17, 49ers 22, Rams 10, Colts 1, Opponents— Weeb Ewbank	0 14 9 0 6 21 3 13 13 13 21 7 -279	#endance 36,215 27,088 25,930 25,835 28,680 20,567 25,287 18,784 23,093 23,873 19,893 24,497 319,744
Pate 9/26/54 10/ 2/54 10/10/54 10/16/54 10/16/54 10/24/54 11/ 6/54 11/13/54 11/21/54 11/28/54 12/ 4/54 12/11/54 1954: Wo Finis Pate 9/25/55 10/ 1/55	Site Baltimore. Baltimore. Chicago. Detroit. Baltimore. Washington. Baltimore. Milwaukee. Baltimore. Baltimore. Los Angeles. San Francisco. n-3; Lost-9 thed 6th West Conference Site Baltimore. Baltimore. Baltimore.	Roms COLTS Bears Lions Packers Redskins Lions Packers, Bears COLTS COLTS Colts Coach: V R: COLTS	48, Colts 48, Colts 20, Giants 28, Colts 35, Colts 7, Colts 24, Colts 27, Colts 24, Colts 28, Colts 17, 49ers 22, Rams 10, Colts 1, Opponents— Weeb Ewbank esults	0 14 9 0 6 21 3 13 13 13 17 7-279	#endance 36,215 27,088 25,930 25,835 28,680 20,567 25,287 18,784 23,093 23,873 19,893 24,497 319,744 #endance
Pate 9/26/54 10/ 2/54 10/10/54 10/16/54 10/16/54 10/24/54 11/ 6/54 11/ 13/54 11/21/54 11/28/54 12/11/54 12/11/54 1954: Wo Finis Pate 9/25/55 10/ 1/55 10/ 8/55	Site Baltimore. Baltimore. Chicago. Detroit. Baltimore. Washington. Baltimore. Milwaukee. Baltimore. Los Angeles. San Francisco. n—3; Lost—9 thed 6th West Conference Site Baltimore. Baltimore. Baltimore. Milwaukee.	Roms COLTS Bears Lions Packers Redskins Lions Packers, Bears COLTS COLTS Colts Codts	48, Colts 20, Giants 28, Colts 35, Colts 7, Colts 24, Colts 27, Colts 24, Colts 27, Colts 28, Colts 17, 49ers 22, Rams 10, Colts 1, Opponents— Weeb Ewbank esults 23, Bears	0 14 9 0 6 21 3 13 13 13 17 7 -279	#endance 36,215 27,088 25,930 25,835 28,680 20,567 25,287 18,784 23,093 23,873 19,893 24,497 319,744 #endance 36,167
9/26/54 10/ 2/54 10/10/54 10/10/54 10/16/54 10/24/54 11/24/54 11/13/54 11/21/54 11/28/54 12/ 4/54 12/11/54 19/25/55 10/ 1/55 10/ 8/55 10/16/55	Site Baltimore. Baltimore. Chicago. Detroit. Baltimore. Washington. Baltimore. Milwaukee. Baltimore. Baltimore. Los Angeles. San Francisco. n-3; Lost-9 thed 6th West Conference Site Baltimore. Baltimore. Baltimore.	Roms COLTS Bears Lions Packers Redskins Lions Packers, Bears COLTS COLTS Colts Codts	48, Colts 20, Giants 28, Colts 35, Colts 7, Colts 24, Colts 27, Colts 24, Colts 27, Colts 28, Colts 17, 49ers 22, Rams 10, Colts 1, Opponents— Weeb Ewbank esults 23, Bears 28, Lions	0 14 9 0 6 21 3 13 13 13 13 12 7 -279	#endance 36,215 27,088 25,930 25,835 28,680 20,567 25,287 18,784 23,093 23,873 19,893 24,497 319,744 #endance 36,167 40,030 40,199
9/26/54 10/ 2/54 10/10/54 10/10/54 10/16/54 10/24/54 11/24/54 11/13/54 11/21/54 11/28/54 12/ 4/54 12/11/54 19/25/55 10/ 1/55 10/ 8/55 10/16/55 10/23/55	Site Baltimore. Baltimore. Chicago. Detroit. Baltimore. Washington. Baltimore. Milwaukee. Baltimore. Baltimore. Los Angeles. San Francisco. n-3; Lost-9 thed 6th West Conference Site Baltimore. Baltimore. Milwaukee. Baltimore. Milwaukee. Chicago.	Roms COLTS Bears Lions Packers Redskins Lions Packers, Bears COLTS Bears	48, Colts 48, Colts 20, Giants 28, Colts 35, Colts 7, Colts 24, Colts 27, Colts 24, Colts 28, Colts 17, 49ers 22, Rams 10, Colts 11, Opponents— Weeb Ewbank esults 23, Bears 24, Packers 38, Colts	0 14 9 0 6 21 3 13 13 13 13 17 7-279 A 17 13 20 10	#endance 36,215 27,088 25,930 25,835 28,680 20,567 25,287 18,784 23,093 23,873 19,893 24,497 319,744 #endance 36,167 40,030 40,199 36,741
Pate 9/26/54 10/ 2/54 10/10/54 10/16/54 10/16/54 10/31/54 11/ 6/54 11/13/54 11/21/54 11/28/54 12/ 4/54 12/11/54 1954: Wo Finis Pate 9/25/55 10/ 1/55 10/ 8/55 10/16/55 10/23/55	Site Baltimore. Baltimore. Chicago. Detroit. Baltimore. Washington. Baltimore. Milwaukee. Baltimore. Baltimore. Los Angeles. San Francisco. n-3; Lost—9 hed óth West Conference Site Baltimore. Baltimore. Baltimore. Milwaukee Chicago. Baltimore.	Roms COLTS Bears Lions Packers Redskins Lions Packers, Bears COLTS COLTS Agers Colts—131 Coach: V COLTS COLTS COLTS COLTS Redskins Redskins Redskins	48, Colts 48, Colts 20, Giants 28, Colts 35, Colts 7, Colts 24, Colts 27, Colts 28, Colts 17, 49ers 22, Rams 10, Colts 11, Opponents— Weeb Ewbank esuits 23, Bears 24, Packers 38, Colts 14, Colts	0 14 9 0 6 21 3 13 13 13 13 21 7 7-279 A 17 13 20 10 13	#endance 36,215 27,088 25,930 25,835 28,680 20,567 25,287 18,784 23,093 23,873 19,893 24,497 319,744 #endance 36,167 40,030 40,199 36,741 51,587
9/26/54 10/ 2/54 10/10/54 10/10/54 10/16/54 10/24/54 11/24/54 11/13/54 11/21/54 11/28/54 12/ 4/54 12/11/54 19/25/55 10/ 1/55 10/ 8/55 10/16/55 10/23/55	Site Baltimore. Baltimore. Chicago. Detroit. Baltimore. Washington. Baltimore. Milwaukee. Baltimore. Los Angeles. San Francisco. m—3; Lost—9 shed 6th West Conference Site Baltimore. Baltimore. Baltimore. Milwaukee. Chicago. Baltimore.	Roms COLTS Bears Lions Packers Redskins Lions Packers, Bears COLTS COLTS COLTS Conts	48, Colts 48, Colts 20, Giants 28, Colts 35, Colts 7, Colts 24, Colts 27, Colts 28, Colts 17, 49ers 22, Rams 10, Colts 1, Opponents— Weeb Ewbank esults 23, Bears 28, Lions 24, Packers 38, Colts 14, Packers	0 14 9 0 6 21 3 13 13 13 13 13 13 21 7 -279 A 17 13 20 10 10 11 13 10	#endance 36,215 27,088 25,930 25,835 28,680 20,567 25,287 18,784 23,093 23,873 19,893 24,497 319,744 #endance 36,167 40,030 40,199 36,741 51,587 34,411
Pate 9/26/54 10/ 2/54 10/10/54 10/16/54 10/16/54 10/31/54 11/ 6/54 11/13/54 11/21/54 11/28/54 12/ 4/54 12/11/54 1954: Wo Finis Pate 9/25/55 10/ 1/55 10/ 8/55 10/16/55 10/23/55	Site Baltimore. Baltimore. Chicago. Detroit. Baltimore. Washington. Baltimore. Milwaukee. Baltimore. Los Angeles. San Francisco. n-3; Lost-9 thed 6th West Conference Site Baltimore. Detroit.	Roms COLTS Bears Lions Packers Redskins Lions Packers, Bears COLTS Lions Redskins COLTS Lions	48, Colts 20, Giants 28, Colts 35, Colts 7, Colts 24, Colts 27, Colts 24, Colts 27, Colts 28, Colts 17, 49ers 22, Rams 10, Colts 1, Opponents— Weeb Ewbank esuits 23, Bears 24, Packers 38, Colts 14, Colts 14, Packers 24, Colts	0 14 9 0 6 21 3 13 13 13 13 12 7 -279	#endance 36,215 27,088 25,930 25,835 28,680 20,567 25,287 18,784 23,093 23,873 19,893 24,497 319,744 #endance 36,167 40,030 40,199 36,741 51,587 34,411 51,565
Pate 9/26/54 10/ 2/54 10/10/54 10/16/54 10/16/54 11/13/54 11/13/54 11/21/54 11/28/54 12/11/54 12/11/54 1954: Wo Finis Pate 9/25/55 10/ 1/55 10/ 8/55 10/16/55 10/29/55 11/ 5/55	Site Baltimore. Baltimore. Chicago. Detroit. Baltimore. Washington. Baltimore. Milwaukee. Baltimore. Baltimore. Los Angeles. San Francisco. n—3; Lost—9 hed ôth West Conference Site Baltimore. Baltimore. Baltimore. Milwaukee. Chicago. Baltimore.	Roms COLTS Bears Lions Packers Redskins Lions Packers, Bears COLTS Bears Redskins COLTS Lions Giants	48, Colts 48, Colts 20, Giants 28, Colts 35, Colts 7, Colts 24, Colts 24, Colts 24, Colts 28, Colts 17, 49ers 22, Rams 10, Colts 1, Opponents— Weeb Ewbank esults 23, Bears 28, Lions 24, Packers 38, Colts 14, Packers 24, Colts 17, Colts 17, Colts	0 14 9 0 6 21 3 13 13 13 13 13 13 13 13 13 13 13 11 17 7-279 A 17 13 10 10 11 13 10 11 14 7	#endance 36,215 27,088 25,930 25,835 28,680 20,567 25,287 18,784 23,093 23,873 19,893 24,497 319,744 #endance 36,167 40,030 40,199 36,741 51,587 34,411 51,565 33,982
Pate 9/26/54 10/ 2/54 10/10/54 10/16/54 10/16/54 11/13/54 11/21/54 11/28/54 12/11/54 12/11/54 12/11/54 19/54: Wo Finis Date 9/25/55 10/ 1/55 10/ 8/55 10/16/55 10/23/55 11/ 5/55 11/ 5/55 11/ 13/55	Site Baltimore. Baltimore. Chicago. Detroit. Baltimore. Washington. Baltimore. Milwaukee. Baltimore. Los Angeles. San Francisco. n-3; Lost-9 thed 6th West Conference Site Baltimore. Detroit.	Roms  COLTS Bears Lions Packers Redskins Lions Packers, Bears COLTS Bears Redskins COLTS Lions Giants COLTS	48, Colts 20, Giants 28, Colts 35, Colts 7, Colts 24, Colts 27, Colts 24, Colts 27, Colts 28, Colts 17, 49ers 22, Rams 10, Colts 1, Opponents— Weeb Ewbank esuits 23, Bears 24, Packers 38, Colts 14, Colts 14, Packers 24, Colts	0 14 9 0 6 21 3 13 13 13 13 12 7 -279	#endance 36,215 27,088 25,930 25,835 28,680 20,567 25,287 18,784 23,093 23,873 19,893 24,497 319,744 #endance 36,167 40,030 40,199 36,741 51,587 34,411 51,565 33,982

12/ 4/55	Los Angeles	Rams	20, Colts	14	36,155
12/11/55	San Francisco		35, Colts	24	32,682
	n-5; Tied-1; Lost-6			239	
	shed 4th West Conference		Weeb Ewbank		468,150
Date	Site		esults		Attendance
9/30/56	Baltimore	COLTS	28, Bears	21	45,221
10/ 6/56	Baltimore	Lions	31, Colts	14	42,622
10/14/56	Milwaukee	Packers	38. Colts	33	22,782
10/21/56	Chicago	Bears	58, Colts	27	46,074
10/28/56	Baltimore	COLTS	28, Packers	21	40,086
11/11/56	Cleveland	COLTS	21, Browns	7	40,647
11/18/56	Detroit	Lions	27, Colts	3	52,672
11/25/56	Baltimore		56, Rams	21	40,321
12/ 2/56	Baltimore		20, Colts	17	37,227
12/ 9/56	Los Angeles		31, Colts	7	36,291
12/16/56	San Francisco		30, Colts	17	39,035
12/23/56	Baltimore		19, Redskins		32,994
	on—5: Lost—7		0: Opponents—		92,774
	shed 4th West Conference		Weeb Ewbank	222	475,972
Date	Site Site		esults		Attendance
9/29/57	Baltimore		34, Lions	14	40,112
10/ 5/57	Baltimore		21, Bears	10	
10/13/57					46,558
	Milwaukee		45, Packers	17	27,322
10/20/57	Detroit		31, Colts	27	55,764
10/27/57	Baltimore		24, Colts	21	48,510
11/ 3/57	Baltimore		19, Colts	13	42,575
11/10/57	Washington		21, Redskins	17	33,149
11/17/57	Chicago		29, Bears	14	47,168
11/24/57	Baltimore		27, 49ers	21	50,073
12/ 1/57	Baltimore		31, Rams	14	52,060
12/8/57	San Francisco		17, Colts	13	59,950
12/15/57	Los Angeles		37, Colts	21	52,560
	on-7; Lost-5		3; Opponents—	-235	
	ished 3rd West Conference	Coach:	Weeb Ewbank		554,801
Date	Site		esults		Attendance
9/28/58	Baltimore	COLTS	28, Lions	15	48,377
10/ 4/58	Baltimore	COLTS	51, Bears	38	52,622
10/12/58	Milwaukee	COLTS	24, Packers	17	24,553
10/19/58	Detroit	COLTS	40, Lions	14	55,190
10/26/58	Baltimore	COLTS	35, Redskins	10	54,403
11/ 2/58	Baltimore	COLTS	56, Packers	0	51,333
11/ 9/58	New York	Giants	24, Colts	21	71,163
11/16/58	Chicago	COLTS	17, Bears	0	48,664
11/23/58	Baltimore	COLTS	34, Roms	7	57,557
11/30/58	Baltimore	COLTS	35, 49ers	27	57,557
12/ 6/58	Los Angeles	Rams	30, Colts	28	100,202
12/14/58	San Francisco		21, Colts	12	58,334
12/28/58	*New York		23, Giants	17	64,185
	defeated New York Giants to				
		lar Season			
1958: W	on—9: Lost—3		1; Opponents-	-203	
	ished 1st West Conference		Weeb Ewbank		679,955
Date	Site		lesults		Attendance
9/27/59	Baltimore		21, Lions	9	55,588
10/3/59	Baltimore		26, Colts	21	57,557
, -, -,					

201-	1/59	Detroit	COLTS	31, Lions	24	54,197
10/1	8/59	Chicago	COLTS	21, Bears	7	48,430
10/2	5/59	Baltimore	COLTS	38, Packers	21	57,557
11/	1/59	Baltimore	Browns	38, Colts	31	57,557
	8/59	Washington		27, Colts	24	32,773
	5/59	Wilwaukee		28, Packers	24	25,521
	2/59	Baltimore		45, 49ers	14	57,557
					21	
	9/59	Baltimore		35, Rams		57,557
	5/59	San Francisco		34, 49ers	14	59,075
	2/59	Los Angeles		45, Rams	26	65,528
	7./59	*Baltimore		31, Giants	16	57,545
*	Colts d	efeated New York Giants to		hampionship.		
			lar Season			
1959		n-9; Lost-3	Colts—37	4; Opponents-	-251	
		shed 1st West Conference	Coach	Weeb Ewbank		628,897
D	ate	Site	1	Results		Attendance
9/2	25/60	Baltimore	COLTS	20, Redskins	0	53,818
10/	2/60	Baltimore	COLTS	42, Bears	7	57,808
	9/60	Green Bay	Packers	35, Colts	21	32,150
	16/60	Baltimore		31, Rams	17	57,808
	23/60	Detroit		30, Colts	17	53,854
	30/60	Dallas		45, Cowboy		25,500
	6/50	Baltimore		38, Packers	24	57,808
	13/60	Chicago		24, Bears	20	48,713
	27/60	Baltimore		30, Colts	22	57,808
	4/60	Baltimore		20, Colts	15	57,808
	11/60	Los Angeles		10, Colts	3	75,461
	18/60	San Francisco		34, Colts	10	57,269
1960	0: Wo	on—6; Lost—6	Colts-28	38; Opponents-	-234	
		shed 4th West Conference	Coach	Weeb Ewbank		635,805
D	Fini	Site	Coach			635,805 Attendance
			Coach	Weeb Ewbank	24	
9/	ate	Site	Coach:	Weeb Ewbank Results	24 15	Attendance
9/2	ate 17/61 24/61	Site Baltimore	Coach: COLTS Lions	Weeb Ewbank Results 27, Rams 16, Colts		Attendance 54,259 54,259
9/1 9/2 10/	ate 17/61	Site Baltimore Baltimore Baltimore	COLTS Lions COLTS	Weeb Ewbank Results 27, Rams 16, Colts 34, Vikings	1.5	Attendance 54,259
9/2 9/2 10/ 10/	ate 17/61 24/61 1/61 8/61	Site Baltimore Baltimore Baltimore Green Bay	Coach:  COLTS Lions COLTS Packers	Weeb Ewbank Results 27, Rams 16, Colts 34, Vikings 45, Colts	1.5 33	Attendance 54,259 54,259 54,259 38,669
9/2 9/2 10/ 10/ 10/	17/61 24/61 1/61 8/61 15/61	Site Baltimore Baltimore Baltimore Green Bay Chicago	COLTS Lions COLTS Packers Bears	Weeb Ewbank Results 27, Rams 16, Colts 34, Vikings 45, Colts 24, Colts	15 33 7	Attendance 54,259 54,259 54,259 38,669 48,719
9/2 10/ 10/ 10/ 10/	17/61 24/61 1/61 8/61 15/61 22/61	Site Baltimore Baltimore Baltimore Green Bay Chicago Detroit	COACH:  COLTS Lions COLTS Packers Bears COLTS	Weeb Ewbank Results 27, Rams 16, Colts 34, Vikings 45, Colts 24, Colts 17, Lions	15 33 7 10 14	Attendance 54,259 54,259 54,259 38,669 48,719 53,016
9/1 9/2 10/ 10/ 10/ 10/ 10/	17/61 24/61 1/61 8/61 15/61 22/61 29/61	Site Baltimore Baltimore Baltimore Green Bay Chicago Detroit Baltimore	COLTS Lions COLTS Packers Bears COLTS Bears	Weeb Ewbank Results 27, Rams 16, Colts 34, Vikings 45, Colts 24, Colts 17, Lions 21, Colts	15 33 7 10 14 20	Attendance 54,259 54,259 54,259 38,669 48,719 53,016 57,641
9/: 10/ 10/ 10/: 10/: 10/:	17/61 24/61 1/61 8/61 15/61 22/61 29/61 5/61	Site Baltimore Baltimore Baltimore Green Bay Chicago Detroit Baltimore Baltimore	COLTS Lions COLTS Packers Bears COLTS Bears COLTS COLTS COLTS	Weeb Ewbank Results 27, Rams 16, Colts 34, Vikings 45, Colts 24, Colts 17, Lions 21, Colts 45, Packers	15 33 7 10 14 20 21	Attendance 54,259 54,259 54,259 38,669 48,719 53,016 57,641 57,641
9/: 10/ 10/ 10/ 10/: 10/: 11/ 11/	17/61 24/61 1/61 8/61 15/61 22/61 29/61 5/61 12/61	Site Baltimore Baltimore Baltimore Green Bay Chicago Detroit Baltimore Baltimore MplsSt. Paul	Coach:  COLTS Lions COLTS Packers Bears COLTS Bears COLTS Bears COLTS Vikings	Weeb Ewbank Results 27, Rams 16, Colts 34, Vikings 45, Colts 24, Colts 17, Lions 21, Colts 45, Packers 28, Colts	15 33 7 10 14 20 21 20	Attendance 54,259 54,259 54,259 54,259 38,669 48,719 53,016 57,641 57,641 38,010
9/: 10/ 10/ 10/: 10/: 11/: 11/:	ate 17/61 24/61 1/61 8/61 15/61 22/61 29/61 5/61 12/61 19/61	Site Baltimore Baltimore Baltimore Green Bay Chicago Detroit Baltimore Baltimore MplsSt. Paul Baltimore	Coach:  COLTS Lions COLTS Packers Bears COLTS Bears COLTS Vikings COLTS	Weeb Ewbank Results 27, Rams 16, Colts 34, Vikings 45, Colts 24, Colts 17, Lions 21, Colts 45, Packers 28, Colts 16, Cardina	15 33 7 10 14 20 21 20 dls 0	Attendance 54,259 54,259 54,259 54,259 38,669 48,719 53,016 57,641 57,641 38,010 56,112
9/2 10/ 10/ 10/ 10/: 10/: 11/ 11/ 11/ 11/	ate 17/61 24/61 1/61 8/61 15/61 22/61 29/61 5/61 12/61 19/61 26/61	Site Baltimore Baltimore Baltimore Green Bay Chicago Detroit Baltimore Baltimore MplsSt. Paul Baltimore W ashington	Coach:  COLTS Lions COLTS Packers Bears COLTS Bears COLTS Vikings COLTS COLTS COLTS	Weeb Ewbank Results 27, Rams 16, Colts 34, Vikings 45, Colts 17, Lions 21, Colts 45, Packers 28, Colts 16, Cardina 27, Redskins	15 33 7 10 14 20 21 20 dls 0	Attendance 54,259 54,259 54,259 38,669 48,719 53,016 57,641 38,010 56,112 41,062
9/2 10/ 10/ 10/ 10/2 10/2 11/ 11/ 11/ 11/ 11/	ate 17/61 24/61 1/61 8/61 15/61 22/61 29/61 5/61 12/61 19/61 26/61 3/61	Site Baltimore Baltimore Baltimore Green Bay Chicago Detroit Baltimore Baltimore MplsSt. Paul Baltimore Washington Baltimore	Coach:  COLTS Lions COLTS Packers Bears COLTS Bears COLTS Vikings COLTS COLTS COLTS COLTS COLTS	Weeb Ewbank Results 27, Rams 16, Colts 34, Vikings 45, Colts 24, Colts 17, Lions 21, Colts 45, Packers 28, Colts 16, Cardina 27, Redskins 20, 49ers	15 33 7 10 14 20 21 20 dls 0 6	Attendance 54,259 54,259 54,259 38,669 48,719 53,016 57,641 57,641 38,010 56,112 41,062 57,641
9/: 10/ 10/: 10/: 10/: 11/: 11/: 11/: 11/	ate 17/61 24/61 1/61 8/61 15/61 22/61 29/61 5/61 12/61 19/61 3/61 9/61	Site Baltimore Baltimore Baltimore Green Bay Chicago Detroit Baltimore Baltimore MplsSt. Paul Baltimore Washington Baltimore Los Angeles	Coach:  COLTS Lions COLTS Packers Bears COLTS Bears COLTS Vikings COLTS COLTS COLTS COLTS COLTS Roms	Weeb Ewbank Results 27, Rams 16, Colts 34, Vikings 45, Colts 24, Colts 17, Lions 21, Colts 45, Packers 28, Colts 16, Cardina 27, Redskint 20, 49ers 34, Colts	15 33 7 10 14 20 21 20 dls 0 6 17	Attendance 54,259 54,259 54,259 38,669 48,719 53,016 57,641 57,641 38,010 56,112 41,062 57,641 41,268
9/: 9/: 10/ 10/: 10/: 11/: 11/: 11/: 12/: 12/:	ate 17/61 24/61 1/61 8/61 15/61 22/61 29/61 5/61 12/61 19/61 3/61 9/61 16/61	Site Baltimore Baltimore Baltimore Green Bay Chicago Detroit Baltimore Baltimore MplsSt. Paul Baltimore Washington Baltimore Los Angeles San Francisco	Coachs  COLTS Lions COLTS Packers Bears COLTS Bears COLTS Vikings COLTS	Weeb Ewbank Results 27, Rams 16, Colts 34, Vikings 45, Colts 24, Colts 17, Lions 21, Colts 45, Packers 28, Colts 16, Cardina 27, Redskins 20, 49ers 34, Colts 27, 49ers	1.5 33 7 10 14 20 21 20 cls 0 6 17 17 24	Attendance 54,259 54,259 54,259 38,669 48,719 53,016 57,641 57,641 38,010 56,112 41,062 57,641
9/: 10/ 10/: 10/: 10/: 11/: 11/: 11/: 11/	ate 17/61 24/61 1/61 8/61 15/61 22/61 29/61 5/61 12/61 19/61 26/61 3/61 9/61 16/61	Site Baltimore Baltimore Baltimore Green Bay Chicago Detroit Baltimore Baltimore MplsSt. Paul Baltimore Washington Baltimore Los Angeles San Francisco on—8; Lost—6	Coachs  COLTS Lions COLTS Packers Bears COLTS Bears COLTS Vikings COLTS	Weeb Ewbank Results 27, Rams 16, Colts 34, Vikings 45, Colts 24, Colts 17, Lions 21, Colts 45, Packers 28, Colts 16, Cardina 27, Redskins 20, 49ers 34, Colts 27, 49ers 32, Opponents	1.5 33 7 10 14 20 21 20 cls 0 6 17 17 24 -307	Attendance 54,259 54,259 54,259 54,259 38,669 48,719 53,016 57,641 57,641 57,641 41,062 57,641 41,268 45,517
9/1 9/2 10/ 10/ 10/ 10/2 11/ 11/ 11/ 11/ 12/ 12/ 196	ate 17/61 24/61 1/61 8/61 15/61 22/61 29/61 5/61 12/61 19/61 3/61 9/61 16/61 1: We	Site Baltimore Baltimore Baltimore Green Bay Chicago Detroit Baltimore Baltimore MplsSt. Paul Baltimore Washington Baltimore Los Angeles San Francisco on—8; Lost—6 ished 3rd West Conference	Coachs  COLTS Lions COLTS Packers Bears COLTS Bears COLTS Vikings COLTS	Weeb Ewbank Results 27, Rams 16, Colts 34, Vikings 45, Colts 17, Lions 21, Colts 45, Packers 28, Colts 16, Cardina 27, Redskins 20, 49ers 34, Colts 27, 49ers 32, Opponents Weeb Ewbank	1.5 33 7 10 14 20 21 20 cls 0 6 17 17 24 -307	Attendance 54,259 54,259 54,259 38,669 48,719 53,016 57,641 57,641 38,010 56,112 41,062 57,641 41,268 45,517
9/1 9/2 10/ 10/ 10/ 10/ 11/ 11/ 11/ 11/ 12/ 12/ 196	ate 17/61 24/61 1/61 8/61 15/61 12/61 5/61 12/61 19/61 26/61 3/61 9/61 16/61 11: We	Site Baltimore Baltimore Baltimore Green Bay Chicago Detroit Baltimore Baltimore MplsSt. Paul Baltimore Washington Baltimore Los Angeles San Francisco on—8; Lost—6 ished 3rd West Conference Site	Coach:  COLTS Lions COLTS Packers Bears COLTS Bears COLTS Vikings COLTS COCCE	Weeb Ewbank Results 27, Rams 16, Colts 34, Vikings 45, Colts 24, Colts 17, Lions 21, Colts 45, Packers 28, Colts 16, Cardina 27, Redskint 20, 49ers 34, Colts 27, 49ers 02; Opponents- Weeb Ewbank Results	1.5 33 7 10 14 20 21 20 ds 0 6 17 17 24 -307	Attendance 54,259 54,259 54,259 38,669 48,719 53,016 57,641 57,641 38,010 56,112 41,062 57,641 41,268 45,517 698,073 Attendance
9/1 9/2 10/ 10/ 10/1 10/1 11/ 11/ 11/ 11/ 12/ 12/ 196	ate 17/61 24/61 1/61 8/61 15/61 22/61 22/61 29/61 19/61 26/61 3/61 9/61 16/61 1: Wo	Site Baltimore Baltimore Baltimore Green Bay Chicago Detroit Baltimore MplsSt. Paul Baltimore Washington Baltimore Los Angeles San Francisco on—8; Lost—6 ished 3rd West Conference Site Baltimore	Coach:  COLTS Lions COLTS Packers Bears COLTS Vikings COLTS	Weeb Ewbank Results 27, Rams 16, Colts 34, Vikings 45, Colts 24, Colts 17, Lions 21, Colts 45, Packers 28, Colts 16, Cardina 27, Redskin; 20, 49ers 34, Colts 27, 49ers 02; Opponents: Weeb Ewbank Results 30, Rams	1.5 33 7 10 14 20 21 20 8 6 17 17 24 -307	Attendance 54,259 54,259 54,259 54,259 38,669 48,719 53,016 57,641 38,010 56,112 41,062 57,641 41,268 45,517 698,073 Attendance 54,796
9/1 9/2 10/10/10/10/10/11/11/11/11/11/11/11/11/1	ate 17/61 24/61 1/61 8/61 15/61 22/61 22/61 29/61 5/61 12/61 19/61 3/61 9/61 16/61 1: We Fin	Site Baltimore Baltimore Baltimore Green Bay Chicago Detroit Baltimore Mpls5t. Paul Baltimore Washington Baltimore Los Angeles San Francisco on—8; Lost—6 ished 3rd West Conference Site Baltimore Mpls5t. Paul	Coach:  COLTS Lions COLTS Packers Bears COLTS Wikings COLTS	Weeb Ewbank Results 27, Rams 16, Colts 34, Vikings 45, Colts 24, Colts 17, Lions 21, Colts 45, Packers 28, Colts 16, Cardina 27, Redskins 20, 49ers 34, Colts 27, 49ers 02; Opponents Weeb Ewbank Results 30, Rams 34, Vikings	1.5 33 7 10 14 20 21 20 8 6 17 17 24 -307	Attendance 54,259 54,259 54,259 54,259 38,669 48,719 53,016 57,641 57,641 38,010 56,112 41,062 57,641 41,268 45,517 698,073 Attendance 54,796 30,787
9/1 9/2 10/10/10/10/10/11/11/11/11/11/11/11/11/1	ate 17/61 24/61 1/61 8/61 15/61 22/61 22/61 29/61 19/61 26/61 3/61 9/61 16/61 1: Wo	Site Baltimore Baltimore Baltimore Green Bay Chicago Detroit Baltimore MplsSt. Paul Baltimore Washington Baltimore Los Angeles San Francisco on—8; Lost—6 ished 3rd West Conference Site Baltimore	Coach:  COLTS Lions COLTS Packers Bears COLTS Wikings COLTS	Weeb Ewbank Results 27, Rams 16, Colts 34, Vikings 45, Colts 24, Colts 17, Lions 21, Colts 45, Packers 28, Colts 16, Cardina 27, Redskin; 20, 49ers 34, Colts 27, 49ers 02; Opponents: Weeb Ewbank Results 30, Rams	1.5 33 7 10 14 20 21 20 8 6 17 17 24 -307	Attendance 54,259 54,259 54,259 54,259 38,669 48,719 53,016 57,641 38,010 56,112 41,062 57,641 41,268 45,517 698,073 Attendance 54,796
9/1 9/2 10/10/10/10/10/11/11/11/11/11/11/11/11/1	ate 17/61 24/61 1/61 8/61 15/61 22/61 22/61 29/61 5/61 12/61 19/61 3/61 9/61 16/61 1: We Fin	Site Baltimore Baltimore Baltimore Green Bay Chicago Detroit Baltimore Mpls5t. Paul Baltimore Washington Baltimore Los Angeles San Francisco on—8; Lost—6 ished 3rd West Conference Site Baltimore Mpls5t. Paul	Coach:  COLTS Lions COLTS Packers Bears COLTS Bears COLTS Vikings COLTS Lions	Weeb Ewbank Results 27, Rams 16, Colts 34, Vikings 45, Colts 24, Colts 17, Lions 21, Colts 45, Packers 28, Colts 16, Cardina 27, Redskins 20, 49ers 34, Colts 27, 49ers 02; Opponents Weeb Ewbank Results 30, Rams 34, Vikings	1.5 33 7 10 14 20 21 20 8 6 17 17 24 -307	Attendance 54,259 54,259 54,259 54,259 38,669 48,719 53,016 57,641 57,641 38,010 56,112 41,062 57,641 41,268 45,517 698,073 Attendance 54,796 30,787
9// 9/: 10/ 10/ 10/: 10/: 11/ 11/ 11/ 11/ 12/ 12/ 196 P/ 9/ 9/ 10/	ate 17/61 24/61 1/61 8/61 15/61 22/61 22/61 29/61 5/61 12/61 19/61 26/61 3/61 9/61 16/61 1: Woote 16/62 23/62 23/62	Site Baltimore Baltimore Baltimore Green Bay Chicago Detroit Baltimore Baltimore Baltimore Washington Baltimore Los Angeles San Francisco on—8; Lost—6 ished 3rd West Conference Site Baltimore Mpls.—St. Paul Baltimore Los Angeles San Francisco on—8; Lost—6 ished 3rd West Conference Site Baltimore Mpls.—St. Paul Baltimore	Coach:  COLTS Lions COLTS Packers Bears COLTS Vikings COLTS Lions 49 ers	Weeb Ewbank Results 27, Rams 16, Colts 34, Vikings 45, Colts 24, Colts 17, Lions 21, Colts 45, Packers 28, Colts 16, Cardina 27, Redskins 20, 49ers 34, Colts 27, 49ers 02; Opponents Weeb Ewbank Results 30, Rams 34, Vikings 29, Colts	15 33 7 10 14 20 21 20 ds 0 5 6 17 17 24 -307	Attendance 54,259 54,259 54,259 54,259 38,669 48,719 53,016 57,641 57,641 57,641 41,062 57,641 41,268 45,517 698,073 Attendance 54,796 30,787 57,966
9// 9/: 10/ 10/: 10/: 11/: 11/: 11/: 11/: 12/: 12/: 196	cate 17/61 24/61 1/61 1/61 18/61 15/61 22/61 29/61 12/61 12/61 12/61 13/61 16/61 16/61 16/62 (23/62 (23/62 7/62	Site Baltimore Baltimore Baltimore Green Bay Chicago Detroit Baltimore Baltimore MplsSt. Paul Baltimore Washington Baltimore Los Angeles San Francisco on—8; Lost—6 ished 3rd West Conference Site Baltimore MplsSt. Paul Baltimore	Coach:  COLTS Lions COLTS Packers Bears COLTS Vikings COLTS	Weeb Ewbank Results 27, Rams 16, Colts 34, Vikings 45, Colts 24, Colts 17, Lions 21, Colts 45, Packers 28, Colts 16, Cardina 27, Redskin: 20, 49ers 34, Colts 27, 49ers 02; Opponents- Weeb Ewbank Results 30, Rams 34, Vikings 29, Colts 21, Colts	15 33 7 10 14 20 21 20 ds 0 5 6 17 17 24 -307 27 7 20 13	Attendance 54,259 54,259 54,259 54,259 38,669 48,719 53,016 57,641 57,641 38,010 56,112 41,062 57,641 41,268 45,517 698,073 Attendance 54,796 30,787 57,966 54,158

10/28/62	Baltimore	Packers	17, Colts	6	57,966
11/ 4/62	San Francisco	COLTS	22, 49ers	3	44,875
11/11/62	Los Angeles		14, Rams	2	39,502
11/18/62	Green Bay		17, Colts	13	38,669
11/25/62	Baltimore		57, Colts	0	56,164
12/ 2/62	Detroit	Lions	21, Colts	14	53,012
12/ 8/62	Baltimore	COLTS	34, Redskins	21	56,964
12/16/62	Baltimore	COLTS	42, Vikings	17	53,645
	-7: Lost-7	Colts-2	93; Opponents-	-288	
Finis	hed 4th West Conference	Coach:	Weeb Ewbank		727,702
Date	Site		Results		Attendance
9/15/63	Baltimore	Giants	37, Colts	28	60,029
9/22/63	Son Francisco	COLTS	20, 49ers	14	31,006
9/29/63	Green Bay	Packers	31, Colts	20	42,327
10/ 6/63	Chicago	Bears	10, Colts	3	48,998
10/13/63	Baltimore	COLTS	20, 49ers	3	56,962
10/20/63	Detroit	COLTS	25, Lions	21	51,901
10/27/63	Baltimore	Packers	34, Colts	20	60,065
11/ 3/63	Baltimore	Bears	17, Colts	7	60,065
11/10/63	Baltimore	COLTS	24, Lions	21	59,758
11/17/63	MplsSt, Paul	COLTS	37, Vikings	34	33,136
11/24/63	Los Angeles	Rams	17, Colts	16	48,555
12/ 1/63	Washington	COLTS	36, Redskins	20	44,006
12/ 8/63	Baltimore	COLTS	41, Vikings	10	54,122
12/15/63	Baltimore		19, Rams	16	52,834
1963: Wor	n-8: Lost-6		16; Opponents-	285	
	shed 3rd West Conference	Coach:	Don Shula		703,764
	N.F.L. Total: Won-71; Los	1 78; Tied-	1		
	s Points-3,267; Opponents				

# All-Star Game Results

1934—Chicago Bears O. All-Stars O	1949-Philadelphia 38, All-Stors
1935-Chicago Bears 5; All-Stars 0	1950-All-Stars 17, Philadelphia
1936-Detroit 7, All-Stars 7	1951-Cleveland 33, All-Stars 0
1937-All-Stare 6, Green Bay 0	1952-Los Angeles 10, All-Stars 7
1938-All-Stars 28, Washington 16	1953-Detroit 24, All-Stars 10
1939-N. Y. Glants 9, All-Stars 0	1954-Detroit 31, All-Stars 6
1940-Green Bay 45, All-Stars 28	1955-All-Stars 30, Cleveland 27
1941-Chicago Bears 37, All-Stars 13	1956-Cleveland 26, All-Stars 0
1942—Chicago Bears 21, Ali-Stars 0	1957-Glants 22, All-Stars 12
1943-All-Stars 27, Washington 7	1958-All-Stars 35, Lions 19
1944-Chicago Bears 24, All-Stors 21	1959-Colts 29, All-Stars 0
1945-Green Bay 19, All-Stars 7	1960-Colts 32, All-Stars 7
1946-All-Stars 16, Los Angeles 0	1961—Eagles 28, All-Stars 14
1947-All-Stars 16, Chicago Bears 0	1962-Packers 42, All-Stars 20
1948Chicago Cards 28, All-Stars 0	1963-All-Stars 20, Packers 17
	Pros have won 21, All-Stors 9

# Colts vs. N.F.L. Foes

Colls	V3.	14.1.2. 1063	
VS. CLEVELAND BROW	WNS	vs. DETROIT	LIONS
Baltimore—Won 2, Lo	st 2	Baltimore—Won	9. Lost 14
1950- 0 Cleveland		1950-21 Detroit	
1956—21 Cleveland		1953—17 Detroit	
1959—31 Cleveland		7 Detroit	
1962—36 Cleveland		1954— 0 Detroit	
		3 Detroit	
88	90	1955—28 Detroit	
VS. CHICAGO BEAR		14 Detroit	
		1956-14 Detroit	
Baltimore—Won 11, La	sf 11,	3 Detroit	
1953—13 Chicago		1957-34 Detroit	
16 Chicago		27 Detroit	
1954— 9 Chicago		1958-28 Detroit	
13 Chicago	28 L	40 Detroit	
1955—23 Chicago		1959-21 Detroit	
10 Chicago		31 Detroit	
1956—28 Chicago		1960-17 Detroit	
27 Chicago		15 Detroit	
1957—21 Chicago		1961-15 Detroit	16 L
29 Chicago		17 Detroit	14 W
1958—51 Chicago		1962-20 Detroit	29 L
17 Chicago		14 Detroit	21 L
1959—21 Chicago		1963-25 Detroit	21 W
21 Chicago		24 Detroit	21 W
1960—42 Chicago		_	
24 Chicago		435	525
1961—10 Chicago		49	31
20 Chicago		vs. WASHINGTON	REDSKINS
1962—15 Chicago		Baltimore—Won	8. Lost 5
0 Chicago		1950—14 Washington	
1963— 3 Chicago	10 L	28 Washington	
7 Chicago ······	17 L	1953—27 Washington	
-		1954—21 Washington	24 I
420	499	1955—13 Washington	14 1
vs. PITTSBURGH STEE	LERS	1956—19 Washington	
Baltimore—Won 0, Lo		1957—21 Washington	
		1958—35 Washington	
1950— 7 Pittsburgh		1959—24 Washington	
1957—13 Pittsburgh	19 L	1960—20 Washington	
-		1961—27 Washington	
20	36	1962—34 Washington.	
vs. DALLAS COWBO	YS	1963—36 Washington	
Baltimore—Won 1, La	st O		
1960—45 Dallas	7 W	319	249
			2.47
N. W. W. W. T. W.		t Series	
Vs. NEW YORK YA		vs. CHICAGO CA	



vs.	SAN FRANCISCO	49ers	vs.	GREEN BAY P	ACKERS	
Balt	timore-Won 11, I	ost 12	Ba	timore-Won 1	1, Lost 12	
1950-14	4 San Francisco	17 L	1950-41	Green Bay	21	W
	San Francisco		1953-14	Green Bay	37	L
14	San Francisco	45 L	24	Green Bay	35	L
1954-17	7 San Francisco	13 W	1954- 6	Green Bay	7	L I
	7 San Francisco			Green Bay		
1955-26	San Francisco	14 W	1955—14	Green Bay		
24	San Francisco	35 1		Green Bay		
1054-17	San Francisco	20 1		Green Bay		
	San Francisco			Green Bay		
	San Francisco			Green Bay		
	San Francisco			Green Bay		
1059_34	San Francisco	27 14	1050_24			
				Green Bay		
	San Francisco			Green Bay		
	San Francisco			Green Bay		
	San Francisco			Green Bay		
	San Francisco			Green Bay		
	San Francisco			Green Bay		
	San Francisco			Green Bay		
0 27	San Francisco	24 W		Green Bay		
1962-13	San Francisco	21 L		Green Bay		
	San Francisco			Green Bay		
1963-20	San Francisco	14 W	1963—20	Green Boy	31	L
20	San Francisco	3 W	20	Green Bay	34	1/04
_			-			7
477	,	482	579		540	
			VE	PHILADELPHIA	EAGLES	1
148	LOS ANGELES R	244.0		timore-Won 0		1
	-Won 11, Lost 1			Philadelphia		1
				Philadelphia		
	Los Angeles			, made pind		-
	Los Angeles		28		69	
	Los Angeles			NEW YORK C		
	Los Angeles			NEW YORK G		
	Los Angeles			timore-Won 1,		
	Los Angeles			New York		
	Los Angeles			New York		
	Los Angeles			New York		
	Los Angeles			New York		
	Los Angeles		196328	New York	37	L
	Los Angeles					
1958-34	Los Angeles	7 W	96		147	
	Los Angeles		VS.	MINNESOTA V	KINGS	
1959-35	Los Angeles	21 W		imore-Won 5.		
45	Los Angeles	26 W		Minnesota		w
1960-31	Los Angeles	17 W		Minnesota		
3	Los Angeles	10 L	1042-34	Minnesota	7	14/
1961-27	Los Angeles	24 W		Minnesota		
	Los Angeles			Minnesota		
1962-30	Los Angeles	27 W				
	Los Angeles		41	Minnesota	10	W
	Los Angeles					
	Los Angeles		208		129	
	Angeles			ST. LOUIS CAR		
509		576		timore—Won 1,		
507		07	1961-16	St. Louis	0	W
		2	69			
		603				

# The Colts' All-Time Roster (1947-1963)

## Coaches

Ball, Herman—Davis-Elkins 1956–62 Bridgers, John—Auburn 1957–58 Campofreda, Nick—W. Md. *1947 Conkright, Bill—Oklahoma 1949 Crowe, Clem—Notre Dame 1950 Cumiskey, Frank—Ohio State 1954–56 DeFilippo, Lou—Fordham 1948 Douglas, Otis—Wm. & Mary 1953 Driskill, Walter—Colorado 1949 Edmonds, Don—Indiana 1947 Ewbank, W. C.—Miami (Ohio) 1954–62 Hewlett, Andy—Davidson 1947 Hughes, Tom—Purdue 1955 Hunt, Joel—Texas A&M 1947 Isbell, Cecil—Purdue 1947–49 Lauterbur, Frank—Mt. Union 1955–56 Marchetti, Gino—U.S.F. 1963 McCafferty, Don—Ohio State 1959–63	Michalske, Mike—Penn State
	Control of the Contro

Playe	rs
Agase, Alex (G) Illinois1953	Case, Ernie (B) U.C.L.A
Akins, Frank (B) Wash. State	Castiglia, Jim (B) Georgetown1947
Ameche, Alan (B) Wisconsin 1955-60	Cheotham, Ernie (T) Loyola (L.A.)1954
Artoe, Lee (T) Santa Clara & Calif. 1948	Chorovich, Dick (T) Miami (Ohio) 1955-56
Averno, Sisto (G) Muhlenberg,	Clemens, Bob (B) Pitt
1950, 53-54	Coleman, Herb (C) Notre Dame1948
Barwegen, Dick (G) Purdue,	Collins, Albin (B) L.S.U. 1950
1948-49, 53-54	Colo, Don (T) Brown 1950
Baumgartner, Bill (E) Minnesota1947	Colteryahn, Lloyd (E) Maryland 1954-56
Bechtol, Hub (E) Texas1947-49	Colvin, Jim (T) Houston 1960-63
Berezney, Pete (T) Notre Dame1948	Cooke, Ed (E) Maryland
Berry, Raymond (E) S.M.U1955-63	Cooper, Ken (C) Vanderbilt1949-50
Beson, Warren (C) Minnesota*1949	Corley, Elbert (C) Miss. State
Bielski, Dick (E) Maryland1962–63	Coutre, Larry (B) Notre Dame
Bighead, Jack (E) Pepperdine1954	Cowon, Bob (B) Indiana1949
Black, John (B) Miss. State1947	Crisler, Hal (E) San Jose State1950
Blanda, George (B) Kentucky1950	Cuozzo, Gary (QB) Virginia1963
Blandin, Ernie (T) Tulane1948-50, 53	Cure, Armand (B) Rhode Island1947
Blount, Lamar (E) Miss. State1947	Davidson, Cotton (B) Baylor 1954, 57
Boyd, Bob (B) Oklahoma1960–63	Davis, Lamar (E) Georgia1947-49
Braose, Ordell (E) S. Dakota 1957–63	Davis, Milt (B) U.C.L.A
Brethauer, Monte (E) Oregon1953, 55	DeCarlo, Art (B) Georgia1957-60
Brown, Hardy (B) Tulsa1950	DelBello, Jack (B) Miami (Fla.)1953
Brown, Ray (B) Mississippi1958-60	Dellerba, Spiro (B) Ohio State 1948–49
Bryan, Walter (B) Texas Tech1955	Diehl, John (T) Virginia1961-63
Burkett, Jack (C) Auburn 1961-63	Donovan, Art (T) Boston Coll. 1950,53-61
Buksar, George (B) Purdue-U.S.F1950	Dudish, Andy (B) Georgia1947
Burk, Adrian (B) Baylor1950	Dupre, L. G. (B) Baylor1955-59
Call, Jack (B) Colgate1957-58	Ecklund, Brad (C) Oregon1953
Campanella, Joe (T) Ohio State 1953-57	Edwards, Dan (E) Georgia1953-54
Campbell, Leon (B) Arkansas1950	Eggers, Doug (G) S. Dakota St. 1954–57

1052
Embree, Mel (E) Pepperdine
Enke, Fred (B) Arizona1953-54
Faunce, Everett (B) Minnesota1949
Fennin Wiley (G) Houston
Feamster, Tom (T) Fle. State
Filchock, Frank (B) Indiana
Finnin, Tom (T) Detroit
Fletcher, Oliver (E) U.S.C
Flowers, Bernie (E) Purdue
Flowers, Dick (B) Northwestern 1953
Fowler, Aubrey (B) Arkansas 1948
Powier, Audrey (b) Arkansus
French, Barry (G) Purdue
Galvin, John (8) Purdue1947
Gambino, Lucien (B) Maryland 1948-49
Garrett, Bill (G) Miss. State 1948-49
Garrett, Bill (G) Miss. State 1948-49 Getchell, Gorham (E) Temple 1947 Gilburg, Tom (T) Syracuse 1961-63 Gillory, Byran (B) Texas 1949 Gildory, Byran (B) Texas 1949
Gilburg, Tom (T) Syracuse 1961-63
Gillory, Byran (B) Texas
Caller Cadry (b) Colol duo Admi
Grain Ed (G) Penn 1947-48
Gregory Ken (F) Whittier 1967
Grossman, Rex (B) Indiana 1948-50
Groves, George (G) Marquette 1948
Handley, Dick (C) Fresno State
Harness, Jim (B) Miss. State1956
Harris, Wendell (B) L.S.U 1962-63
Marris, Wendell (B) 1.3.0
Harrison, Bob (B) Ohio U1961
Hawkins, Alex (B) So. Carolina 1959-63
Hekkers, George (T) Wisconsin 1947
Hermann, John (B) U.C.L.A1956
Higgins, Luke (G) Notre Dame1947
Hill, Jerry (B) Wyoming 1961,63
Hillenbrand, Bill (B) Indiana1947-48
Horn, Dick (B) Stanford 1958
Hugasian, Harry (B) Stanford
Huzvar, John (B) Pitt
Jackson Ken (G) Texas 1953-57
Jagade, Harry (B) Indiana 1949 James, Tommy (B) Ohio State 1956
James Tommy (B) Ohio State
Jenkins, Jon (T) Dartmouth
Jensen, Bob (E) Iowa State
Jones, Ralph (E) Alabama 1947
Joyce, Don (E) Tulane
Joyce, Don (E) Iuidhe
Kalmanir, Tom (B) Nevada 1953
Kasap, Mike (T) Illinois & Purdue 1947
Keane, Tom (B) West Virginia 1953-54
Kelly, Bob (B) Notre Dame
Kerkorian, Gary (B) Stanford 1934-56,58 King, Ed (G) Boston College 1950 Kingery, Wayne (B) L.S.U
King, Ed (G) Boston College 1950
Kingery, Wayne (B) L.S.U
Kirchiro, Bill (G) Maryland1702
Kirrell Vita (R) Holy Cross
Klug, Al (T) Marquette*1947-48
Klug, Al (T) Marquette*1947-48 Kodba, Joe (C) Purdue1947

Koman, Bill (G) N. Carolina1956
Konetsky, Floyd (E) Florida1947
Kover Ed (B) Cincinnati 1960
Krouse, Ray (T) Maryland1958-59 Landrigan, Jim (T) Holy Cross-
Landrigan lim (T) Holy Cross-
Dartmouth1947
Langas, Bob (E) Wayne1954
Langas, Bob (E) Wayne
Lange, Bill (G) Dayton1953
Leberman, Bob (B) Syracuse
Leicht, Jake (B) Oregon
Leonard, Bill (E) Notre Dame
Lesane, Jimmy (8) Virginia
Lewis Harold (B) Houston 1959
Lewis, Joe (T) Compton
Linne, Aubrey (E) T. C. U
Lie Augie (C) Georgetown 1947
Lipscomb, Gene (7) Miller H. S.*1956-60 Little, Jack (7) Texas A&M1953-54
Lipscomo, Gene IVI Miller II. S. 1750 Sc
Little, Jack (I) lexas Adm
Livingstone, Bob (B) Notre Dame 1950
Lockett, J. W. (B) Okla. Central 1963
Logan, Jerry (B) W. Texas State 1963
Lyles, Lenny (B) Louisvile 1958, 61-63
Mackey, Dee (E) E, Texas State 1961-62
Mackey, John (E) Syracuse1963
Madar, Elmer (E) Michigan1947
Maggioli, Achille (B) Notre Dame 1950
Maples, Butch (C) Baylor1963
Marchetti, Gino (E) U.S.F
Marino, Vic (G) Ohio State
Marino, Vic (G) Onio State
Martin, Jim (K) Notre Dame
Matte, Tom (B) Ohio State1961-63
Matuszak, Marv (G) Tulsa1959-61
Maves, Earl (B) Wisconsin1948
Mayne, Lew (B) Texas1948
Mazzanti, Gino (B) Arkansas1950
McCormick, Len (C) Baylor1948
McHan, Lamar (QB) Arkansas1961-63
McMillan, Chuck (B) John Carroll1954
McPhail, Buck (B) Oklahoma1953
Mellus, John (T) Villanova1947-49
Mertes, Bus (B) lowg1947-48
Meyer, Gil (E) Wake Forest
Miller, Fred (T) L.S.U. 1963 Mioduszewski, Ed (B) Wm.&Mary1953
Mioduszewski, Ed (B) Wm.&Mary1953
Mobley, Rudy (B) Hardin-Simmons 1947
Moore, Henry (B) Arkansas1957
Moore, Lenny (B) Penn State1956-63
Murray, Earl (G) Purdue1950
Mutryn, Chet (B) Xavier1950
Mutscheller, Jim (E) Notre Dame 1954-61
Myers, Bob (T) Ohio State1955
Myhra, Steve (G) N. Dakota1957-61
Nelson, Andy (B) Memphis State 1957-63
Nelson, Bob (C) Baylor1950
Troisen, and to, any total and the second

Nemeth, Steve (B) Notre Dame 1947
Nolander, Don (C) Minnesota1947
North, John (E) Vanderbilt
Nowaskey, Bob (E) G. Wash1948-50
Nutter, Buzz (C) V.P.I. 1954-60
Nyers, Dick (B) Indiana Central 1956-57
Oristaglio, Bob (E) Penn1950
O'Rourke, Chas. (B) Boston Coll. 1948-49
Orr, Jimmy (E) Georgia1961-63
Owens, Jim (E) Oklahoma
Owens, R. C. (E) Coll. of Idaho 1957
Page, Paul (B) S.M.U1949
Parker, Jim (T-G) Ohio State1957-63
Patera, Jack (G) Oregon1955-57
Pellington, Bill (G) Rutgers1953-63
Pepper, Gene (G) Missouri1954
Perina, Bob (B) Princeton1950
Perpich, George (T) Georgetown1947
Perry, Joe (B) Compton1961-62
Peterson, Gerald (T) Texas1956
Pfohl, Bob (B) Purdue1948-49
Phillips, Mike (C) W. Maryland1947
Plunkett, Sherm (T) Md. State1958-60
Poole, Barney (E) Army-Miss
Poole, Oliver (E) Mississippi1948
Preas, George (T) V.P.I1955-63
Prewitt, Felto (C) Tulsa1949
Pricer, Billy (B) Oklahoma1957-60
Pyle, Palmer (G) Michigan State 1960-63
Radosevich, George (C) Pitt1954-56
Raiff, Jim (G) Dayton1954
Rechichar, Bert (B) Tennessee1953-59
Renfro, Dean (B) N. Texas State1955
Rich, Herb (B) Venderbilt1950
Richardson, Jerry (E) Wofford1959-60
Richardson, Willie (E) Jackson
State
Robinson, Chas. (G) Morgan State 1954
Ruthstrom, Ralph (B) S.M.U1949
Salata, Paul (E) U.S.C1950
Sample, John (B) Md. State1958-60
Sandusky, Alex (G) Clarion 1954-63
Sanford, Leo (C) Louisiana Tech1958
Saul, Bill (C) Penn State1962-63
Schweder, John (G) Penn1950
Schwenk, Bud (B) Washington U1947
Sharkey, Ed (G) Duke-Nevada1953
Shaw, George (B) Oregon1955-58
Sherer, Dave (E) S.M.U1959
Shields, Burrell (B) John Carroll1955
Shields, Lebron (G) Tennessee1960
Shinnick, Don (G) U.C.L.A1957-63
Shula, Don (B) John Carroll1953-56
Sidorik, Alex (T) Miss. State1948-49

Ct 1 - Ct (Cl Due Luthern 1047
Sigurdson, Sig (E) Pac. Lutheran1947
Simmons, Jack (G) Detroit1948
Simpson, Jack (B) Florida1958-60
Sinkwich, Frank (B) Georgia1947
Smith, Billy Ray (T) Arkansas1961-62
Smith, Joe (E) Texas Tech
Smith, Zeke (E) Auburn1960
3mim, Zeke (E) Auburn
Smolinski, Mark (B) Wyoming1961-62
Sommer, Mike (B) Geo. Wash1959-61
Spaniel, Frank (B) Notre Dame1950
Spavital, Jim (B) Oklahoma A&M1950
Spinney, Art (G) Boston Coll. 1950, 53-60
Spruill, Jim (T) Rice1948-49
Stewart, Ralph (C) Missouri-
Notre Dame1948
Stone, Avutus (B) Syracuse
Stone, Billy (B) Bradley1949-50
Sullivan, Dan (G) Boston Coll1962-63
Sylvester, John (B) Temple1948
Szymanski, Dick (C) Notre Dame,
1955, 57-63
Taliaferro, George (B) Indiana 1953-54
Taseff, Carl (B) John Carroll1953-61
Terrell, Ray (B) Mississippi1947
Thomas, Jesse (B) Michigan St 1955-57
Thompson, Don (E) Richmond1962-63
Thurston, Fred (G) Valparaiso1958
Tillman, Alonzo (C) Oklahoma1949
Tittle, Y. A. (B) L.S.U1948-50
T 11 T 12 (1) LC11 1052-54
Toth, Zollie (B) L.S.U1953-54
Trebotich, Ivan (B) St. Mary's1947
Turner, Bake (B) Texas Tech1962
Unitas, John (B) Louisville1956-63
Vacanti, Sam (B) Nebraska1948-49
Vardian, John (B) Ft. Pierce1947-48
Vessels, Billy (B) Oklahoma1956
Vogel, Bob (T) Ohio State1963
Wedemeyer, Herman (B) St. Mary's 1949
Welch, Jim (8) S.M.U1960-63
White, Bob (B) Stanford1955
Williams, Joel (C) Texas
Williams, Windell (E) Rice1948-49
Wilson, Butch (E) Alabama
Wingate, Elmer (E) Maryland1953
Winkle-, Jim (T) Texas A&M1953
Womble, Royce (B) N. Texas St. 1954-57
Wright, John (B) Maryland1947
Yohn, Dave (C) Gettysburg1962
Yokas, Frank (G) Great Lakes NTS. 1947
Young, Claude (B) Illinois1953-55
Young, Dick (B) Chattanooga1955-56
Zalejski, Ernie (B) Notre Dame
Zorich, George (G) Northwestern1947

<sup>\*</sup>Deceased

# Colts' N.F.L. Pre-Season Record

Eleven Years—Won—34; Lost—30; Tied—3 1950: Won—0, Lost—7

Pittsburgh Steelers, 30; Colts, 27	Baltimore
Cleveland Browns, 34; Colts, 7	
Chicago Bears, 21; Colts, 17	Baltimore
San Francisco 49ers, 27; Colts, 14	Baltimore
Los Angeles Rams, 70; Colts, 21	San Antonio
New York Yanks, 42; Colts, 17	Shreveport, La.
Green Bay Packers, 16; Colts, 14	Milwaukee
1953: Won-3, Lost-3	
Philadelphia Eagles, 10; Colts, 7	Norfolk, Va.
Colts, 10; Chicago Cardinals, 7	
Colts, 13; Pittsburgh Steelers, 6	
Cleveland Browns, 23; Colts, 21	
New York Giants, 10; Colts, 6	
Colts, 9; Washington Redskins, 3	Baltimore
1954: Won-4, Lost-1	
Colts, 10; Philadelphia Eagles, 0	
Colts, 27; Pittsburgh Steelers, 21	
Pittsburgh Steelers, 21; Colts, 16	
Colts, 20; Chicago Cardinals, 2	
Colts, 49; Washington Redskins, 14	Baltimore
1955: Won—3, Lost—2, Tied—1	Hambay Pa
Philadelphia Eagles, 21; Colts, 6. Colts, 61; Fort Belvoir, 0	Westminster Add
Colfs, 28; Washington Redskins, 28	
New York Giants, 17; Colts, 14	
Colts, 24; Chicago Cardinals, 14	
Colts, 44; Pittsburgh Steelers, 17	
1956: Won—3, Lost—2	boirdio
Colts, 24; Philadelphia Eagles, 13	Hershey Pa
New York Giants, 28; Colts, 10	Boston
Colts, 37; Pittsburgh Steelers, 16	
Philadelphia Eagles, 19; Colts, 14	
Colts, 21; Washington Redskins, 13	
1957: Won-2, Lost-2, Tied-1	
Colts, 17; Philadelphia Eagles, 10	Hershey, Pa.
Colts, 24; Chicago Bears, 24	Cincinnati
Washington Redskins, 24; Colts, 14	Baltimore
Colts, 27; Chicago Cardinals, 9	Louisville
Chicago Cardinals, 27; Colts, 21	St. Louis
1958: Won-2, Lost-3, Tied-1	
Philadelphia Eagles, 30; Colts, 28	
Colts, 31; Chicago Cardinals, 31	
Washington Redskins, 27; Colts, 7	
Pittsburgh Steelers, 13; Colts, 10	
Colts, 27; New York Giants, 21	
Colts, 42; New York Giants, 21	Louisville
1959: Won-4, Lost-2	
Colts, 29; College All-Stars, 0	
Colts, 28; New York Giants, 3	
Colts, 23; Washington Redskins, 10	

Colts, 30; Pittsburgh Steelers, 21	Miami
Philadelphia Eagles, 35; Colts, 13	Philadelphia
Chicago Cardinals, 31; Colts, 17	Louisville
1960: Won-3, Lost-3	
Colts, 32; College All-Stars, 7	Chicago
Colts, 14; Dallas Cowboys, 10	Dallas
St. Louis Cardinals, 31; Colts, 21	Charleston, S. C.
Pittsburgh Steelers, 34; Colts, 28	Miami
Colts, 30; Washington Redskins, 7	Battimore
Philadelphia Eagles, 35; Colts, 21	Hershey, Pa.
1961: Won-3, Lost-2	
Pittsburgh Steelers, 24; Colts, 20	Roanoke, Va.
Colts, 13; Minnesota Vikings, 3	Baltimore
Colts, 41: Washington Redskins, 7	Norfolk, Va.
Dallas Cowboys, 35; Colts, 24	Norman, Okla.
Colts, 49; New York Giants, 20	New Haven, Conn.
1962: Won-3, Lost-2	
Colts, 56; Philadelphia Eagles, 28	Hershey, Pa.
Colts, 34; Washington Redskins, 14	
Colts, 24; Dallas Cowboys, 10	Roanoke, Va.
Minnesota Vikings, 24; Colts, 13	Minneapolis-St. Paul
Pittsburgh Steelers, 20; Colts, 9	Pittsburgh, Pa.
1963: Won-4, Lost-1	
Colts, 26; Philadelphia Eagles, 21	Hershey, Pa.
Colts, 21; Cleveland Browns, 7	
Colts, 17; Pittsburgh Steelers, 14	
Colts, 27; Washington Redskins, 21	
Chicago Bears, 14; Colts, 7	

### Colts' 1964 Draft List

1—Marv Woodson, HB, Indiana; 2—Tony Lorick, HB, Arizona State; 3—Traded to Green Bay; 4—Ted Davis, LB, Georgia Tech; 5—Ed Lothamer, T, Michigan State; 6—Jim Mazurek, T, Syracuse; 7—Ken Sugarman, T, Whitworth; 8—John Williamson, LB, Louisiana Tech; 9—Vince Turner, HB, Missouri; 10—Traded to Detroit; 11—John Paglio, T, Syracuse; 12—Ken Graham, HB, Washington State; 13—Charlie Parker, T, Southern Mississippi; 14—John Case, E, Clemson; \*15—Larry Kramer, T, Nebraska; 16—Roger Lopes, FB, Michigan State; 17—Don Green, HB, Susquehanna; 18—Alvin Haymond, HB, Southern U.; 19—Owen Dejanovich, T, Arizona State (Flagstaff); \*20—John Butler, FB, San Diego State.

### Colts' First Draft Choices

1950—Adrian Burk, QB, Baylor
1953—Billy Vessels, HB, Oklahoma
1954—Cotton Davidson, QB, Baylor
1955—George Shaw, QB, Oregon (bonus) Alan Ameche, FB, Wisconsin
1956—Lenny Moore, HB, Penn State
1957—Jim Parker, Y, Ohlo State 1958—Lenny Lyles, HB, Louisville 1959—Jackie Burkett, C-LB, Auburn 1960—Ron Mix, T, U.S.C. 1961—Tom Matte, HB, Ohio State 1962—Wendell Harris, HB, L.S.U. 1963—Bob Vogel, T, Ohio State 1964—Mary Woodson, HB, Indiana

<sup>\*</sup>Future choice

### 1963 - ALL LEAGUE TEAM - 1963

#### OFFENSE

Ends: Del Shofner, Giants (AP, NEA, UPI); Mike Ditka, Bears (AP, NEA, UPI).

Tackles: Forrest Gregg, Packers (AP, NEA, UPI); Roosevelt Brown,

Giants (NEA, UPI); Dick Schafrath, Browns (AP).

Guards: Jerry Kramer, Packers (AP, NEA, UPI); Jim Parker, Colts (AP, NEA); Ken Gray, Cards (UPI).

Center: Jim Ringo, Packers (AP, NEA, UPI).

Quarterback: Y. A. Tittle, Giants (AP, NEA, UPI).

Halfbacks: Bobby Joe Conrad, Cards (AP, UPI); Bobby Mitchell, Redskins (NEA); Tommy Mason, Vikings (AP, NEA, UPI).

Fullback: Jim Brown, Browns (AP, NEA, UPI).

#### DEFENSE

Ends: Doug Atkins, Bears (AP, NEA, UPI); Jim Katcavage, Giants (AP, UPI); Gino Marchetti, Colts (NEA).

Tackles: Henry Jordan, Packers (AP, NEA, UPI); Roger Brown, Lions

(AP, NEA, UPI).

Linebackers: Bill George, Bears (AP, UPI); Joe Schmidt, Lions (NEA); Joe Fortunato, Bears (AP, NEA, UPI); Jack Pardee, Rams (AP); Myron Pottios, Steelers (NEA); Bill Forester, Packers (UPI).

Halfbacks: Dick Lynch, Giants (AP, NEA, UPI); Herb Adderley, Packers (AP); Abe Woodson, 49ers (NEA); Dick Lane, Lions (UPI).

Safetymen: Roosevelt Taylor, Bears (AP, NEA); Richie Petitbon, Bears (AP, UPI); Willie Wood, Packers (NEA); Larry Wilson, Cards (UPI).

### All-League Colts

1953: Tom Keane, Halfback 1954: Art Donovan, Tackle

1955: Art Donovan, Tackle; Alan Ameche, Fullback; Bert Rechichar, Halfback

1956: Art Donovan, Tackle; Gino Marchetti, End

1957: Art Donovan, Tackle; Gino Marchetti, End; John Unitas, Quarter-

back; Milt Davis, Halfback

1958: Raymond Berry, End; Jim Parker, Tackle; John Unitas, Quarter-back; Lenny Moore, Halfback; Gino Marchetti, End; Gene Lipscomb, Tackle

1959: Raymond Berry, End; Jim Parker, Tackle; John Unitas, Quarterback; Lenny Moore, Halfback; Gino Marchetti, End; Gene Lipscomb, Tackle; Art Spinney, Guard; Andy Nelson, Halfback

1960: Raymond Berry, End; Jim Parker, Tackle; Lenny Moore, Halfback; Gino Marchetti, End; Gene Lipscomb, Tackle

1961: Jim Parker, Tackle; Lenny Moore, Halfback; Gino Marchetti, End

1962: Jim Parker, Tackle-Guard; Gino Marchetti, End

1963: Jim Parker, Guard; Gino Marchetti, End

### Colts In The Pro Bowl Game

(Chosen in season preceding game)

No Colts Selected

Art Donovan, Tom Keane, George Taliaferro, Dick Barwegen 1954

> Art Donovan, Buddy Young, Gino Marchetti 1955

Art Donovan, Gino Marchetti, Alan Ameche, Bert Rechichar, Dick Szymanski 1956

Art Donovan, Gino Marchetti, Alan Ameche, Bert Rechichar, Lenny Moore
1957

Art Donovan, Gino Marchetti, Alan Ameche, Bert Rechichar, Jim Mutscheller, John Unitas 1958

Don Joyce, Jim Parker, Raymond Berry, John Unitas, Alan Ameche, Lenny Moore, Gene Lipscomb 1959

Gino Marchetti, Jim Parker, Raymond Berry, John Unitas, Lenny Moore, Gene Lipscomb Art Spinney 1960

Gino Marchetti, Jim Parker, John Unitas, Lenny Moore, Art Spinney, Andy Nelson 1961 Gino Marchetti, Jim Parker, John Unitas, Lenny Moore, Raymond Berry

1962 Gino Marchetti, Jim Parker, John Unitas, Lenny Moore, Dick Szymanski

. 1963 Gino Marchetti, Jim Parker, John Unitas, Raymond Berry, John Mackey

One married, and takes, some amous, to move according to

# National Football League Standings

SINCE BALTIMORE ENTERED LEAGUE IN 1950

1950

National Conference				American Conference				
,	W	1	T	Pct.	W	L	T	Pct.
Los Angeles	9	3	0	.750	Cleveland10	2	0	.833
Chicago Bears	9	3	0	.750	New York Giants10	2	0	.833
New York Yanks	7	5	0	.583	Philadelphia 6	6	0	.500
Detroit	6	6	0	.500	Pittsburgh 6	6	0	.500
Green Bay	3	9	0	.250	Chicago Cardinals 5	7	0	.417
San Francisco	3	9	0	.250	Washington 3	9	0	.250
Baltimore	1	11	0	.083				

American Conference Playoff—Cleveland 8, New York Giants 3.

National Conference Playoff—Los Angeles 24, Chicago Bears 14.

WORLD CHAMPIONSHIP PLAYOFF—Cleveland 30, Los Angeles 28, at Cleveland.

onference	American Con	ference	
W L T Pct.	W	L T	Pct.
8 4 0 .667	Cleveland11	1 0	.917
7 4 1 .636	New York Giants 9	2 1	.818
7 4 1 .636	Washington 5	7 0	.417
7 5 0 .583	Pittsburgh 4	7 1	.364
3 9 0 .250	Philadelphia 4	8 0	.333
1 9 2 .100	Chicago Cardinals 3	9 0	.250
8 4 0 .667 7 4 1 .636 7 4 1 .636 7 5 0 .583 3 9 0 .250	Cleveland	1 0 2 1 7 0 7 1 8 0	.91 .81 .41 .36

WORLD CHAMPIONSHIP PLAYOFF—Los Angeles 24, Cleveland 17, at Los Angeles.

#### 1952

National Conference					American Conference			
	W	L	T	Pct.	W	L	T	Pct.
Detroit	. 9	3	0	750	Cleveland 8	4	0	.667
Los Angeles	. 9	3	0	.750	Philadelphia 7	5	0	.583
San Francisco	. 7	5	0	.583	New York Giants 7	5	0	.583
Green Bay	. 6	6	0	.500	Pittsburgh 5	7	0	.417
Chicago Bears	. 5	7	0	.417	Chicago Cardinals 4	8	0	.333
Dallas	. 1	11	0	.083	Washington 4	8	0	.333

National Conference Playoff—Detroit 31, Los Angeles 21.
WORLD CHAMPIONSHIP PLAYOFF—Detroit 17, Cleveland 7, at Cleveland

#### 1953

Western Conference				Eastern Conference			
٧	V L	T	Pct.	W	L	T	Pct.
Detroit1	0 2	0	.833	Cleveland11	1	0	.917
San Francisco	9 3	0	.750	Philadelphia 7	4	1	.636
Los Angeles:	B 3	1	727	Washington 6	5	1	.545
Chicago Bears	3 8	1	.263	Pittsburgh 6	6	O	.500
Baltimore	3 9	0	.250	New York Giants 3	9	0	.205
Green Bay	2 9	1	.182	Chicago Cardinals 1	10	1	.091

WORLD CHAMPIONSHIP PLAYOFF-Detroit 17, Cleveland 16, at Detroit.

#### 1954

Western Conference					Eastern Conference				
	W	L	T	Pct.	W	L	T	Pct.	
Detroit	9	2	1	.818	Cleveland 9	3	0	.750	
Chicago Bears	8	4	0	.667	Philadelphia 7	4	1	.636	
San Francisco	7	4	1	.636	New York Giants 7	5	0	.583	
Los Angeles	6	5	1	.545	Pittsburgh 5	7	0	.417	
Green Bay	4	8	0	.333	Washington 3	9	0	.250	
Baltimore	3	9	0	.250	Chicago Cardinals 2	10	0	.167	

WORLD CHAMPIONSHIP PLAYOFF—Cleveland 56, Detroit 10, at Cleveland.

			10	55			
Western Conf			19	Eastern Confe	rone		
W W	L	T	Pct.	w w	L	T	Pct.
Los Angeles 8	3	1	.727	Cleveland 9	2	Í	.818
Chicago Bears 8	4	o	.667	Washington 8	4	0	.667
Green Bay 6	6	0	.500	New York Giants 6	5	1	.545
Baltimore 5	6	1	.455	Philadelphia 4	7	1	.364
San Francisco 4	8	0	.333	Chicago Cardinals 4	7	1	.364
Detroit	9	0	.250	Pittsburgh 4	8	0	.333
		_		and 38, Los Angeles 14, at L	_		
				056		a	
Western Conf	eren	ce		Eastern Confe	renc	e	
W	L	T	Pct.	W	L	T	Pct.
Chicago Bears 9	2	1	.818	New York Giants 8	3	1	.727
Detroit9	3	0	.750	Chicago Cardinals 7	5	0	.583
San Francisco 5	6	1	.455	Washington 6	6	0	500
Baltimore 5	7	0	.417	Cleveland 5	7	0	.417
Green Bay 4	8	0	.333	Pittsburgh 5	7	0	.417
Los Angeles 4	8	0	.333	Philadelphia	8	1	.273
WORLD CHAMPIONSHI	PPLA	YOF	F—New Y	ork Giants 47, Chicago Bears	7, at	New	York.
			19	957			
Western Cont	eren	ce		Eastern Confe	erenc	e	
W	L	Т	Pct.	W	L	T	Pcl.
Detroit 8	4	0	.667	Cleveland9	2	1	.818
San Francisco 8	4	0	.667	New York Giants 7	5	0	.583
Baltimore 7	5	0	.583	Pittsburgh 6	6	0	.500
Los Angeles 6	6	0	.500	Washington 5	6	1	.455
Chicago Bears 5	7	0	.417	Philadelphia 4	8	0	.333
Green Bay 3	9	0	.250	Chicago Cardinals 3	9	0	.250
Western Conference Pla WORLD CHAMPIONSH				an Francisco 27. it 59, Cleveland 14, at Detroi	it.		
TORES CHAMITOTO		A101		958			
Western Con	feren	ce		Eastern Confe	erenc	e	
W	L	T	Pct.	W	E	T	Pct.
Baltimore 9	3	0	.750	New York Giants 9	3	0	750
Chicago Bears 8	4	0	.667	Cleveland 9	3	0	750
Los Angeles 8	4	0	.667	Pittsburgh 7	4	1	.636
San Francisco 6	6	0	.500	Washington 4	7	1	.364
Detroit 4	7	1	.364	Chicago Cardinals 2	9	1	.182
Green Bay 1	10	1	.091	Philadelphia 2	9	1	.182
Eastern Conference Pla WORLD CHAMPIONSH				nnts 10, Cleveland 0. more 23, New York Giants 1	7, a	Nev	v York

WORLD CHAMPIONSHIP PLAYOFF—Baltimore 23, New York Giants 17, at New York (sudden death period required).

1959

Western C	onf	erenc	e		Eastern Conference				
	W	L	T	Pct.	W	L	T	Pct.	
Baltimore	9	3	0	.750	New York Giants10	2	0	.833	
Chicago Bears	8	4	0	.667	Cleveland7	5	0	.583	
Green Bay	7	5	0	.583	Philadelphia 7	5	0	.583	
San Francisco	7	5	0	.583	Pittsburgh 6		1	.545	
Detroit	3	8	1	.273	Washington3		0	.250	
Los Angeles	2	10	0	.167	Chicago Cardinals 2		0	.167	

WORLD CHAMPIONSHIP PLAYOFF—Baltimore 31, New York Giants 16, at Baltimore

Western	Conf	erene	e		Eastern	e			
	W	L	T	Pct.		W	L	T	Pct.
Green Bay	8	4	0	.667	Philadelphia	10	2	0	.833
Detroit			0	.583	Cleveland	8	3	1	.727
San Francisco	. 7	5	0	.583	New York Giants	6	4	2	.600
Baltimore	6	6	0	.500	St. Louis Cardinals.	6	5	1	.545
Chicago Bears	5	6	1	.455	Pittsburgh	5	6	1	.455
Los Angeles		7	1	.364	Washington	1	9	2	.100
Dollas		11	1	000					

Playoff Bowl—Detroit 17, Cleveland 16, at Miami.

WORLD CHAMPIONSHIP PLAYOFF—Philadelphia 17, Green Bay 13, at Philadelphia.

#### 1961

Western Conference					Eastern Conference					
	W	L	T	Pct.	W	L	T	Pct.		
Green Bay	.11	3	0	.786	New York10	3	1	.769		
Detroit		5	1	.615	Philadelphia10	4	0	.714		
Baltimore	. 8	6	0	.571	Cleveland 8	5	1	.615		
Chicago	8	6	0	.571	St. Louis 7	7	0	.500		
San Francisco	. 7	6	1	.538	Pittsburgh 6	8	0	.429		
Los Angeles	. 4	10	0	2.86	Dallas 4	9	1	.308		
Minnesota			0	.214	Washington 1	12	1	.077		

Playoff Bowl—Detroit 38, Philadelphia 10, at Miami.
WORLD CHAMPIONSHIP PLAYOFF—Green Bay 37, New York 0, at Green Bay.

#### 1962

Western	Conf	erene	ce		e				
	W	L	T	Pct.		W	L	T	Pct.
Green Bay	13	1	0	.929	New York	12	2	0	.857
Detroit				.786	Pittsburgh	9	5	0	.643
Chicago	9	5	0	.643	Cleveland	7	6	1	.538
Baltimore	7	7	0	.500	Washington	5	7	2	.417
San Francisco	6	8	0	.429	Dallas	5	8	1	.385
Minnesota	2	11	1	.154	St. Louis	4	9	1	.308
Los Angeles	1	12	1	.077	Philadelphia	3	10	1	.231

Playoff Bowl—Detroit 17, Pittsburgh 10, at Miami. WORLD CHAMPIONSHIP PLAYOFF—Green Bay 16, New York 7, at New York.

#### 1963

Western Confe	erenc	e		Eastern Conference				
W	L	T	Pct.	W	L	T	Pct.	
Chicago11	1	2	.917	New York11	3	0	.786	
Green Bay11	2	1	.846	Cleveland10	4	0	.714	
Baltimore 8	6	0	.571	St. Louis 9	5	0	.643	
Detroit 5	8	1	.385	Pittsburgh 7	4	3	.636	
Minnesota 5	8	1	.385	Dallas 4	10	0	.286	
Los Angeles 5	9	0	.357	Washington 3	11	0	.214	
San Francisco 2	12	0	.143	Philadelphia2	10	2	.167	

Playoff Bowl—Green Bay 40, Cleveland 23, at Miami.
WORLD CHAMPIONSHIP PLAYOFF—Chicago 14, New York 10, at Chicago.

## Colts' All-American Conference Results

Date	Site		1	Results	
9/7/4	7 Baltimore	COLTS	16,	Dodgers	7
9/14/4		49ers	14,	Colts	7
9/21/4		Browns]	28,	Colts	0
9/28/4		Yanks	21,	Colts	7
10/5/4		COLTS	28,	49ers	28 (T)
10/12/4		Bills	20,	Colts	15
10/19/4		Dons	28,	Colts	10
10/26/4	7 Los Angeles	Dons	56,	Colts	0
11/2/4		Yanks	35,	Colts	21
11/7/4		Rockets	27,	Colts	21
11/16/4		Dodgers	21,	Colts	14
11/23/4		Bills	33,	Colts	14
11/30/4		COLTS	14,	Rockets	7
12/7/4	7 Baltimore	Browns	42,	Colts	0
1947:	Won-2; Lost-11; Tied-1	Colts-167	: Oppo	nents—377	
	Finished 4th in Eastern Division	Total Atten		357,641	
	Coach: Cecil Isbell			ndance—51	183
Date	Site		Re	sults	
9/5/4	18 Baltimore	COLTS	45.	Yanks	28
9/10/4		Rockets	21,	Colts	14
9/16/4	18 New York	COLTS	27,	Yanks	14
9/26/4		COLTS	35.	Dodgers	20
10/5/4		Browns	14,	Colts	10
10/10/4		49ers	56.	Colts	14
10/15/4		COLTS	29.	Dons	14
10/24/4	48 San Francisco	49ers	21,	Colts	10
10/31/4	48 Buffalo	Bills	35,	Colts	17
11/7/		Browns	28.	Colts	7
11/14/	48 Baltimore	COLTS	38,	Rockets	24
11/21/		Dons	17,	Colts	14
11/28/		COLTS	38,	Dodgers	20
12/5/	48 Baltimore	COLTS	35,	Bills	15
12/12/	48 Baltimore	*Bills	28,	Colts	17
	*Playoff for Easte	ern Division T	itle		
1948:	Won-7; Lost-8	Colts-350		nents—259	
	Finished 2nd in Eastern Division	Total Atten			
	Coach: Cecil Isbell			-Dick Barwe	egen
Date	Site		Re	sults	
8/29/	49 San Francisco	49ers	31.	Colts	17
9/2/		Dons	49.	Colts	17
9/11/		Browns	21,	Colts	0
9/16/		Rockets	35,	Colts	7
9/25/		Browns	28.	Colts	20
10/2/		COLTS	35.	Bills	28
10/16/	9 Baltimore	Bklyn-N.Y.	24,	Colts	21
10/23/4		Rockets	17,	Colts	7
10/30/	19 New York	Bklyn-N.Y.	21,	Colts	14
11/6/		49ers	28,	Colts	10

# Baltimore Press, Radio, TV

THE BALTIMORE	MORNING S	UN		
BOB MAISEL			Sı	orts Editor
CAMERON SNYDER				
ED ATWATER				
LOU HATTER			Feat	ure Writer
THE BALTIMORE				
PAUL MENTON				
WALTER TAYLOR				
BILL TANTON				Columnist
THE BALTIMORE				
JOHN STEADMAN				
N. P. CLARK				
ART JANNEY				Columnist
THE BALTIMORE				
SAM LACY			Sp	orts Editor
WIRE SE	RVICES			
GEORGE BOWEN, GORDON BEARD			Associa	ated Press
JOHN KADY		Unite	d Press Int	ernational
JIM McGOWIAN			West	ern Union
	TELEVISION			
RON MENCHINE, BILL SHRIVER				WRAI
ROGER GRISWOLD				
ED FENTON, FRED NEIL				
BUDDY YOUNG				
HARRY SHRIVER				
JIM WEST				
FRANK LUBER				
MEL BERNSTEIN, BILL GARDNER, SHELDON	SCHEMER			WJZ-TV
JOE CROGHAN, KEN RABAT	OCHEMER			WBAL-TV
JACK DAWSON, DON BRUCHEY				WMAR-TV
CHUCK THOMPSON, FRANK MESSER	*******		National B	rewing Co.
BOB WATCHER			Annan	olic Capital
C. V. BURNS				
SUTER KEGG			Cumbe	rland News
BUCKY SUMMERS			Fre	derick Poet
JOE SNYDER.			Hanaret	own Herald
DICK KELLY			Hage	retown Mail
ED NICHOLS			Sali	bury Times
JIMMY FREEMAN			Cambri	dae Banner
DANTOBLER (Johnne-(301) 758	-1400) 6	wego C	Zongos Ky	und Obse
			rille, mo	10
11 /20 /49 Baltimore		21,		14
11 /27 /49 Baltimore	. Bills Colts—172;	38,		14
1949: Won—1; Lost—11 Finished 7th	Total Attend			
Coaches: Cecil Isbell, Walter Driskill	All-League			egen
Couches: Cecii isbeii, Walter Driskill	All-League	oura-	DICK DUIW	ogon

### A LINE ON THE COLTS' 1964 RIVALS

MINNESOTA VIKINGS

Sept. 13 at Minnesota—1:35 p.m. Nov. 15 at Baltimore—2:05 p.m.

Leading Passer: Fran Tarkenton (Georgia), completed 170

Leading Passer: Fran Tarkenton (Georgia), completed 170 of 297 (57.2%) for 2,311 yards and 15 touchdowns.

Leading Receiver: Paul Flatley (Northwestern), 51 for 867

yards and four touchdowns.

Leading Runner: Tommy Mason (Tulane), 166 carries for 763 yards (4.6 ave.) and seven touchdowns.

Leading Scorer: Fred Cox (Pitt), 39 conversions and 12 field goals for 75 points.

Van Brocklin Leading Punter: Cox, 70 for 38.7 ave.

Other Standout Veterans: Linemen—Mick Tingelhoff (Nebraska), Rip Hawkins (North Carolina), Grady Alderman (Detroit), Jim Marshall (Ohio State), Jim Prestel (Idaho). Backs—Bill Brown (Illinois), Ed Sharockman (Pitt), Lee Calland (Louisville).

Newcomers of Note: Carl Eller (Minnesota tackle), Hal Bedsole (U.S.C. end), George Rose (Auburn halfback), John Kirby (Nebraska linebacker). Veterans: Palmer Pyle (Michigan State—Colts guard), Ted Dean (Wichita—Eagles fullback).

GREEN BAY PACKERS

Sept. 20 at Green Bay—1:05 p.m. Oct. 18 at Baltimore—2:05 p.m. Leading Passer: Bart Starr (Alabama), completed 132 of

244 (54.1%) for 1,855 yards and 15 touchdowns.

Leading Receiver: Boyd Dowler (Colorado), 53 for 901

yards and six touchdowns.

Leading Runner: Jim Taylor (L.S.U.), 248 carries for 1,018 yards (4.1 ave.) and nine touchdowns.

Leading Scorer: Jerry Kramer (Idaho), 43 conversions and 16 field goals for 91 points.

Leading Punter: Jerry Norton (S.M.U.), 51 for 44.7 ave.

Other Standout Veterans: Linemen—Forrest Gregg (S.M.U.), Ray Nitschke (Illinois), Willie Davis (Grambling), Fred Thurston (Yalparaiso), Ron Kramer (Michigan), Backs—Herb Adderley (Michigan State), Paul Hornung (Notre Dame), Willie Wood (U.S.C.).

Newcomers of Note: Lloyd Voss (Nebraska tackle), Tommy Crutcher (T.C.U. half-back), Dennis Claridge (Nebraska quarterback), Duke Carlisle (Texas quarterback). Veteran: Lee Roy Caffey (Texas A&M—Eagles linebacker).

CHICAGO BEARS

Sept. 27 at Baltimore—2:05 p.m. Nov. 8 at Chicago—1:05 p.m.

Leading Passer: Bill Wade (Vanderbill), completed 192

Leading Passer: Bill Wade (Vanderbill), completed 192 of 356 (53.9%) for 2,301 yards and 15 touchdowns.

Leading Receiver: Mike Ditka (Pitt), 59 for 794 yards and eight touchdowns.

Leading Runners: Joe Marconi (West Virginia), 118 carries for 446 yards (3.8 ave.) and two touchdowns.

Ronnie Bull (Baylor), 117 carries for 404 yards (3.5 ave.) and one touchdown.

Halas Leading Scorer: Ditka, eight touchdowns for 48 points.

Leading Punter: Bobby Joe Green (Florida), 64 for 46.5 ave.

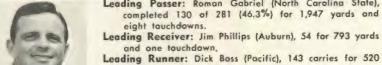
Lombardi

Other Standout Veterans: Linemen—Doug Atkins (Tennessee), Joe Fortunato (Mississippi State), Larry Morris (Georgia Tech), Mike Pyle (Yale), Ed O'Bradovich (Illinois). Backs—Roosevelt Taylor (Grambling), Johnny Morris (Santa Barbara), Richie Petitbon (Tulane).

Newcomers of Note: Dick Evey (Tennessee tackle), Billy Martin (Georgia Tech end), Chuck Morris (Mississippi halfback), Larry Rakestraw (Georgia guarterback). Veteran: Rich Kreitling (Illinois-Browns end).

#### LOS ANGELES RAMS

Oct. 4 at Baltimore-2:05 p.m. Nov. 22 at Los Angeles-1:05 p.m. Leading Passer: Roman Gabriel (North Carolina State),



and one touchdown.

Leading Runner: Dick Bass (Pacific), 143 carries for 520

yards (3.6 ave.) and five touchdowns. Leading Scarer: Danny Villanueva (New Mexico State), 25 conversions and nine field goals for 52 points.

Leading Punter: Villanueva, 81 for 45.4 ave.

Other Standout Veterans: Linemen-David Jones (Mississippi Vocational), Joe Carollo (Notre Dame), Roosevelt Grier (Penn State), Jack Pardee (Texas A&M), Frank Varrichione (Notre Dame), Backs—Ed Meadar (Arkansas Tech), Jon Arnett (U.S.C.), Lindon Crow (U.S.C.).

Newcomers of Note: Bill Munson (Utah State quarterback), Jerry Richardson (West Texas State halfback), John Mims (Rice tackle), John Griffin (Memphis State halfback). Veterans: Ben Scotti (Maryland-Eagles def, halfback), Ken Iman (Southeast Missouri-Packers center),

#### ST. LOUIS CARDINALS

Oct. 12 at St. Louis-8:05 p.m.



Sygre

Leading Passer: Charley Johnson (New Mexico State), completed 222 of 423 (52.5%) for 3,280 yards and 28 touchdowns.

Leading Receiver: Bobby Joe Conrad (Texas A&M), 73 for 967 yards and ten touchdowns.

Leading Runners: Joe Childress (Auburn), 174 carries for 701 yards (4.0 ave.) and two touchdowns, Bill Triplett (Miami, Ohio), 134 carries for 652 yards (4.9 ave.) and five touchdowns,

Leading Scorers: Jim Bakken (Wisconsin), 44 conversions and 11 field goals for 77 points. Sonny Randle (Virginia), 12 touchdowns for 72 points.

Leading Punter: Jerry Stovall (L.S.U.), 65 for 40.7 ave.

Other Standout Veterans: Linemen-Bob DeMarco (Dayton), Dale Meinert (Oklahoma State), Luke Owens (Kent State), Ken Gray (Howard Payne), Don Brumm (Purdue). Backs-Larry Wilson (Utah), John David Crow (Texas A&M), Jimmy Hill (Sam Huston).

Newcomers of Note: Ken Kortas (Louisville tackle), Herschel Turner (Kentucky quard), Mike Fracchia (Alabama fullback), Dave Meggyesy (Syracuse linebacker), Dick Bowman (Syracuse end).

#### DETROIT LIONS

Dec. 6 at Baltimore-2:05 p.m. Oct. 25 at Detroit-1:35 p.m. Leading Passer: Earl Morrall (Michigan State), completed 174 of 328 (53.0%) for 2,621 yards and 24 touchdowns.

Leading Receiver: Terry Barr (Michigan), 66 for 1,086 yards and 13 touchdowns. Leading Runner: Dan Lewis (Wisconsin), 133 carries for 528 yards (4.0 ave.) and two touchdowns.



Wilson

(Pitt), Wayne Walker (Idaho), Alex Karras (Iowa). Backs-Dick Lane (Scottsbluff J.C.), Nick Pietrosante (Notre Dame), Dick LeBeau (Ohio State). Newcomers of Note: Pat Batten (Hardin-Simmons halt-

Leading Scorer: Barr, 13 touchdowns for 78 points. Leading Punter: Yale Lary (Texas A&M), 35 for 48.9 ave. Other Standout Veterans: Linemen-John Gordy (Tennessee), Gail Cogdill (Washington State), Joe Schmidt

back), Wally Hilgenberg (lowa guard), Bobby Thompson (Arizona halfback), Douglas Bickle (Hillsdale end). Veteran: J. D. Smith (Rice-Eagles tackle).

#### SAN FRANCISCO 49ers

Nov. 1 at Baltimore—2:05 p.m. Nov. 29 at San Francisco—1:05 p.m.



Christiansen

Leading Passers: Lamar McHan (Arkansas), completed 83 of 196 (42.3%) for 1,243 yards and eight touchdowns. John Brodie (Stanford), completed 30 of 61 (49.2%) for 367 yards and three touchdowns,

Leading Receiver: Bernie Casey (Bowling Green), 47 for 762 yards and seven touchdowns.

Leading Runner: J. D. Smith (North Carolina A&T), 162 carries for 560 yards (3.5 ave.) and five touchdowns. Leading Scorer: Tommy Davis (L.S.U.), 24 conversions and

ten field goals for 54 points, Leading Punter: Davis, 73 for 45.4 ave.

Other Standout Veterans: Linemen-Matt Hazeltine (California), Ed Pine (Utah), Charlie Krueger (Texas A&M), Mike Magac (Missouri), Dan Colchico (San Jose State). Backs-Abe Woodson (Illinois), Kermit Alexander (U.C.L.A.), Jim Johnson (U.C.L.A.).

Newcomers of Note: Dave Parks (Texas Tech end), George Mira (Miami quarterback), Dave Wilcox (Oregon end), Verne Burke (Oregon State end), Howard Mudd (Hillsdale guard).

#### WASHINGTON REDSKINS

Dec. 13 at Baltimore-2:05 p.m.

McPeak

Leading Passer: Sonny Jurgensen (Duke-with Eagles in 1963), completed 99 of 184 (53.8%) for 1,413 yards and 11 touchdowns.

Leading Receiver: Bobby Mitchell (Illinois), 69 for 1,436 yards and seven touchdowns.

Leading Runner: Billy Barnes (Wake Forest), 93 carries for 374 yards (4.0 ave.) and five touchdowns.

Leading Scorer: Bob Khayat (Mississippi), 33 conversions and 12 field goals for 69 points.

Leading Punter: Pat Richter (Wisconsin), 53 for 41.7 ave.

Other Standout Veterans: Linemen-Fron O'Brien (Michigan State), John Nisby (Pacific), Ron Snidow (Oregon), John Paluck (Pitt), Vince Promuto (Holy Cross). Backs-Lonnie Sanders (Michigan State), Johnny Sample (Maryland State), Don Bosseler (Miami).

Newcomers of Note: Charley Taylor (Arizona State halfback), Paul Krause (lowa halfback), Dick Shiner (Maryland quarterback), Russ Brown (Florida end). Veterans: J. W. Lockett (Oklahoma Central State-Colts fullback), Jimmy Carr (Morris Harvey-Eagles linebacker), Sam Huff (West Virginia-Giants linebacker), Fred Williams (Arkansas-Bears tackle).

# N.F.L. Leaders Since 1960 and All-Time Champs

BALL CARRYING	Yds.	Alls.	Ave.	TDs.
1958-Jim Brown, Browns	1,527	257	5.9	17
1960-Jim Brown, Browns	1,257	215	5.8	9
1961-Jim Brown, Browns	1,408	*305	4.6	10
1962—Jim Taylor, Packers		272	5.4	*19
1963—Jim Brown, Browns		291	6.4	12
DECEMBER 10				
RECEIVING	Caught	Yards	Ave. Gain	TDs.
1950-Tom Fears, Roms	184	1,116	13.3	7
1951-Elroy Hirsch, Rams	66	*1,495	22.7	*17
1960-Raymond Berry, Colts	74	1,298	17.5	10
1961-Jim Phillips, Roms	78	1,092	14.0	5
1962-Bobby Mitchell, Redskins	72	1,384	19.2	11
1963-Bobby Conred, Cards		967	13.2	10
PASSING			is. TDs.	lukon
	Passes Co	200		Intep.
1960-Mill Plum, Browns				5
1961-Milt Plum, Browns		-	416 18	10
1961-Sonny Jurgensen, Eagles			723 32	24
1962-Bart Storr, Puckers			438 12	9
1963—Y. A. Tittle, Giants	367 2	21 3,	145 *36	14
SCORING	/ TDs	Ex. Pts.	FG.	Total
1960-Paul Hornung, Packers	15	41	15	*176
1961-Paul Hornung, Packers	10	41	15	146
1962-Jim Toylor, Packers		0	0	114
1963-Don Chandler, Giants		52	18	106
PUNTERS	01	Kicks	Ave.	Language
1940—Sam Baugh, Redskins		35	*51.4	longest 85
1960—Jerry Norton, Cardinals		39	45.6	62
1961—Yale Lary, Lions		52	48.4	71
1962—Tommy Dovis, 49ers		48	45.58	82
1963—Yale Lary, Lions		35	48.9	73
FIELD GOALS				
1960-Tommy Davis, 49ers	19 19	62-Lou Mi	chaels, Steeler	s26
1961-Steve Myhra, Colts	21 19	63-Jim Mo	rtin, Colts	24
INTERCEPTIONS	6	No.	Yards	Longest
	8	*14	298	80
1952—Dick Lone, Rams	Comment of the contraction of th		96	28
1960_ Dave Baker, 49ers	***************************************	10	96	26
Jerry Norton, Cordinals		10		36
1961-Dick Lynch, Giants			60	
1962—Willie Wood, Packers		9	132	37
1963- Dick Lynch, Giants		9	251	82
Roosevelt Taylor, Bears		9	172	46
KICKOFF RETURNS	1	lo.	Yards	Ave.
1960-Tom Moore, Packers		12	397	33.1
1961—Dick Bass, Rams		23	698	30.3
1962—Abe Woodson, 49ers		37	*1,157	31.3
1963—Abe Woodson, 49ers	***************************************	29	935	32.2
Tros-Abe Woodson, 47ers		**	733	J.L.L
* N.F.L. Record				
Terre, Record	85	-		
	00	The Co.		

# 1963 - N.F.L. Summary - 1963

	BALTIMORE			CHICAGO			CLEVELAND			DALLAS	
28 1	New York	.37	10	Green Bay	. 3	37	CLEVELAND Washington Dollas Los Angeles Pittsburgh Naw York Philadelphia	14	7	St. Louis	34
20	New York San Francisco	14	28	Minnesota	. 7	41	Dollas	24	24	Cleveland	41
20	Green Bay	31	37	Detroit	21	20	Los Angeles	6	17	Washington	21
3 4	Chicago	10	10	Baltimore	. 3	35	Pittsburgh	23	21	Philadelphia	24
20	San Francisco	3	52	Los Angeles	14	35	Naw York	24	17	Detroit	14
25	Detroit	21				37	Philadelphia	7	21	New York	37
20	Green Bay	34	16	Philadelphia	7	6	New York	33	21	Pittsburgh	27
7	Green Bay Chicaga	. 17	17	Philadelphia Baltimore	7						
24	Detroil	21	A	Los Angeles	0	7	Pittsburgh	9	24	San Francisco	31
27	Minnesolo	24		Green Bay	7	14	St. Louis	20	27	Philadelphia	20
3.6	Los Angeles	17	171	Hillyhusah	17	27	Dallas	17	17	Cleveland	27
26	Washington	20	17	Misserate	17	24	St Louis	10	27	New York	.34
30	wasnington	10	27	Son Especiena	7	10	St. Louis	78	10	Pittsburgh	24
41	Minnesota	14	21	Data it	14	27	Washington	20	28	St Louis	7.4
19	Los Angeles	10	24	Derron	17	41	Trosningion			91, 20010	
316		285	301		144	343		262	305		378
310		103	301		144	240		202	004		
	DETROIT			GREEN BAY			LOS ANGELES			MINNESOTA	
27	Los Angeles	7	3	Chicago	10	2	Detroit		24	San Francisco	20
10	Grane Ben	21	31	Detroit	10	14	Washington	37	7	Chicago	28
21	Chicago	37	21	Baltimore	70	4	Clausland	20	45	San Francisco	1.4
24	Green Bay Chicago San Francisco	37	43	Lot Angeles	10	10	Green Bay Chicago Minnesota San Francisco	47	14	St. Louis	.56
2.0	Dallas .	17	77	Minamole	28	14	Chicono	52	28	Green Bay	37
14	Dallas .	26	3/	Minnesora .	7	27	Minnesoto	2.4	7.6	Los Angeles	27
	Baltimore	23	30	Bals's	20	20	San Ferraires	21	10	Detroit	28
28	Minnesoto	10	34	ballimore	14	10	adn Francisco	21	21	Los Angeles	13
43	San Francisco		33	rinsourga	1.4	13	Minnesola		7	Green Bay	
21	Ballimore	24	28	Minnesota	- 4	70	Chicogo	21	24	Boitimore	
21	Los Angeles	28	/	Chicago	20	28	Defroit		24	Detroit	
31	Minnesota .	. 34	28	San Francisco	10	17	Ballimore	10	17	Chicago	17
13	Green Bay	13	13	Defroit	13	21	San Francisco	17	16	Cnicago	41
38	Cleveland	10	31	Los Angeles	14	14	Green Bay	31	0.0	Baltimore	
14	Chicago	24	21	San Francisco	- 17	16	Minnesota Chicago Detroit Baltimore San Francisco Green Bay Baltimore	19	34	rhiladelphia	13
_			_		_	_		_	-		200
326		265	369		206	210		350	309		390
	MEW YORK			BALLADELBALA			PITTSRUPCH			ST. LOUIS	
07	NEW YORK	0.0	21	PHILADELPHIA	21	21	PITT\$BURGH	71	3.4	ST. LOUIS	7
37	Boltimore	28		Pittsburgh	21		Philadelphia			Dallas	7
37	Boltimore	31		Pittsburgh	21		Philadelphia			Philadelphia	7
37 0 37	Boltimore	28 31		Pittsburgh	21		Philadelphia			Philadelphia Pittsburgh	24 23
37 0 37 24	Boltimore	31 31 14		Pittsburgh	21		Philadelphia			Philadelphia Pittsburgh	24 23
37 0 37 24 24	Boltimore	28 31 14 14		Pittsburgh	21		Philadelphia			Philadelphia Pittsburgh Minnesota	24 23 14 23
37 0 37 24 24 37	Boltimore	.28 31 .14 .14 35		Pittsburgh	21		Philadelphia			Philadelphia Pittsburgh Minnesota	24 23 14 23
0 37 24 24 37 33	Baltimore Pittsburgh Philadelphia Washington Cleveland Dallas Cleveland	31 14 35 35 36	24 14 24 37 7	Pittsburgh SI. Louis New York Dallas Washington Cleveland Chicago	21 28 37 21 24 37	23 23 23 23 36 27	Philadelphia New York SI. Louis Cleveland SI. Louis Washington Dallas	0 10 35 24 27 27	28 10 56 24 7 21	Pittsburgh Minnesota Pittsburgh Green Bay Washington	24 23 14 23 30
0 37 24 24 37 33	Baltimore Pittsburgh Philadelphia Washington Cleveland Dallas Cleveland	31 14 35 35 36	24 14 24 37 7	Pittsburgh SI. Louis New York Dallas Washington Cleveland Chicago	21 28 37 21 24 37	23 23 23 23 36 27	Philadelphia New York SI. Louis Cleveland SI. Louis Washington Dallas	0 10 35 24 27 27	28 10 56 24 7 21	Pittsburgh Minnesota Pittsburgh Green Bay Washington	24 23 14 23 30
0 37 24 24 37 33	Baltimore Pittsburgh Philadelphia Washington Cleveland Dallas Cleveland	31 14 35 35 36	24 14 24 37 7	Pittsburgh SI. Louis New York Dallas Washington Cleveland Chicago	21 28 37 21 24 37	23 23 23 23 36 27	Philadelphia New York SI. Louis Cleveland SI. Louis Washington Dallas	0 10 35 24 27 27	28 10 56 24 7 21	Pittsburgh Minnesota Pittsburgh Green Bay Washington	24 23 14 23 30
0 37 24 24 37 33	Baltimore Pittsburgh Philadelphia Washington Cleveland Dallas Cleveland	31 14 35 35 36	24 14 24 37 7	Pittsburgh SI. Louis New York Dallas Washington Cleveland Chicago	21 28 37 21 24 37	23 23 23 23 36 27	Philadelphia New York SI. Louis Cleveland SI. Louis Washington Dallas	0 10 35 24 27 27	28 10 56 24 7 21	Pittsburgh Minnesota Pittsburgh Green Bay Washington	24 23 14 23 30
0 37 24 24 37 33	Baltimore Pittsburgh Philadelphia Washington Cleveland Dallas Cleveland	31 14 35 35 36	24 14 24 37 7	Pittsburgh SI. Louis New York Dallas Washington Cleveland Chicago	21 28 37 21 24 37	23 23 23 23 36 27	Philadelphia New York SI. Louis Cleveland SI. Louis Washington Dallas	0 10 35 24 27 27	28 10 56 24 7 21	Pittsburgh Minnesota Pittsburgh Green Bay Washington	24 23 14 23 30
0 37 24 24 37 33	Baltimore Pittsburgh Philadelphia Washington Cleveland Dallas Cleveland	31 14 35 35 36	24 14 24 37 7	Pittsburgh SI. Louis New York Dallas Washington Cleveland Chicago	21 28 37 21 24 37	23 23 23 23 36 27	Philadelphia New York SI. Louis Cleveland SI. Louis Washington Dallas	0 10 35 24 27 27	28 10 56 24 7 21	Pittsburgh Minnesota Pittsburgh Green Bay Washington	24 23 14 23 30
0 37 24 24 37 33	Baltimore Pittsburgh Philadelphia Washington Cleveland Dallas Cleveland	31 14 35 35 36	24 14 24 37 7	Pittsburgh SI. Louis New York Dallas Washington Cleveland Chicago	21 28 37 21 24 37	23 23 23 23 36 27	Philadelphia New York SI. Louis Cleveland SI. Louis Washington Dallas	0 10 35 24 27 27	28 10 56 24 7 21	Pittsburgh Minnesota Pittsburgh Green Bay Washington	24 23 14 23 30
0 37 24 24 37 33	Baltimore Pittsburgh Philadelphia Washington Cleveland Dallas Cleveland	31 14 35 35 36	24 14 24 37 7	Pittsburgh SI. Louis New York Dallas Washington Cleveland Chicago	21 28 37 21 24 37	23 23 23 23 36 27	Philadelphia New York SI. Louis Cleveland SI. Louis Washington Dallas	0 10 35 24 27 27	28 10 56 24 7 21	Pittsburgh Minnesota Pittsburgh Green Bay Washington	24 23 14 23 30
0 37 24 24 37 33 38 42 48 17 34 44 33	Bollimare Pittsburgh Philadelphia Washinglon Cleveland Dallas Clevelond St. Louis Philadelphia San Francisco St. Louis Dallas Washington Pittsburgh	31 14 14 35 21 6 21 14 .14 .24 .27 14	24 14 24 37 7 7 7 17 14 20 10 20 14 13	Pittsburgh SI. Louis New York Dallas Washington Cleveland Chicago	21 28 37 21 24 37 16 23 42 27 13 20 38 34	31 23 23 38 27 14 9 34 17 20 24	Philadelphia New York SJ. Lovis Cleveland SJ. Lovis Washington Dallas Green Bay Cleveland Washington Chicago Philadelphia Dallas New York	0 10 35 24 27 21 33 7 28 17 20	28 10 56 24 7 21 21 24 20 24 16 38 24	Dallas Philadelphia Pittsburgh Minnesota Pittsburgh Green Boy Washington New York Washington Cleveland New York Philadelphia Dallas	7 24 23 30 30 7 38 20 14 14 24 14 28
0 37 24 24 37 33	Bollimare Pittsburgh Philadelphia Washinglon Cleveland Dallas Clevelond St. Louis Philadelphia San Francisco St. Louis Dallas Washington Pittsburgh	31 14 14 35 21 6 21 14 .14 .24 .27 14	24 14 24 37 7	Pittsburgh SI. Louis New York Dallas Washington Cleveland Chicago	21 28 37 21 24 37	23 23 23 23 36 27	Philadelphia New York SJ. Lovis Cleveland SJ. Lovis Washington Dallas Green Bay Cleveland Washington Chicago Philadelphia Dallas New York	0 10 35 24 27 21 33 7 28 17 20	28 10 56 24 7 21	Dallas Philadelphia Pittsburgh Minnesota Pittsburgh Green Boy Washington New York Washington Cleveland New York Philadelphia Dallas	24 23 14 23 30
0 37 24 24 37 33 38 42 48 17 34 44 33	Bollimare Pittsburgh Philadelphia Washinglon Cleveland Dallas Clevelond St. Louis Philadelphia San Francisco St. Louis Dallas Washington Pittsburgh	.31 14 14 .35 21 6 21 14 .14 .24 .27 .14 .17	24 14 24 37 7 7 7 17 14 20 10 20 14 13	Pittsburgh SI, Louis New Tark Dallas Washington Cleveland Chicago Cleveland New York Dallas Washington Pittsburgh SI, Louis Minnesota	21 28 37 21 24 37 16 20 42 27 13 20 38 34	31 23 23 38 27 14 9 34 17 20 24	Philadelphia New York SJ. Lovis Cleveland SJ. Lovis Washington Dallas Green Bay Cleveland Washington Chicago Philadelphia Dallas New York	0 10 35 24 27 21 33 7 28 17 20	28 10 56 24 7 21 21 24 20 24 16 38 24	Dallas Philadelphia Pittsburgh Minnesota Pittsburgh Green Boy Washington New York Washington Cleveland New York Philadelphia Dallas	7 24 23 30 30 7 38 20 14 14 24 14 28
0 37 24 24 37 33 38 42 48 17 34 44 33	Bollimore Pittsburgh Philodelphia Washington Cleveland Dallas Cleveland St. Louis Philodelphia San Francisco St. Louis Dallas Washington Pittsburgh  SAN FRANCISCO	.31 14 14 .35 21 6 21 14 .14 .24 .27 .14 .17 .280	24 14 24 37 7 7 17 14 20 10 20 14 13	Pittsburgh St. Louis New Yark Dollas Washington Cleveland Chicago Cleveland New Yark Dollas Washington Pittsburgh St. Louis Minnesota  WASHINGTON	21 28 37 21 24 23 16 23 42 27 13 38 38 34	31 23 23 38 27 14 9 34 17 20 24	Philadelphia New York SJ. Lovis Cleveland SJ. Lovis Washington Dallas Green Bay Cleveland Washington Chicago Philadelphia Dallas New York	0 10 35 24 27 21 33 7 28 17 20	28 10 56 24 7 21 21 24 20 24 16 38 24	Dallas Philadelphia Pittsburgh Minnesota Pittsburgh Green Boy Washington New York Washington Cleveland New York Philadelphia Dallas	7 24 23 30 30 7 38 20 14 14 24 14 28
0 37 24 24 37 33 38 42 48 17 34 44 33	Baltimare Pittsburgh Philadelphia Washington Cleveland Dallas Cleveland St. Louis Philadelphia San Francisco St. Louis Dallas Washington Pittsburgh  SAN FRANCISCO Minnesota	.31 14 14 .35 21 6 21 14 14 .24 .27 .14 .17 ———————————————————————————————————	24 14 24 37 7 7 17 14 20 10 20 14 13	Pittsburgh St. Louis New York Dallas Washington Cleveland Chicago Cleveland New York Dallas Washington Pittsburgh St. Louis Minnesota  WASHINGTON Cleveland	21 28 37 21 24 37 16 23 42 27 13 20 28 34 381	31 23 23 38 27 14 9 34 17 20 24	Philadelphia New York SJ. Lovis Cleveland SJ. Lovis Washington Dallas Green Bay Cleveland Washington Chicago Philadelphia Dallas New York	0 10 35 24 27 21 33 7 28 17 20	28 10 56 24 7 21 21 24 20 24 16 38 24	Dallas Philadelphia Pittsburgh Minnesota Pittsburgh Green Boy Washington New York Washington Cleveland New York Philadelphia Dallas	7 24 23 30 30 7 38 20 14 14 24 14 28
0 37 24 24 37 33 38 42 48 17 34 44 33 448 20	Ballimare Pittsburgh Philadelphia Washington Cleveland Dallas Cleveland St. Louis Philadelphia San Francisco St. Louis Dallas Washington Pittsburgh  SAN FRANCISCO Minnesota Minnesota Ballimare	.31 14 14 .35 21 6 21 14 14 .24 .27 .14 .17 ———————————————————————————————————	24 14 24 37 7 7 17 14 20 10 20 14 13 242	Pittsburgh SI. Louis New Tark Dollas Washington Cleveland Chicago Cleveland New York Dollas Washington Pittsburgh SI. Jouis Minnesota  WASHINGTON Cleveland Los Angeles Los Angeles	21 28 37 24 37 16 23 42 27 13 20 38 34 381	31 23 23 38 27 14 9 34 17 20 24	Philadelphia New York SJ, Louis J, Louis Cleveland St, Louis Washington Dallas Green Bay Cleveland Washington Chicago Philadelphia Dallas New York	0 10 35 24 27 21 33 7 28 17 20 19 33 295	28 10 566 244 7 21 21 24 20 24 10 388 24	Dallas Patisburgh Pitisburgh Minnesota Pitisburgh Green Bay Washington New Yark Washington Cleveland New York Cleveland Philadelphia Dallas	7 24 23 30 30 7 38 20 14 14 24 14 28
0 37 24 24 37 33 38 42 48 17 34 44 33 448	Ballimare Pittsburgh Philadelphia Washington Cleveland Dallas Cleveland San Francisco St. Louis Philadelphia San Francisco St. Louis Dallas Washington Pittsburgh  SAN FRANCISCO Minnesota Baltimare Minnesota	.31 14 14 .35 21 6 21 14 14 .24 .27 .14 .17 .280	24 14 24 37 7 7 7 7 7 7 7 7 14 20 20 14 13 242	Pittsburgh St. Louis New Yark Dollas Washington Cleveland Chicago Cleveland New York Dollas Washington Pittsburgh St. Louis Minnesota  WASHINGTON Cleveland Los Angeles Dollos	21 28 37 21 24 37 16 23 42 27 13 38 38 38 31	31 23 23 38 27 14 9 34 17 20 24	Philadelphia New York SJ. Louis Cleveland St. Louis Washington Dallas Green Bay Cleveland Washington Chicago Philadelphia Dallas New York WORLG	0 10 35 24 27 21 33 7 28 17 20 19 33 295	28 10 56 24 7 21 21 24 20 24 10 38 24 34	Dallas Pitisburgh Pitisburgh Minnesota Pitisburgh Green Bay Washington New Yark Washington Cleveland New York Cleveland New York Cleveland Dallas	7 24 23 30 30 7 38 20 14 14 24 14 28
0 37 24 24 37 33 38 42 48 17 34 44 33 448 20	Baltimore Pittsburgh Philadelphia Washington Cleveland Dallas Cleveland St. Louis Philadelphia San Francisco St. Louis Dallas Washington Pittsburgh  SAN FRANCISCO Minnesota Baltimore Minnesota	.31 14 14 .35 21 6 21 14 .24 .27 .14 .17 .280 .20 .45	24 14 24 37 7 17 17 14 20 10 20 14 13 242	Pittsburgh St. Louis New York Dollos Washington Cleveland Chicago Cleveland New York Dollos Woshington Pittsburgh St. Louis Minnesota  WASHINGTON Cleveland Los Angeles Dollos	21 28 37 24 37 16 23 42 27 13 20 38 34 381	31 23 23 36 27 14 9 34 17 20 24 17	Philadelphia New York SJ. Louis Cleveland St. Louis Washington Dallas Green Bay Cleveland Washington Chicago Philadelphia Dallas New York WORLG	0 10 35 24 27 21 33 7 28 17 20 19 33 295	28 10 56 24 7 21 21 24 20 24 10 38 24 34	Dallas Pitisburgh Pitisburgh Minnesota Pitisburgh Green Bay Washington New Yark Washington Cleveland New York Cleveland New York Cleveland Dallas	7 24 23 30 30 7 38 20 14 14 24 14 28
0 37 24 24 37 33 38 42 48 17 34 44 33 448 20	Baltimore Pittsburgh Philadelphia Washington Cleveland Dallas Cleveland St. Louis Philadelphia San Francisco St. Louis Dallas Washington Pittsburgh  SAN FRANCISCO Minnesota Baltimore Minnesota	.31 14 14 .35 21 6 21 14 .24 .27 .14 .17 .280 .20 .45	24 14 24 37 7 17 17 14 20 10 20 14 13 242	Pittsburgh St. Louis New York Dollos Washington Cleveland Chicago Cleveland New York Dollos Woshington Pittsburgh St. Louis Minnesota  WASHINGTON Cleveland Los Angeles Dollos	21 28 37 24 37 16 23 42 27 13 20 38 34 381	31 23 23 36 27 14 9 34 17 20 24 17	Philadelphia New York SJ. Louis Cleveland St. Louis Washington Dallas Green Bay Cleveland Washington Chicago Philadelphia Dallas New York  WORLE	0 10 35 24 27 21 33 7 28 17 20 19 33 295	28 10 56 24 7 21 21 24 20 24 10 38 24 34	Dallas Pittsburgh Pittsburgh Minnesota Pittsburgh Green Bay Washington New Yark Washington New Yark Dieveland New Yark Dieveland New Yark Dieveland New Yark Cieveland Dallas	7 24 23 30 30 7 38 20 14 14 24 14 28
0 37 24 24 37 33 38 42 48 17 34 44 33 448 20 14	Baltimore Pittsburgh Philadelphia Washington Cleveland Dallas Cleveland St. Louis Philadelphia San Francisco St. Louis Dallas Washington Pittsburgh  SAN FRANCISCO Minnesota Baltimore Minnesota	.31 14 14 .35 21 6 21 14 .24 .27 .14 .17 .280 .20 .45	24 14 24 37 7 17 17 14 20 10 20 14 13 242	Pittsburgh St. Louis New York Dollos Washington Cleveland Chicago Cleveland New York Dollos Woshington Pittsburgh St. Louis Minnesota  WASHINGTON Cleveland Los Angeles Dollos	21 28 37 24 37 16 23 42 27 13 20 38 34 381	31 23 23 36 27 14 9 34 17 20 24 17	Philadelphia New York SJ. Louis Cleveland St. Louis Washington Dallas Green Bay Cleveland Washington Chicago Philadelphia Dallas New York  WORLE	0 10 35 24 27 21 33 7 28 17 20 19 33 295	28 10 56 24 7 21 21 24 20 24 10 38 24 34	Dallas Pitisburgh Pitisburgh Minnesota Pitisburgh Green Bay Washington New Yark Washington Cleveland New York Cleveland New York Cleveland Dallas	7 24 23 30 30 7 38 20 14 14 24 14 28
0 37 24 24 37 33 38 42 48 17 34 44 33 448 20 14	Baltimore Pittsburgh Philadelphia Washington Cleveland Dallas Cleveland St. Louis Philadelphia San Francisco St. Louis Dallas Washington Pittsburgh  SAN FRANCISCO Minnesota Baltimore Minnesota	.31 14 14 .35 21 6 21 14 .24 .27 .14 .17 .280 .20 .45	24 14 24 37 7 17 17 14 20 10 20 14 13 242	Pittsburgh St. Louis New York Dollos Washington Cleveland Chicago Cleveland New York Dollos Woshington Pittsburgh St. Louis Minnesota  WASHINGTON Cleveland Los Angeles Dollos	21 28 37 24 37 16 23 42 27 13 20 38 34 381	31 23 23 36 27 14 9 34 17 20 24 17	Philadelphia New York SJ, Louis J, Louis Cleveland SI, Louis Washington Dallas Green Bay Cleveland Washington Chicago Philadelphia Dallas New York  WORLE Pt Chicago	0 10 10 10 10 10 10 10 10 10 10 10 10 10	28 10 56 24 7 7 21 24 20 24 10 38 24 34 AMF	Dallas Pitisburgh Pitisburgh Minnesota Pitisburgh Minnesota Pitisburgh Green Boy Washington New Yark Washington New York Cleveland Philodelphia Dallas Philodelphia Dallas Philodelphia Dallas Philodelphia Dallas	7 24 23 30 30 7 38 20 14 14 24 14 28
0 37 24 24 37 33 38 42 48 17 34 44 33 448 20 14	Baltimore Pittsburgh Philadelphia Washington Cleveland Dallas Cleveland St. Louis Philadelphia San Francisco St. Louis Dallas Washington Pittsburgh  SAN FRANCISCO Minnesota Baltimore Minnesota	.31 14 14 .35 21 6 21 14 .24 .27 .14 .17 .280 .20 .45	24 14 24 37 7 17 17 14 20 10 20 14 13 242	Pittsburgh St. Louis New York Dollos Washington Cleveland Chicago Cleveland New York Dollos Woshington Pittsburgh St. Louis Minnesota  WASHINGTON Cleveland Los Angeles Dollos	21 28 37 24 37 16 23 42 27 13 20 38 34 381	31 23 23 36 27 14 9 34 17 20 24 17	Philadelphia New York SJ, Louis J, Louis Cleveland SI, Louis Washington Dallas Green Bay Cleveland Washington Chicago Philadelphia Dallas New York  WORLE Pt Chicago	0 10 10 10 10 10 10 10 10 10 10 10 10 10	28 10 56 24 7 7 21 24 20 24 10 38 24 34 AMF	Dallas Pittsburgh Pittsburgh Minnesota Pittsburgh Green Bay Washington New Yark Washington New Yark Dieveland New Yark Dieveland New Yark Dieveland New Yark Cieveland Dallas	7 24 23 30 30 7 38 20 14 14 24 14 28
0 37 24 24 37 33 38 42 48 17 34 44 33 448 20 14	Baltimore Pittsburgh Philadelphia Washington Cleveland Dallas Cleveland St. Louis Philadelphia San Francisco St. Louis Dallas Washington Pittsburgh  SAN FRANCISCO Minnesota Baltimore Minnesota	.31 14 14 .35 21 6 21 14 .24 .27 .14 .17 .280 .20 .45	24 14 24 37 7 17 17 14 20 10 20 14 13 242	Pittsburgh St. Louis New York Dollos Washington Cleveland Chicago Cleveland New York Dollos Woshington Pittsburgh St. Louis Minnesota  WASHINGTON Cleveland Los Angeles Dollos	21 28 37 24 37 16 23 42 27 13 20 38 34 381	31 23 23 36 27 14 9 34 17 20 24 17	Philadelphia New York SJ, Louis J, Louis Cleveland St, Louis Washington Dallas Green Bay Cleveland Washington Chicago Philadelphia Dallas New York  WORLE Pt Chicaga	0 100 35 24 427 27 21 33 37 7 28 17 20 19 295 295 295 295 295 295 295 295 295 29	28 10 56 24 7 7 21 24 20 24 10 38 24 34 AMFF G G New YOF	Dallas Philadelphia Pittsburgh Minnesota Pittsburgh Minnesota Pittsburgh Green Bay Washington New Yark Washington Cleveland New York O Cleveland Philadelphia Dallas Philadelphia Dallas Physical Philadelphia Dallas FEONSHIP AME York 10 FEOWL	7 24 23 30 30 7 38 20 14 14 24 14 28
0 37 244 24 37 33 38 42 48 48 44 44 33 3 448 20 14 17 7 31 18 17 7 31 18 18 18 18 18 18 18 18 18 18 18 18 18	Baltimare Pittsburgh Philadelphia Washington Cleveland Dallas Cleveland San Francisco St. Louis Philadelphia San Francisco St. Louis Dallas Washington Pittsburgh  SAN FRANCISCO Minnesota Baltimare Minnesota Delrail Baltimare Chicaga Los Angeles Detroit Dallas	31 14 14 35 21 16 21 17 17 280 0 24 45 20 20 14 8 45 24 4 4 4 4 4 4 4 4 4 5 2 2 2 2 2 2 2	244 244 377 7 7 17 144 20 10 20 14 13 242 14 37 21 14 24 27 27 20 20 20 20 20 20 20 20 20 20 20 20 20	Pittsburgh St. Louis New York Dollos Washington Cleveland Chicago Cleveland New York Dollos Washington Pittsburgh St. Louis Minnesota  WASHINGTON Cleveland Los Angeles Dollos New York Philodelphia Pittsburgh St. Louis St. Louis St. Louis Pittsburgh St. Louis Pittsburgh St. Louis Pittsburgh St. Louis	21 28 37 21 24 4 37 16 23 42 27 13 20 38 34 17 24 37 38 1 37 24 37 38 1 35 24 34 34 34 34 34 34 34 34 34 34 34 34 34	31 23 23 23 38 27 14 9 34 17 20 24 17	Philadelphia New York SJ, Louis J, Louis Cleveland St, Louis Washington Dallas Green Bay Cleveland Washington Chicago Philadelphia Dallas New York  WORLE Pt Chicaga	0 100 35 24 427 27 21 33 37 7 28 17 20 19 295 295 295 295 295 295 295 295 295 29	28 10 56 24 7 7 21 24 20 24 10 38 24 34 AMFF G G New YOF	Dallas Pitisburgh Pitisburgh Minnesota Pitisburgh Minnesota Pitisburgh Green Boy Washington New Yark Washington New York Cleveland Philodelphia Dallas Philodelphia Dallas Philodelphia Dallas Philodelphia Dallas	7 24 23 30 30 7 38 20 14 14 24 14 28
0 37 244 24 37 33 38 42 48 48 44 44 33 3 448 20 14 17 7 31 18 17 7 31 18 18 18 18 18 18 18 18 18 18 18 18 18	Baltimare Pittsburgh Philadelphia Washington Cleveland Dallas Cleveland San Francisco St. Louis Philadelphia San Francisco St. Louis Dallas Washington Pittsburgh  SAN FRANCISCO Minnesota Baltimare Minnesota Delrail Baltimare Chicaga Los Angeles Detroit Dallas	31 14 14 35 21 16 21 17 17 280 0 24 45 20 20 14 8 45 24 4 4 4 4 4 4 4 4 4 5 2 2 2 2 2 2 2	244 244 377 7 7 17 144 20 10 20 14 13 242 14 37 21 14 24 27 27 20 20 20 20 20 20 20 20 20 20 20 20 20	Pittsburgh St. Louis New York Dollos Washington Cleveland Chicago Cleveland New York Dollos Washington Pittsburgh St. Louis Minnesota  WASHINGTON Cleveland Los Angeles Dollos New York Philodelphia Pittsburgh St. Louis St. Louis St. Louis Pittsburgh St. Louis Pittsburgh St. Louis Pittsburgh St. Louis	21 28 37 21 24 4 37 16 23 42 27 13 20 38 34 17 24 37 38 1 37 24 37 38 1 35 24 34 34 34 34 34 34 34 34 34 34 34 34 34	31 23 23 23 38 27 14 9 34 17 20 24 17	Philadelphia New York SJ, Louis J, Louis Cleveland St, Louis Washington Dallas Green Bay Cleveland Washington Chicago Philadelphia Dallas New York  WORLE Pt Chicaga	0 100 35 24 427 27 21 33 37 7 28 17 20 19 295 295 295 295 295 295 295 295 295 29	28 10 56 24 7 7 21 24 20 24 10 38 24 34 AMFF G G New YOF	Dallas Philadelphia Pittsburgh Minnesota Pittsburgh Minnesota Pittsburgh Green Bay Washington New Yark Washington Cleveland New York O Cleveland Philadelphia Dallas Philadelphia Dallas Physical Philadelphia Dallas FEONSHIP AME York 10 FEOWL	7 24 23 30 30 7 38 20 14 14 24 14 28
0 37 244 24 37 33 38 42 48 48 44 44 33 3 448 20 14 17 7 31 18 17 7 31 18 18 18 18 18 18 18 18 18 18 18 18 18	Baltimare Pittsburgh Philadelphia Washington Cleveland Dallas Cleveland San Francisco St. Louis Philadelphia San Francisco St. Louis Dallas Washington Pittsburgh  SAN FRANCISCO Minnesota Baltimare Minnesota Delrail Baltimare Chicaga Los Angeles Detroit Dallas	31 14 14 35 21 16 21 14 14 27 14 17 280 0 24 45 26 20 14 8 45 24 4 4 4 4 4 4 4 4 4 4 4 4 4 4 4 4 4	244 244 377 7 7 17 144 20 10 20 14 13 242 14 37 21 14 24 27 27 20 20 20 20 20 20 20 20 20 20 20 20 20	Pittsburgh St. Louis New York Dollos Washington Cleveland Chicago Cleveland New York Dollos Washington Pittsburgh St. Louis Minnesota  WASHINGTON Cleveland Los Angeles Dollos New York Philodelphia Pittsburgh St. Louis St. Louis St. Louis Pittsburgh St. Louis Pittsburgh St. Louis Pittsburgh St. Louis	21 28 37 21 24 4 37 16 23 42 27 13 20 38 34 17 24 37 38 1 37 24 37 38 1 35 24 34 34 34 34 34 34 34 34 34 34 34 34 34	31 23 23 23 38 27 14 9 34 17 20 24 17	Philadelphia New York SJ. Louis Cleveland St. Louis Washington Dallas Green Bay Clevelond Washington Chicago Philadelphia Dallas New York  WORLE Pt Chicago MIAMA Green Ba	0 10 35 24 4 27 7 21 33 7 7 20 19 9 295 0 CH AYOF 14, 1 PLA ay 40	28 10 566 24 7 7 21 24 20 24 20 38 24 34 AMFF GN New YOFF Cle	Dallas Philadelphia Pitsburgh Minnesota Pitsburgh Minnesota Pitsburgh Green Boy Washington New Yark Washington Cleveland New Yark Cleveland Philadelphia I Dallas Pronship AME York 10 F BOWL veland 23	7 24 23 30 30 7 38 20 14 14 24 14 28
0 37 244 24 37 33 38 42 48 48 44 44 33 3 448 20 14 17 7 31 18 17 7 31 18 18 18 18 18 18 18 18 18 18 18 18 18	Baltimare Pittsburgh Philadelphia Washington Cleveland Dallas Cleveland San Francisco St. Louis Philadelphia San Francisco St. Louis Dallas Washington Pittsburgh  SAN FRANCISCO Minnesota Baltimare Minnesota Delrail Baltimare Chicaga Los Angeles Detroit Dallas	31 14 14 35 21 16 21 14 14 27 14 17 280 0 24 45 26 20 14 8 45 24 4 4 4 4 4 4 4 4 4 4 4 4 4 4 4 4 4	244 244 377 7 7 17 144 20 10 20 14 13 242 14 37 21 14 24 27 27 20 20 20 20 20 20 20 20 20 20 20 20 20	Pittsburgh St. Louis New York Dollos Washington Cleveland Chicago Cleveland New York Dollos Washington Pittsburgh St. Louis Minnesota  WASHINGTON Cleveland Los Angeles Dollos New York Philodelphia Pittsburgh St. Louis St. Louis St. Louis Pittsburgh St. Louis Pittsburgh St. Louis Pittsburgh St. Louis	21 28 37 21 24 4 37 16 23 42 27 13 20 38 34 17 24 37 38 1 37 24 37 38 1 35 24 34 34 34 34 34 34 34 34 34 34 34 34 34	31 23 23 23 38 27 14 9 34 17 20 24 17	Philadelphia New York SI, Louis Cleveland SI, Louis Washington Dallas Green Bay Cleveland Washington Chicago Philadelphia Dallas New York  WORLD  Chicago MIAMI Green Bi	0 10 35 24 27 27 21 33 7 28 27 20 17 20 17 20 17 20 17 20 17 27 27 27 27 27 27 27 27 27 27 27 27 27	28 10 56 56 57 47 77 211 211 221 20 24 10 38 24 34 34 AMF F G New YOF , Cle BOW	Dallas Philadelphia Pittsburgh Minnesota Pittsburgh Minnesota Pittsburgh Green Boy Washington New Yark Washington New York Cleveland Philadelphia Dallas PollonsHIP AME York 10 F BOWL veland 23	7 24 23 30 30 7 38 20 14 14 24 14 28
0 37 244 24 37 33 38 422 488 487 344 44 33 3 3 20 14 7 7 31 14	Baltimare Pittsburgh Philadelphia Washington Cleveland Dallas Cleveland San Francisco St. Louis Philadelphia San Francisco St. Louis Dallas Washington Pittsburgh  SAN FRANCISCO Minnesota Baltimare Minnesota Delrail Baltimare Chicaga Los Angeles Detroit Dallas	31 14 14 35 21 16 21 14 14 27 14 17 280 0 24 45 26 20 14 8 45 24 4 4 4 4 4 4 4 4 4 4 4 4 4 4 4 4 4	244 244 377 7 7 17 144 20 10 20 14 13 242 14 37 21 14 24 27 27 20 20 20 20 20 20 20 20 20 20 20 20 20	Pittsburgh St. Louis New York Dollos Washington Cleveland Chicago Cleveland New York Dollos Washington Pittsburgh St. Louis Minnesota  WASHINGTON Cleveland Los Angeles Dollos New York Philodelphia Pittsburgh St. Louis St. Louis St. Louis Pittsburgh St. Louis Pittsburgh St. Louis Pittsburgh St. Louis	21 28 37 21 24 4 37 16 23 42 27 13 20 38 34 17 24 37 38 1 37 24 37 38 1 35 24 34 34 34 34 34 34 34 34 34 34 34 34 34	31 23 23 23 38 27 14 9 34 17 20 24 17	Philadelphia New York SI, Louis Cleveland SI, Louis Washington Dallas Green Bay Cleveland Washington Chicago Philadelphia Dallas New York  WORLD  Chicago MIAMI Green Bi	0 10 35 24 4 27 7 21 33 7 7 20 19 9 295 0 CH AYOF 14, 1 PLA ay 40	28 10 56 56 57 47 77 211 211 221 20 24 10 38 24 34 34 AMF F G New YOF , Cle BOW	Dallas Philadelphia Pittsburgh Minnesota Pittsburgh Minnesota Pittsburgh Green Boy Washington New Yark Washington New York Cleveland Philadelphia Dallas PollonsHIP AME York 10 F BOWL veland 23	7 24 23 30 30 7 38 20 14 14 24 14 28
0 37 244 24 37 33 38 422 488 487 344 44 33 3 3 20 14 7 7 31 14	Baltimore Pittsburgh Philadelphia Washington Cleveland Dallas Cleveland St. Louis Philadelphia San Francisco St. Louis Dallas Washington Pittsburgh  SAN FRANCISCO Minnesota Baltimore Minnesota	31 14 14 35 21 16 21 14 14 27 14 17 280 0 24 45 26 20 14 8 45 24 4 4 4 4 4 4 4 4 4 4 4 4 4 4 4 4 4	244 244 377 7 7 17 144 20 10 20 14 13 242 14 37 21 14 24 27 27 20 20 20 20 20 20 20 20 20 20 20 20 20	Pittsburgh St. Louis New York Dollos Washington Cleveland Chicago Cleveland New York Dollos Washington Pittsburgh St. Louis Minnesota  WASHINGTON Cleveland Los Angeles Dollos New York Philodelphia Pittsburgh St. Louis St. Louis St. Louis Pittsburgh St. Louis Pittsburgh St. Louis Pittsburgh St. Louis	21 28 37 21 24 4 37 16 23 42 27 13 20 38 34 17 24 37 38 1 37 24 37 38 1 35 24 34 34 34 34 34 34 34 34 34 34 34 34 34	31 23 23 23 38 27 14 9 34 17 20 24 17	Philadelphia New York SI, Louis Cleveland SI, Louis Washington Dallas Green Bay Cleveland Washington Chicago Philadelphia Dallas New York  WORLD  Chicago MIAMI Green Bi	0 10 35 24 27 27 21 33 7 28 27 20 17 20 17 20 17 20 17 20 17 27 27 27 27 27 27 27 27 27 27 27 27 27	28 10 56 56 57 47 77 211 211 221 20 24 10 38 24 34 34 AMF F G New YOF , Cle BOW	Dallas Philadelphia Pittsburgh Minnesota Pittsburgh Minnesota Pittsburgh Green Boy Washington New Yark Washington New York Cleveland Philadelphia Dallas PollonsHIP AME York 10 F BOWL veland 23	7 24 23 30 30 7 38 20 14 14 24 14 28

# 1964 N.F.L. Schedule 1964

(All times local P.M., Daylight or Standard)

			1:30
SATURDAY, SEPTEMBER 12		48. New York at Cleveland	
1. St. Louis at Dallas	8:00	49. Philadelphia at Pittsburgh	1100
SUNDAY, SEPTEMBER 13		SUNDAY, NOVEMBER 1	1.20
2. Baltimore at Minnesota	1:33	50. Cleveland at Pittsburgh 51. Dallas at Chicago	1.04
3. Chicago at Green Bay 4. Cleveland at Washington	1:05		
4. Cleveland at Washington	1:30	53. Los Angeles at Detroit 54. St. Louis at New York	1.35
5. Detroit at San Francisco	1:33	54 St. Levis at New York	2.05
6. Los Angeles at Pittsburgh 7. New York at Philadelphia	1:35	55, San Francisco at Baltimare	2:05
7. New York at Philadelphia	1133	56. Washington at Philadephia	1:35
SATURDAY, SEPTEMBER 19			
8. Detroit at Los Angeles	8:05	SUNDAY, NOVEMBER 8	1:05
SUNDAY, SEPTEMBER 20		57. Baltimore at Chicago 58. Dallas at New York	2.05
9. Baltimore at Green Bay	1:05	58. Daties of New York	1.05
10 Chicago of Minacesta	1:35	59. Detroit at Green Bay 60. Philadelphia at Los Angeles	1.05
11. New York at Pittsburgh	1:30	61. Pittsburgh at St. Louis	1.05
12. St. Louis of Cleveland	11:30	62. San Francisco at Minnesola	1:35
13. San Francisco at Philadelphia	1:35	63. Washington at Cleveland	1:30
14. Washington at Dallas	1:30		
FRIDAY, SEPTEMBER 25		SUNDAY, NOVEMBER 15	1.05
15. Washington at New York	8:30	64. Chicago at Los Angeles	1,30
SUNDAY, SEPTEMBER 27		65. Detroit of Cleveland	1:05
16 Chicago at Baltimore	2:05	66. Green Bay of San Francisco	
17. Cleveland at Philadelphia	1:35	67. Minnesota at Boltimore 68. New York at St. Louis	1:05
18 Dollar of Pittsburgh	1:30	69. Philadelphia at Dallas	1:30
19. Minnesota at Los Angeles	1:05	70. Washington at Pittsburgh	
20. St. Louis at San Francisco	1:35		
MONDAY, SEPTEMBER 28		SUNDAY, NOVEMBER 22	1:05
21. Green Bay at Detroit	8:00	71. Baltimore at Los Angeles	1:05
SUNDAY OCTORED A		72. Cleveland vs. Green Bay at Milwaukee	1,30
22. Chicago at San Francisco	1:35	73. Dallas at Washington	1,35
23. Dallas at Cleveland	1,30	74. Minnesota at Detroit 75. Pittsburgh at New York	
24. Los Angeles at Baltimore	2:05	76. St. Louis at Philadelphia	1:05
25. Minnesota at Green Bay	1:05	77. San Francisco at Chicago	1:05
26. New York at Detroit	1:35	77. 3dn Francisco di Cintogo	
37 Bittshoonk at Philadelphia	1.35	THURSDAY, NOVEMBER 26	12:00
28. St. Louis at Washington SATURDAY, OCTOBER 10	1:30	78. Chicago at Detroit	12.00
SATURDAY, OCTOBER 10		SUNDAY, NOVEMBER 29	
29. Pittsburgh at Cleveland	8:00	79. Baltimore at San Francisco	1:05
SUNDAY, OCTOBER 11		80. Green Bay at Dallas	1:30
30. Detroit at Minnesota	1.35	81. Los Angeles at Minnesata	1:35
21 Les Anneles et Chicago	1.05	82. New York at Washington 83. Philadelphia at Cleveland	1:30
31. Ios Angeles at Chicago 32. New York at Dallas 33. Philadelphia at Washington	1,30		1:30
32 Philadelphia at Washington	1:30	84. St. Louis at Pittsburgh	1130
34. San Francisco vs. Green Bay at Milwaukee .	1.05	SATURDAY, DECEMBER 5	
		85. Green Bay at Chicago	1:05
MONDAY, OCTOBER 12	8:05	SUNDAY, DECEMBER 6	-
35. Baltimore at St. Louis	- 6103	86. Cleveland at St. Louis	1:05
SUNDAY, OCTOBER 18	1.20	87. Dallas at Philadelphia	1:05
36. Cleveland at Dallas	1:30	88. Detroit at Baltimore	2:05
37. Detroit at Chicago	1:05	89. Los Angeles at San Francisco	1:05
38. Green Bay at Baltimore	2:05	90. Minnesota at New York	2:05
39. Philadelphia at New York	2:05	91. Pittsburgh at Washington	1:30
40. Pittsburgh at Minnesota	1:35	SATURDAY, DECEMBER 12	
41. San Francisco at Los Angeles	1:05	92. Cleveland at New York	2:05
42. Washington at St. Louis	1:05	SUNDAY, DECEMBER 13	
SUNDAY, OCTOBER 25		93. Green Bay at Los Angeles	1:05
43. Baltimore at Detroit 44. Chicago at Washington 45. Dollas at St. Louis	1:35	94 Minnesota at Chicago	1:05
44. Chicago at Washington	1:30	95. Philadelphia at St. Louis	1:05
45, Dollas at St. Louis	1:05	96. Pittsburgh at Dallas	
46. Los Angeles vs. Green Bay at Milwaukee	1:05	97. San Francisco at Detroit	1:35
47 Higgspote at Can Sensites	1.35	98. Washington at Baltimore	2:05

SUNDAY, DECEMBER 27
Werld Championship Game In Home City of Eastern Conference Champion.

SUNDAY, JANUARY 3, 1965 Playoff Bowl Gome at Miami, Fla. SUNDAY, JANUARY 10, 1965 Pro Bowl Game of Los Angeles

### Box Office Information

Stop in at the Colts ticket office, Entrance E-1, Memorial Stadium, Baltimore 18, Maryland . . . or telephone, HOpkins 7-8080.

#### TICKET OFFICE HOURS

Monday through Friday, 9:00 a.m. to 5:00 p.m. (also Saturday preceding home game). Tickets go on sale at Memorial Stadium at 12 noon on Sundays.

#### SEASON TICKETS

Prices (all taxes included): \$28.00, \$35.00, \$42.00. Student tickets \$2.00 per game, 14.00 per season.

#### SINGLE GAME TICKETS

Single game tickets will be on sale throughout the season, on a first-come-firstserved basis, and may be purchased in advance for any or all games beginning Friday, August 14th.

Prices (all taxes included): \$4.00, \$5.00, \$6.00, Student \$2.00.

#### **OUT-OF-TOWN APPLICATIONS**

Mail orders will be filled when accompanied by check or money order made out to Baltimore Football, Inc. Be sure to add 50 cents for ticket handling. Both season tickets and single game tickets may be purchased by mail.

#### DRIVING TO THE STADIUM

Memorial Stadium is easily accessible from U. S. Highways Nos. 1, 40 and 301. It is located on 33rd Street, between Ellerslie Avenue and Ednor Road. Parking space is available on lots adjoining and adjacent to the Stadium.



**Memorial Stadium by Sections** 

#### **BUS AND STREETCAR SERVICE**

The No. 22 (Cross Town), No. 3 (Northwood) and No. 36 (Ednor Gardens) bus lines pass near the Stadium. All other city buses transfer directly or indirectly to the above lines,

#### STADIUM SEATING

Memorial Stadium is a double-tier horseshoeshaped edifice seating 60,065 (after baseball season) for football. The upper deck is reached by two escalators and a series of ramps, and large, spacious promenades comfortably handle the flow of spectator traffic.



1. Offside (Violation of scrimmage or free kick formation)



Helping the Runner



3. Illegal Motion at Snap



4. Illegally Passing or Handing Ball Forward

# Call the Play Yourself CHESTER PEAKE



5. Unsportsmanlike



6 Forward Pass or Kick Catching Interference



7. Holding or Illegal Use of Hands and Arms



8. Personal Foul



9. Incomplete Forward Pass. Penalty Declined No Play or No Score





I1. Ball Dead. Neutral Zone Established



12. Delay of Game



13. Touchdown, Field Goal, or Extra Point





15. Time-Out-Referee's Time-Out (followed by hand on cap) Touchback (followed by arm swung at side)








14. No Time-Out or

16. Loss of Down



17. Safety

# Have a National Beer and Welcome to the Glub



THE NATIONAL BREWING CO., BALTIMORE, MD. . OTHER PLANTS: DETROIT, MICH.-MIAMI, FLA.